



Texas Parks and Wildlife Department Annual Financial Report

For the Fiscal Year Ended August 31, 2022



Life's better outside.

November 20, 2022

Commissioners

Arch "Beaver" Aplin, III Chairman Lake Jackson

> Dick Scott Vice-Chairman Wimberley

> James E. Abell Kilgore

> > Oliver J. Bell Cleveland

Paul L. Foster El Paso

Anna B. Galo Laredo

Jeffery D. Hildebrand Houston

Robert L. "Bobby" Patton, Jr. Fort Worth

Travis B. "Blake" Rowling Dallas

> Lee M. Bass Chairman-Emeritus Fort Worth

T. Dan Friedkin Chairman-Emeritus Houston

David Yoskowitz, Ph.D. Executive Director The Honorable Greg Abbott, Governor The Honorable Glenn Hegar, Texas Comptroller Jerry McGinty, Director, Legislative Budget Board Lisa R. Collier, CPA, CFE, CIDA, State Auditor

Dear Governor Abbott, Comptroller Hegar, Mr. McGinty and Ms. Collier:

We are pleased to submit the annual financial report of the Texas Parks and Wildlife Department for the year ended August 31, 2022, in compliance with Texas Government Code Annotated, Section 2101.011, and in accordance with the requirements established by the Texas Comptroller of Public Accounts.

Due to the statewide requirements embedded in Governmental Accounting Standards Board (GASB) Statement No. 34, Basic Financial Statements – and Management's Discussion and Analysis – for State and Local Governments, the Comptroller of Public Accounts does not require the accompanying annual financial report to comply with all the requirements in this statement. The financial report will be considered for audit by the state auditor as part of the audit of the State of Texas Annual Comprehensive Financial Report (ACFR); therefore, an opinion has not been expressed on the financial statements and related information contained in this report.

If you have any questions, please contact Ms. Sylvette L. Ford, at (512) 389-4719. Mr. Brock Talley may be contacted at (512) 389-8679 for questions related to the Schedule of Expenditures of Federal Awards.

Sincerely,

Reginold Pegues, CPA Chief Financial Officer

Regired Peques



Texas Parks and Wildlife Commission



Arch "Beaver" Aplin, III Chairman Lake Jackson



Dick Scott Vice-Chairman Wimberley



James E. Abell Kilgore



Oliver J. Bell Cleveland



Paul L. Foster El Paso



Anna B. Galo Laredo



Jeffery D. Hildebrand Houston



Robert L. "Bobby" Patton, Jr.
Fort Worth



Travis B. "Blake" Rowling
Dallas




Lee M. Bass Chairman-Emeritus Fort Worth



T. Dan Friedkin Chairman-Emeritus Houston

Table of Contents

Letter of	f Transmittal	
Govern	ment-wide Financial Statements:	Page
JOVETIII	Combined Balance Sheet/Statement of Net Position - Governmental Funds	1
İ	Combined Statement of Revenues, Expenditures and Changes in Fund Balances/Statement of Activities - Governmental Funds	
Fund Fir	nancial Statements:	
	Combining Balance Sheet - All General and Consolidated Funds	5
	Combining Statement of Revenues, Expenditures and Changes in Fund Balances - All General and Consolidated Funds	
	Combining Balance Sheet - Debt Service Funds	
	Combining Statement of Revenues, Expenditures and Changes in Fund Balances - Debt Service Funds	
	Combining Balance Sheet - Capital Projects Funds	
	Combining Statement of Revenues, Expenditures and Changes in Fund Balances - Capital Projects Funds	
E-1	Combining Balance Sheet - Permanent Funds	17
E-2	? Combining Statement of Revenues, Expenditures and Changes in Fund Balances - Permanent Funds	18
Notes to	the Financial Statements:	
1	Summary of Significant Accounting Policies	19
2	Capital Assets.	28
3	Deposits, Investments and Repurchase Agreements	30
4	Short-Term Debt - Not Applicable	31
5	Long-Term Liabilities	32
6	Bonded Indebtedness - Not Applicable	33
7	Derivative Instruments - Not Applicable	
8	Leases - Not Applicable	
9	Defined Benefit Pension Plans and Defined Contribution Plan - Not Applicable	
10	· · · · · · · · · · · · · · · · · · ·	
11	•	
12	• • • • • • • • • • • • • • • • • • • •	
13	, , , , , , , , , , , , , , , , , , , ,	
14	•	
15	•	
16	·	
17	•	
18	· ·	
	, , , , ,	
19	1 0 ,	
20		
21		
22		
23	, , , , , , , , , , , , , , , , , , , ,	
24	00 0	
25		
26		
27	3	
28		
29		
30	Non-Exchange Financial Guarantees - Not Applicable	61
31	Tax Abatements - Not Applicable	
32	Governmental Fund Balances	63
Supplen	nentary Schedules:	
	Schedule of Expenditures of Federal Awards	68
1B	Schedule of State Grant Pass-Throughs From/To State Agencies	79
Letter of	f Transmittal	
	D ((N C ' ') D (<u>Page</u>
Annual l	Report of Nonfinancial Data: Schedule of Bonded Employees	82
	Schedule of Space Occupied	
	Schedule of Professional/Consulting Fees and Legal Service Fees	
	Schedule of Aircraft Operation	
	Schedule of Itemized Purchases	103
	HUB Strategic Plan Progress Form	104
	Appropriation Item Transfer Schedule	105
	Schedule of Vehicles Purchased	
	Schedule of State-Owned or Leased Vehicles Used by State Employees.	
	Contraction of Citato Carried of Econoca Politicia Code by Citato Employees	111



Government-wide Financial Statements



Texas Parks and Wildlife Department (802) EXHIBIT I - COMBINED BALANCE SHEET/STATEMENT OF NET POSITION - Governmental Funds August 31, 2022

ASSETS	GENERAL (EXHIBIT A-1)	DEBT SERVICE (EXHIBIT C-1)	CAPITAL PROJECTS (EXHIBIT D-1)	PERMANENT (EXHIBIT E-1)	GOVERNMENT FUNDS 2022
Current Assets:					
Cash and Cash Equivalents (Note 3) Cash on Hand	\$ 140,846.43	¢	\$ -	\$ -	\$ 140,846
Cash in Bank	208,823.40	φ - -	φ - -	Φ -	208,823
Cash in State Treasury	521,951,977.86	369.19	_	419,881.83	522,372,228
Legislative Appropriations	19,295,286.79	-	-	-	19,295,286
Receivables from:					
Federal	38,029,618.52	-	-	-	38,029,618
Accounts Receivables, Net	9,728,169.26	-	-	-	9,728,169
Due From Other Funds Due From Other Agencies	13.45 5,958,993.45	-	49,584.67	-	13 6,008,578
Consumable Inventories	2,971,461.15	-	49,364.07	-	2,971,461
Merchandise Inventories	1,388,794.82	-	_	-	1,388,794
Total Current Assets	599,673,985.13	369.19	49,584.67	419,881.83	600,143,820
Non-Current Assets:				•	
Capital Assets (Note 2):					
Non-Depreciable/Non-Amortizable					
Construction in Progress	-	-	-	-	
Other Capital Assets	-	-	-	-	
Land and Land Improvements	-	-	-	-	
Land Use Rights-Permanent	-	-	-	-	
Depreciable/Amortizable					
Vehicles, Boats, and Aircraft, Net Furniture and Equipment, Net	-	-	-	-	
Building and Building Improvements, Net					
Infrastructure, Net	-	-	-	-	
Facilities and Other Improvements, Net	-		-	-	
Other Capital Assets, Net	-	-	-	-	
Other Non-Current Assets (Note 24)	265,785.70		-	-	265,785
Total Non-Current Assets	265,785.70	•	-	-	265,785
TOTAL ASSETS	\$ 599,939,770.83	\$ 369.19	\$ 49,584.67	\$ 419,881.83	\$ 600,409,600
DEFERRED OUTFLOWS OF RESOURCES Deferred Outflows of Resources (Note 28) TOTAL DEFERRED OUTFLOWS OF RESOURCES	- \$ -	- \$	- \$ -	\$ -	\$
LIABILITIES, DEFERRED INFLOWS OF RESOURCES AND FUND BALANCES Current Liabilities: Payables from:					
Accounts	\$ 15,249,573.93	\$ -	\$ 49,584.67	\$ -	\$ 15,299,158
Payroll	23,600,305.46	-	-	-	23,600,305
Other Due To Other Funds	334,382.28 13.45		-	-	334,382 1
Due To Other Agencies	12,690,211.43	-	-	-	12,690,21
Unearned Revenues	8,195,610.25		-	-	8,195,610
Employees' Compensable Leave (Note 5)	-	-	-	-	
Pollution Remediation Obligations (Note 5)			-	-	
Total Current Liabilities	60,070,096.80	-	49,584.67	-	60,119,68
Non-Current Liabilities: Employees' Compensable Leave (Note 5)	_	_	-	_	
· · · · · · · · · · · · · · · · · · ·					
Total Non-Current Liabilities TOTAL LIABILITIES	60,070,096.80	-	49.584.67	-	60,119,68
	00,070,090.00	-	49,504.07	-	00,113,00
DEFERRED INFLOWS OF RESOURCES Deferred Inflows of Resources (Note 28)	265,785.70	_	_	-	265,78
TOTAL DEFERRED INFLOWS OF RESOURCES	265,785.70	-	-	-	265,785
FUND FINANCIAL STATEMENT					
Fund Balances (Deficits):					
Nonspendable	24,360,255.97	-	-	287,277.24	24,647,533
Restricted Committed	404,824,520.07 100,030,052.41	369.19	-	132,604.59	404,957,493 100,030,052
Unassigned	10,389,059.88	-	-	-	10,030,052
Total Fund Balances *	539,603,888.33	369.19		419,881.83	540,024,139
OTAL LIABILITIES, DEFERRED INFLOWS OF RESOURCES AND FUND BALANCES			\$ 49,584.67	\$ 419,881.83	\$ 600,409,606
	\$ 000,000,110.00	Ţ 000.19	+ +3,004.01	+ +10,001.03	7 000,400,000
GOVERNMENT-WIDE STATEMENT OF NET POSITION					
Net Position Net Investment in Capital Assets Restricted For					
Net Investment in Capital Assets Restricted For					
Net Investment in Capital Assets				132,604.59	
Net Investment in Capital Assets Restricted For Funds Held as Permanent Investments:				132,604.59 287,277.24	

^{*} Column totals should agree to Exhibit II column totals The accompanying notes to the financial statements are an integral part of this statement

Texas Parks and Wildlife Department (802) EXHIBIT I - COMBINED BALANCE SHEET/STATEMENT OF NET POSITION - Governmental Funds August 31, 2022

		CAPITAL	L	ONG-TERM				STATEMENT
		ASSETS	L	JABILITIES		OTHER		OF
	Α	DJUSTMENTS	AD	JUSTMENTS	A	DJUSTMENTS	1	NET POSITION
ASSETS								
Current Assets:								
Cash and Cash Equivalents (Note 3)								
Cash on Hand	\$	-	\$	-	\$	-	\$	140,846.43
Cash in Bank		-		-		-		208,823.40
Cash in State Treasury		-		-		-		522,372,228.88
Legislative Appropriations		-		-		-		19,295,286.79
Receivables from:								
Federal		-		-		-		38,029,618.52
Accounts Receivables, Net		-		-		-		9,728,169.26
Due From Other Funds		-		-		-		13.45
Due From Other Agencies		-		-		-		6,008,578.12
Consumable Inventories		-		-		-		2,971,461.15
Merchandise Inventories		-		-		-		1,388,794.82
Total Current Assets		-		-		-		600,143,820.82
Non-Comment Assets								
Non-Current Assets:								
Capital Assets (Note 2):								
Non-Depreciable/Non-Amortizable		107 770 0						407 ==0 5===
Construction in Progress		187,772,333.57		-		-		187,772,333.57
Other Capital Assets, Net		42,685,231.08		-		-		42,685,231.08
Land and Land Improvements		335,665,438.04		-		-		335,665,438.04
Land Use Rights-Permanent		928,957.25		-		-		928,957.25
Depreciable/Amortizable								
Vehicles, Boats, and Aircraft, Net		46,390,439.60		-		-		46,390,439.60
Furniture and Equipment, Net		20,450,257.07		-		-		20,450,257.07
Building and Building Improvements, Net		85,059,598.94		-		-		85,059,598.94
Infrastructure, Net		61,840,735.53		-		-		61,840,735.53
Facilities and Other Improvements, Net		29,400,082.78		-		-		29,400,082.78
Other Capital Assets, Net		150,646.58		-		-		150,646.58
Other Non-Current Assets (Note 24)				-		-		265,785.70
Total Non-Current Assets		810,343,720.44		-				810,609,506.14
	_		_		_		_	
TOTAL ASSETS	\$	810,343,720.44	\$	-	\$	-	\$	1,410,753,326.96
DEFERRED OUTFLOWS OF RESOURCES								
Deferred Outflows of Resources (Note 28)		-	_	-	_	-	_	-
TOTAL DEFERRED OUTFLOWS OF RESOURCES	\$	-	\$	-	\$	-	\$	-
LIABILITIES DEFERDED INFLOWS OF RESOLIDOES AND FLIND BALANCES								
LIABILITIES, DEFERRED INFLOWS OF RESOURCES AND FUND BALANCES								
Current Liabilities:								
Current Liabilities: Payables from:	¢		e		¢.		¢	15 200 159 60
Current Liabilities: Payables from: Accounts	\$	-	\$	-	\$	-	\$	15,299,158.60
Current Liabilities: Payables from: Accounts Payroll	\$	- -	\$	- -	\$	- -	\$	23,600,305.46
Current Liabilities: Payables from: Accounts Payroll Other	\$	- - -	\$	- - -	\$	- - -	\$	23,600,305.46 334,382.28
Current Liabilities: Payables from: Accounts Payroll Other Due To Other Funds	\$	- - - -	\$	- - - -	\$	- - -	\$	23,600,305.46 334,382.28 13.45
Current Liabilities: Payables from: Accounts Payroll Other Due To Other Funds Due To Other Agencies	\$: : :	\$	- - - -	\$		\$	23,600,305.46 334,382.28 13.45 12,690,211.43
Current Liabilities: Payables from: Accounts Payroll Other Due To Other Funds Due To Other Agencies Unearned Revenues	\$	- - - - -	\$	- - - - - -	\$	- - - - -	\$	23,600,305.46 334,382.28 13.45 12,690,211.43 8,195,610.25
Current Liabilities: Payables from: Accounts Payroll Other Due To Other Funds Due To Other Agencies Unearned Revenues Employees' Compensable Leave (Note 5)	\$:	\$	- - - - - - 20,826,275.68	\$	- - - - -	\$	23,600,305.46 334,382.28 13.45 12,690,211.43 8,195,610.25 20,826,275.68
Current Liabilities: Payables from: Accounts Payroll Other Due To Other Funds Due To Other Agencies Unearmed Revenues Employees' Compensable Leave (Note 5) Pollution Remediation Obligations (Note 5)	\$:	\$	10,000.00	\$	- - - - - - -	\$	23,600,305.46 334,382.28 13.45 12,690,211.43 8,195,610.25 20,826,275.68 10,000.00
Current Liabilities: Payables from: Accounts Payroll Other Due To Other Funds Due To Other Agencies Unearned Revenues Employees' Compensable Leave (Note 5)	\$:	\$		\$	- - - - - - - -	\$	23,600,305.46 334,382.28 13.45 12,690,211.43 8,195,610.25 20,826,275.68 10,000.00
Current Liabilities: Payables from: Accounts Payroll Other Due To Other Funds Due To Other Agencies Unearmed Revenues Employees' Compensable Leave (Note 5) Pollution Remediation Obligations (Note 5)	\$	- - - - - - -	\$	10,000.00	\$	- - - - - - - -	\$	23,600,305.46 334,382.28 13.45 12,690,211.43 8,195,610.25 20,826,275.68 10,000.00
Current Liabilities: Payables from: Accounts Payroll Other Due To Other Funds Due To Other Agencies Unearmed Revenues Employees' Compensable Leave (Note 5) Pollution Remediation Obligations (Note 5) Total Current Liabilities Non-Current Liabilities:	\$	-		10,000.00 20,836,275.68	\$	- - - - - - -	\$	23,600,305.46 334,382.28 13.45 12,690,211.43 8,195,610.25 20,826,275.68 10,000.00 80,955,957.15
Current Liabilities: Payables from: Accounts Payroll Other Due To Other Funds Due To Other Agencies Unearned Revenues Employees' Compensable Leave (Note 5) Pollution Remediation Obligations (Note 5) Total Current Liabilities: Employees' Compensable Leave (Note 5)	\$: : : : : : :		10,000.00	\$: : : : : :	\$	23,600,305.46 334,382.28 13.45 12,690,211.43 8,195,610.25 20,826,275.68 10,000.00
Current Liabilities: Payables from: Accounts Payroll Other Due To Other Funds Due To Other Agencies Unearned Revenues Employees' Compensable Leave (Note 5) Pollution Remediation Obligations (Note 5) Total Current Liabilities Non-Current Liabilities: Employees' Compensable Leave (Note 5) Pollution Remediation Obligations (Note 5)	\$: : : : : :		10,000.00 20,836,275.68 11,855,150.21	\$	- - - - - - -	\$	23,600,305.46 334,382.28 13.45 12,690,211.43 8,195,610.25 20,826,275.68 10,000.00 80,955,957.15
Current Liabilities: Payables from: Accounts Payroll Other Due To Other Funds Due To Other Agencies Unearned Revenues Employees' Compensable Leave (Note 5) Pollution Remediation Obligations (Note 5) Total Current Liabilities: Employees' Compensable Leave (Note 5)	\$	-		10,000.00 20,836,275.68	\$: : : : : : :	\$	23,600,305.46 334,382.28 13.45 12,690,211.43 8,195,610.25 20,826,275.68 10,000.00 80,955,957.15
Current Liabilities: Payables from: Accounts Payroll Other Due To Other Funds Due To Other Agencies Unearned Revenues Employees' Compensable Leave (Note 5) Pollution Remediation Obligations (Note 5) Total Current Liabilities Non-Current Liabilities: Employees' Compensable Leave (Note 5) Pollution Remediation Obligations (Note 5)	\$	-		10,000.00 20,836,275.68 11,855,150.21 - 11,855,150.21	\$: : : : : : :	\$	23,600,305.46 334,382.28 13,45 12,690,211.43 8,195,610.25 20,826,275.68 10,000.00 80,955,957.15 11,855,150.21
Current Liabilities: Payables from: Accounts Payroll Other Due To Other Funds Due To Other Agencies Unearned Revenues Employees' Compensable Leave (Note 5) Pollution Remediation Obligations (Note 5) Total Current Liabilities Non-Current Liabilities: Employees' Compensable Leave (Note 5) Pollution Remediation Obligations (Note 5)	\$	-		10,000.00 20,836,275.68 11,855,150.21	\$		\$	23,600,305.46 334,382.28 13,45 12,690,211.43 8,195,610.25 20,826,275.68 10,000.00 80,955,957.15
Current Liabilities: Payables from: Accounts Payroll Other Due To Other Funds Due To Other Agencies Unearned Revenues Employees' Compensable Leave (Note 5) Pollution Remediation Obligations (Note 5) Total Current Liabilities Non-Current Liabilities: Employees' Compensable Leave (Note 5) Pollution Remediation Obligations (Note 5)	\$	-		10,000.00 20,836,275.68 11,855,150.21 - 11,855,150.21	\$	-	\$	23,600,305.46 334,382.28 13,45 12,690,211.43 8,195,610.25 20,826,275.68 10,000.00 80,955,957.15 11,855,150.21
Current Liabilities: Payables from: Accounts Payroll Other Due To Other Funds Due To Other Agencies Unearned Revenues Employees' Compensable Leave (Note 5) Pollution Remediation Obligations (Note 5) Total Current Liabilities Non-Current Liabilities: Employees' Compensable Leave (Note 5) Pollution Remediation Obligations (Note 5) Total Non-Current Liabilities Total Non-Current Liabilities Total Non-Current Liabilities	\$			10,000.00 20,836,275.68 11,855,150.21 - 11,855,150.21	\$	- - - - - - - - - - - - - - - - - - -		23,600,305.46 334,382.28 13,45 12,690,211.43 8,195,610.25 20,826,275.68 10,000.00 80,955,957.15 11,855,150.21
Current Liabilities: Payables from: Accounts Payroll Other Due To Other Funds Due To Other Agencies Unearned Revenues Employees' Compensable Leave (Note 5) Pollution Remediation Obligations (Note 5) Total Current Liabilities Non-Current Liabilities: Employees' Compensable Leave (Note 5) Pollution Remediation Obligations (Note 5) Total Non-Current Liabilities Total Non-Current Liabilities TOTAL LIABILITIES DEFERRED INFLOWS OF RESOURCES Deferred Inflows of Resources (Note 28)	\$			10,000.00 20,836,275.68 11,855,150.21 - 11,855,150.21	\$	(265,785.70)		23,600,305.46 334,382.28 13,45 12,690,211.43 8,195,610.25 20,826,275.68 10,000.00 80,955,957.15 11,855,150.21
Current Liabilities: Payables from: Accounts Payroll Other Due To Other Funds Due To Other Agencies Unearned Revenues Employees' Compensable Leave (Note 5) Pollution Remediation Obligations (Note 5) Total Current Liabilities Non-Current Liabilities: Employees' Compensable Leave (Note 5) Pollution Remediation Obligations (Note 5) Total Non-Current Liabilities Total Non-Current Liabilities Total Non-Current Liabilities	\$	-		10,000.00 20,836,275.68 11,855,150.21 - 11,855,150.21	\$	-		23,600,305.46 334,382.28 13,45 12,690,211.43 8,195,610.25 20,826,275.68 10,000.00 80,955,957.15 11,855,150.21
Current Liabilities: Payables from: Accounts Payroll Other Due To Other Funds Due To Other Agencies Unearned Revenues Employees' Compensable Leave (Note 5) Pollution Remediation Obligations (Note 5) Total Current Liabilities Non-Current Liabilities: Employees' Compensable Leave (Note 5) Pollution Remediation Obligations (Note 5) Total Non-Current Liabilities Total Non-Current Liabilities TOTAL LIABILITIES DEFERRED INFLOWS OF RESOURCES Deferred Inflows of Resources (Note 28)	\$	-		10,000.00 20,836,275.68 11,855,150.21 - 11,855,150.21	\$	(265,785.70)		23,600,305.46 334,382.28 13,45 12,690,211.43 8,195,610.25 20,826,275.68 10,000.00 80,955,957.15 11,855,150.21
Current Liabilities: Payables from: Accounts Payroll Other Due To Other Funds Due To Other Agencies Unearned Revenues Employees' Compensable Leave (Note 5) Pollution Remediation Obligations (Note 5) Total Current Liabilities Non-Current Liabilities: Employees' Compensable Leave (Note 5) Pollution Remediation Obligations (Note 5) Total Non-Current Liabilities Total Non-Current Liabilities Total Liabilities Deferred Inflows of Resources (Note 28) Total Deferred Inflows Of Resources	\$	-		10,000.00 20,836,275.68 11,855,150.21 - 11,855,150.21	\$	(265,785.70)		23,600,305.46 334,382.28 13,45 12,690,211.43 8,195,610.25 20,826,275.68 10,000.00 80,955,957.15 11,855,150.21
Current Liabilities: Payables from: Accounts Payroll Other Due To Other Funds Due To Other Agencies Unearmed Revenues Employees' Compensable Leave (Note 5) Pollution Remediation Obligations (Note 5) Total Current Liabilities: Employees' Compensable Leave (Note 5) Pollution Remediation Obligations (Note 5) Total Current Liabilities Non-Current Liabilities: Employees' Compensable Leave (Note 5) Pollution Remediation Obligations (Note 5) Total Non-Current Liabilities TOTAL LIABILITIES DEFERRED INFLOWS OF RESOURCES Deferred Inflows of Resources (Note 28) TOTAL DEFERRED INFLOWS OF RESOURCES FUND FINANCIAL STATEMENT	\$	-		10,000.00 20,836,275.68 11,855,150.21 - 11,855,150.21	\$	(265,785.70)		23,600,305.46 334,382.28 12,690,211.43 8,195,610.25 20,826,275.68 10,000.00 80,955,957.15
Current Liabilities: Payables from: Accounts Payroll Other Due To Other Funds Due To Other Agencies Unearmed Revenues Employees' Compensable Leave (Note 5) Pollution Remediation Obligations (Note 5) Total Current Liabilities Non-Current Liabilities: Employees' Compensable Leave (Note 5) Pollution Remediation Obligations (Note 5) Total Non-Current Liabilities Total Non-Current Liabilities Total Non-Current Liabilities Total Non-Current Liabilities TOTAL LIABILITIES DEFERRED INFLOWS OF RESOURCES Deferred Inflows of Resources (Note 28) TOTAL DEFERRED INFLOWS OF RESOURCES FUND FINANCIAL STATEMENT Fund Balances (Deficits):	\$	-		10,000.00 20,836,275.68 11,855,150.21 - 11,855,150.21	\$	(265,785.70)		23,600,305.46 334,362.28 13,45 12,690,211.43 8,195,610.25 20,826,275.68 10,000.00 80,955,957.15 11,855,150.21 92,811,107.36
Current Liabilities: Payables from: Accounts Payroll Other Due To Other Funds Due To Other Agencies Unearned Revenues Employees' Compensable Leave (Note 5) Pollution Remediation Obligations (Note 5) Total Current Liabilities Non-Current Liabilities: Employees' Compensable Leave (Note 5) Pollution Remediation Obligations (Note 5) Total Non-Current Liabilities Total Non-Current Liabilities TOTAL LIABILITIES DEFERRED INFLOWS OF RESOURCES Deferred Inflows of Resources (Note 28) TOTAL DEFERRED INFLOWS OF RESOURCES FUND FINANCIAL STATEMENT Fund Balances (Deficits): Nonspendable	\$	-		10,000.00 20,836,275.68 11,855,150.21 - 11,855,150.21	\$	(265,785.70)		23,600,305.46 334,362.28 13,45 12,690,211.43 8,195,610.25 20,826,275.68 10,000.00 80,955,957.15 11,855,150.21 92,811,107.36
Current Liabilities: Payables from: Accounts Payroll Other Due To Other Funds Due To Other Agencies Unearmed Revenues Employees' Compensable Leave (Note 5) Pollution Remediation Obligations (Note 5) Total Current Liabilities Non-Current Liabilities: Employees' Compensable Leave (Note 5) Pollution Remediation Obligations (Note 5) Total Current Liabilities Total Non-Current Liabilities Total Non-Current Liabilities Total Non-Current Liabilities Total Liabilities Total Liabilities Total Liabilities Total Liabilities Total Liabilities Total Deferred Inflows of Resources Deferred Inflows of Resources (Note 28) Total Deferred Inflows of Resources FUND FINANCIAL STATEMENT Fund Balances (Deficits): Nonspendable Restricted Committed	\$	-		10,000.00 20,836,275.68 11,855,150.21 - 11,855,150.21	\$	(265,785.70)		23,600,305.46 334,362.28 13,45 12,690,211.43 8,195,610.25 20,826,275.68 10,000.00 80,955,957.15 11,855,150.21 92,811,107.36
Current Liabilities: Payables from: Accounts Payroll Other Due To Other Funds Due To Other Agencies Unearmed Revenues Employees' Compensable Leave (Note 5) Pollution Remediation Obligations (Note 5) Total Current Liabilities Non-Current Liabilities: Employees' Compensable Leave (Note 5) Pollution Remediation Obligations (Note 5) Pollution Remediation Obligations (Note 5) Total Non-Current Liabilities Total Non-Current Liabilities DEFERRED INFLOWS OF RESOURCES Deferred Inflows of Resources (Note 28) TOTAL DEFERRED INFLOWS OF RESOURCES FUND FINANCIAL STATEMENT Fund Balances (Deficits): Nonspendable Restricted Committed Unassigned	\$	-		10,000.00 20,836,275.68 11,855,150.21 - 11,855,150.21	\$	(265,785.70)		23,600,305.46 334,362.28 13,45 12,690,211.43 8,195,610.25 20,826,275.68 10,000.00 80,955,957.15 11,855,150.21 92,811,107.36
Current Liabilities: Payables from: Accounts Payroll Other Due To Other Funds Due To Other Agencies Unearned Revenues Employees' Compensable Leave (Note 5) Pollution Remediation Obligations (Note 5) Total Current Liabilities Non-Current Liabilities: Employees' Compensable Leave (Note 5) Pollution Remediation Obligations (Note 5) Total Non-Current Liabilities Total Non-Current Liabilities Deferred Inflows Obligations (Note 5) Total Non-Current Liabilities TOTAL LIABILITIES DEFERRED INFLOWS OF RESOURCES Deferred Inflows of Resources (Note 28) TOTAL DEFERRED INFLOWS OF RESOURCES FUND FINANCIAL STATEMENT Fund Balances (Deficits): Nonspendable Restricted Committed Unassigned	\$	-		10,000.00 20,836,275.68 11,855,150.21 - 11,855,150.21	\$	(265,785.70)		23,600,305.46 334,382.28 13,45 12,690,211.43 8,195,610.25 20,826,275.68 10,000.00 80,955,957.15 11,855,150.21 92,811,107.36
Current Liabilities: Payables from: Accounts Payroll Other Due To Other Funds Due To Other Agencies Unearmed Revenues Employees' Compensable Leave (Note 5) Pollution Remediation Obligations (Note 5) Total Current Liabilities Non-Current Liabilities: Employees' Compensable Leave (Note 5) Pollution Remediation Obligations (Note 5) Pollution Remediation Obligations (Note 5) Total Non-Current Liabilities Total Non-Current Liabilities DEFERRED INFLOWS OF RESOURCES Deferred Inflows of Resources (Note 28) TOTAL DEFERRED INFLOWS OF RESOURCES FUND FINANCIAL STATEMENT Fund Balances (Deficits): Nonspendable Restricted Committed Unassigned	\$	-		10,000.00 20,836,275.68 11,855,150.21 - 11,855,150.21	\$	(265,785.70)		23,600,305.46 334,382.28 13,45 12,690,211.43 8,195,610.25 20,826,275.68 10,000.00 80,955,957.15 11,855,150.21 92,811,107.36
Current Liabilities: Payables from: Accounts Payroll Other Due To Other Funds Due To Other Agencies Unearmed Revenues Employees' Compensable Leave (Note 5) Pollution Remediation Obligations (Note 5) Total Current Liabilities Non-Current Liabilities: Employees' Compensable Leave (Note 5) Pollution Remediation Obligations (Note 5) Pollution Remediation Obligations (Note 5) Total Non-Current Liabilities Total Non-Current Liabilities DEFERRED INFLOWS OF RESOURCES Deferred Inflows of Resources (Note 28) TOTAL DEFERRED INFLOWS OF RESOURCES FUND FINANCIAL STATEMENT Fund Balances (Deficits): Nonspendable Restricted Committed Unassigned Total Fund Balances TOTAL LIABILITIES, DEFERRED INFLOWS OF RESOURCES AND FUND BALANCES	\$	-		10,000.00 20,836,275.68 11,855,150.21 - 11,855,150.21	\$	(265,785.70)		23,600,305.46 334,382.28 13,45 12,690,211.43 8,195,610.25 20,826,275.68 10,000.00 80,955,957.15 11,855,150.21 92,811,107.36
Current Liabilities: Payables from: Accounts Payroll Other Due To Other Funds Due To Other Agencies Unearned Revenues Employees' Compensable Leave (Note 5) Pollution Remediation Obligations (Note 5) Total Current Liabilities Non-Current Liabilities: Employees' Compensable Leave (Note 5) Pollution Remediation Obligations (Note 5) Total Non-Current Liabilities Total Non-Current Liabilities TOTAL LIABILITIES DEFERRED INFLOWS OF RESOURCES Deferred Inflows of Resources (Note 28) TOTAL DEFERRED INFLOWS OF RESOURCES FUND FINANCIAL STATEMENT Fund Balances (Deficits): Nonspendable Restricted Committed Unassigned Total Fund Balances TOTAL LIABILITIES, DEFERRED INFLOWS OF RESOURCES AND FUND BALANCES GOVERNMENT-WIDE STATEMENT OF NET POSITION	\$	-		10,000.00 20,836,275.68 11,855,150.21 - 11,855,150.21	\$	(265,785.70)		23,600,305.46 334,382.28 13,45 12,690,211.43 8,195,610.25 20,826,275.68 10,000.00 80,955,957.15 11,855,150.21 92,811,107.36
Current Liabilities: Payables from: Accounts Payroll Other Due To Other Funds Due To Other Agencies Unearmed Revenues Employees' Compensable Leave (Note 5) Pollution Remediation Obligations (Note 5) Total Current Liabilities Non-Current Liabilities: Employees' Compensable Leave (Note 5) Pollution Remediation Obligations (Note 5) Total Current Liabilities Total Liabilities Deferred Inflows of Defenses Deferred Inflows of Resources (Note 28) TOTAL DEFERRED INFLOWS OF RESOURCES Deferred Inflows of Resources (Note 28) TOTAL DEFERRED INFLOWS OF RESOURCES FUND FINANCIAL STATEMENT Fund Balances (Deficits): Nonspendable Restricted Committed Unassigned Total Fund Balances TOTAL LIABILITIES, DEFERRED INFLOWS OF RESOURCES AND FUND BALANCES GOVERNMENT-WIDE STATEMENT OF NET POSITION Net Position		:		10,000.00 20,836,275.68 11,855,150.21 - 11,855,150.21		(265,785.70)		23,600,305.46 334,382.28 34,382.28 12,690,211.43 8,195,610.25 20,826,275.68 10,000.00 80,955,957.15 11,855,150.21 11,855,150.21 92,811,107.36
Current Liabilities: Payables from: Accounts Payroll Other Due To Other Funds Due To Other Agencies Unearmed Revenues Employees' Compensable Leave (Note 5) Pollution Remediation Obligations (Note 5) Total Current Liabilities Non-Current Liabilities: Employees' Compensable Leave (Note 5) Pollution Remediation Obligations (Note 5) Total Non-Current Liabilities Total Liabilities Deferred Inflows of Resources (Note 28) TOTAL LIABILITIES DEFERRED INFLOWS OF RESOURCES Deferred Inflows of Resources (Note 28) TOTAL DEFERRED INFLOWS OF RESOURCES FUND FINANCIAL STATEMENT Fund Balances (Deficits): Nonspendable Restricted Committed Unassigned Total Fund Balances TOTAL LIABILITIES, DEFERRED INFLOWS OF RESOURCES AND FUND BALANCES GOVERNMENT-WIDE STATEMENT OF NET POSITION Net Position Net Investment in Capital Assets	\$	-		10,000.00 20,836,275.68 11,855,150.21 - 11,855,150.21	\$	(265,785.70)		23,600,305.46 334,382.28 13,45 12,690,211.43 8,195,610.25 20,826,275.68 10,000.00 80,955,957.15 11,855,150.21 92,811,107.36 24,647,533.21 404,957,493.85 100,030,052.41 10,389,059.88 540,024,139.35
Current Liabilities: Payables from: Accounts Payroll Other Due To Other Funds Due To Other Agencies Unearned Revenues Employees' Compensable Leave (Note 5) Pollution Remediation Obligations (Note 5) Total Current Liabilities Non-Current Liabilities: Employees' Compensable Leave (Note 5) Pollution Remediation Obligations (Note 5) Total Non-Current Liabilities TOTAL LIABILITIES DEFERRED INFLOWS OF RESOURCES Deferred Inflows of Resources (Note 28) TOTAL DEFERRED INFLOWS OF RESOURCES FUND FINANCIAL STATEMENT Fund Balances (Deficits): Nonspendable Restricted Committed Unassigned Total Fund Balances TOTAL LIABILITIES, DEFERRED INFLOWS OF RESOURCES AND FUND BALANCES GOVERNMENT-WIDE STATEMENT OF NET POSITION Net Position Net Investment in Capital Assets Restricted For		:		10,000.00 20,836,275.68 11,855,150.21 - 11,855,150.21		(265,785.70)		23,600,305.46 334,382.28 13,45 12,690,211.43 8,195,610.25 20,826,275.68 10,000.00 80,955,957.15 11,855,150.21 92,811,107.36 24,647,533.21 404,957,493.85 100,030,052.41 10,389,059.88 540,024,139.35
Current Liabilities: Payables from: Accounts Payroll Other Due To Other Funds Due To Other Agencies Unearned Revenues Employees' Compensable Leave (Note 5) Pollution Remediation Obligations (Note 5) Total Current Liabilities Non-Current Liabilities: Employees' Compensable Leave (Note 5) Pollution Remediation Obligations (Note 5) Total Non-Current Liabilities Total Non-Current Liabilities Total Liabilities DEFERRED INFLOWS OF RESOURCES Deferred Inflows of Resources (Note 28) TOTAL DEFERRED INFLOWS OF RESOURCES FUND FINANCIAL STATEMENT Fund Balances (Deficits): Nonspendable Restricted Committed Unassigned Total Fund Balances TOTAL LIABILITIES, DEFERRED INFLOWS OF RESOURCES AND FUND BALANCES GOVERNMENT-WIDE STATEMENT OF NET POSITION Net Position Net Investment in Capital Assets Restricted For Funds Held as Permanent Investments:		:		10,000.00 20,836,275.68 11,855,150.21 - 11,855,150.21		(265,785.70)		23,600,305.46 334,382.28 13,45 12,690,211.43 8,195,610.25 20,826,275.68 10,000.00 80,955,957.15 11,855,150.21 92,811,107.36
Current Liabilities: Payables from: Accounts Payroll Other Due To Other Funds Due To Other Agencies Unearmed Revenues Employees' Compensable Leave (Note 5) Pollution Remediation Obligations (Note 5) Total Current Liabilities Non-Current Liabilities: Employees' Compensable Leave (Note 5) Pollution Remediation Obligations (Note 5) Total Non-Current Liabilities Total Non-Current Liabilities DEFERRED INFLOWS OF RESOURCES Deferred Inflows of Resources (Note 28) TOTAL DEFERRED INFLOWS OF RESOURCES FUND FINANCIAL STATEMENT Fund Balances (Deficits): Nonspendable Restricted Committed Unassigned Total Fund Balances TOTAL LIABILITIES, DEFERRED INFLOWS OF RESOURCES AND FUND BALANCES GOVERNMENT-WIDE STATEMENT OF NET POSITION Net Investment in Capital Assets Restricted For Funds Held as Permanent Investments: Expendable		:		10,000.00 20,836,275.68 11,855,150.21 - 11,855,150.21		(265,785.70)		23,600,305,46 334,382,28 34,382,28 12,690,211,43 8,195,610,25 20,826,275,68 10,000.00 80,955,957.15 11,855,150.21 92,811,107.36 24,647,533,21 404,957,493.85 100,030,052,41 10,389,059.88 540,024,139.35
Current Liabilities: Payables from: Accounts Accounts Payroll Other Due To Other Funds Due To Other Agencies Unearned Revenues Employees' Compensable Leave (Note 5) Pollution Remediation Obligations (Note 5) Total Current Liabilities Non-Current Liabilities: Employees' Compensable Leave (Note 5) Pollution Remediation Obligations (Note 5) Total Non-Current Liabilities TOTAL LIABILITIES DEFERRED INFLOWS OF RESOURCES Deferred Inflows of Resources (Note 28) TOTAL DEFERRED INFLOWS OF RESOURCES FUND FINANCIAL STATEMENT Fund Balances (Deficits): Nonspendable Restricted Committed Unassigned Total Fund Balances TOTAL LIABILITIES, DEFERRED INFLOWS OF RESOURCES AND FUND BALANCES GOVERNMENT-WIDE STATEMENT OF NET POSITION Net Position Net Investment in Capital Assets Restricted For Funds Held as Permanent Investments: Expendable Nonexpendable	\$:	\$	10,000.00 20,836,275.68 11,855,150.21 - 11,855,150.21 32,691,425.89 - - -	\$	- (265,785.70) (265,785.70)		23,600,305,46 334,382,28 34,382,28 12,690,211,43 8,195,610,25 20,826,275,68 10,000.00 80,955,957.15 11,855,150.21 92,811,107.36 24,647,533.21 404,957,493.85 100,030,052,11 10,389,059.88 540,024,139.35
Current Liabilities: Payables from: Accounts Payroll Other Due To Other Funds Due To Other Agencies Unearmed Revenues Employees' Compensable Leave (Note 5) Pollution Remediation Obligations (Note 5) Total Current Liabilities Non-Current Liabilities: Employees' Compensable Leave (Note 5) Pollution Remediation Obligations (Note 5) Total Non-Current Liabilities Total Non-Current Liabilities DEFERRED INFLOWS OF RESOURCES Deferred Inflows of Resources (Note 28) TOTAL DEFERRED INFLOWS OF RESOURCES FUND FINANCIAL STATEMENT Fund Balances (Deficits): Nonspendable Restricted Committed Unassigned Total Fund Balances TOTAL LIABILITIES, DEFERRED INFLOWS OF RESOURCES AND FUND BALANCES GOVERNMENT-WIDE STATEMENT OF NET POSITION Net Investment in Capital Assets Restricted For Funds Held as Permanent Investments: Expendable	\$	810,343,720.44	\$	10,000.00 20,836,275.68 11,855,150.21 - 11,855,150.21	\$	(265,785.70)		23,600,305.46 334,382.28 13.45 12,690,211.43 8,195,610.25 20,826,275.68 10,000.00 80,955,957.15 11,855,150.21 92,811,107.36
Current Liabilities: Payables from: Accounts Accounts Payroll Other Due To Other Funds Due To Other Agencies Unearned Revenues Employees' Compensable Leave (Note 5) Pollution Remediation Obligations (Note 5) Total Current Liabilities Non-Current Liabilities: Employees' Compensable Leave (Note 5) Pollution Remediation Obligations (Note 5) Total Non-Current Liabilities TOTAL LIABILITIES DEFERRED INFLOWS OF RESOURCES Deferred Inflows of Resources (Note 28) TOTAL DEFERRED INFLOWS OF RESOURCES FUND FINANCIAL STATEMENT Fund Balances (Deficits): Nonspendable Restricted Committed Unassigned Total Fund Balances TOTAL LIABILITIES, DEFERRED INFLOWS OF RESOURCES AND FUND BALANCES GOVERNMENT-WIDE STATEMENT OF NET POSITION Net Position Net Investment in Capital Assets Restricted For Funds Held as Permanent Investments: Expendable Nonexpendable	\$:	\$	10,000.00 20,836,275.68 11,855,150.21 - 11,855,150.21 32,691,425.89 - - -	\$	- (265,785.70) (265,785.70)	\$	23,600,305.46 334,382.28 13,45 12,690,211.43 8,195,610.25 20,826,275.68 10,000.00 80,955,957.15 11,855,150.21 92,811,107.36 24,647,533.21 404,957,493.85 100,030,052.41 10,389,059.88 540,024,139.35

^{*} Column totals should agree to Exhibit II column totals The accompanying notes to the financial statements are an integral part of this statement


Texas Parks and Wildlife Department (802) EXHIBIT II - COMBINED STATEMENT OF REVENUES, EXPENDITURES AND CHANGES IN FUND BALANCES/STATEMENT OF ACTIVITIES - Governmental Funds For the Fiscal Year Ended August 31, 2022

		ENERAL FUNDS (EXHIBIT A-2)	DEBIT SERVICE FUNDS (EXHIBIT C-2))	CAPITAL PROJECTS FUNDS (EXHIBIT D-2)	PERMANENT FUNDS (EXHIBIT E-2)	(GOVERNMENTAL FUNDS TOTAL
REVENUES								
Legislative Appropriations:	•	27 540 620 00	•		C	\$ -	•	27 540 620 00
Original Appropriations (GR) Additional Appropriations (GR)	\$	37,510,630.00 12,491,437.16	\$ -		\$ -	\$ -	\$	37,510,630.00 12,491,437.16
Taxes (GR)		4,674,385.87	-		-	-		4,674,385.87
Federal Revenue (PR-Operating Grants & Contr) (Schedule 1A)		80,957,359.76	-		_	-		80,957,359.76
Federal Pass-Through Revenue (PR-Operating Grants & Contr) (Schedule 1A)		320,787.75	-		-	-		320,787.75
State Grant Pass-Through Revenue (PR-Operating Grants & Contr) (Schedule 1B)		3,287,371.51	-		-	-		3,287,371.51
Licenses, Fees and Permits (PR-Chg for Serv)		212,300,834.30	-		-	-		212,300,834.30
Interest, Dividend and Other Income (GR)		1,328,882.77 2,558,460.12	1.0	60	-	2,022.3	ŀ	1,330,906.71 2,558,460.12
Land Income (PR-Chg for Serv) Settlement of Claims (GR)		663,219.53	-		-	-		2,558,460.12 663,219.53
Sales of Goods and Services (PR-Chg for Serv)		3,300,373.53	-		-	-		3,300,373.53
Other (PR-Operating Grants & Contr)		7,598,919.57	-		-	-		7,598,919.57
Other (GR)		967.39			-	-		967.39
TOTAL REVENUES		366,993,629.26	1.0	60	-	2,022.3		366,995,653.20
EXPENDITURES								
Salaries and Wages		185.939.223.29	=		_	=		185,939,223.29
Payroll Related Costs		77,624,044.39	-		-	-		77,624,044.39
Professional Fees and Services		11,718,812.19	-		514,221.15	-		12,233,033.34
Travel		3,352,809.46	-		1,204.75	-		3,354,014.21
Materials and Supplies		28,644,344.56	-		54,891.63	-		28,699,236.19
Communication and Utilities		13,887,812.55	-		-	-		13,887,812.55
Repairs and Maintenance Rentals and Leases		9,319,341.96	-		15,854.80	-		9,335,196.76
Printing and Reproduction		5,000,238.81 1,607,538.51	-		33.63	-		5,000,238.81 1,607,572.14
Claims and Judgements (Note 17)		179,671.75	-		-	-		179,671.75
Federal Pass-Through Expenditure (Schedule 1A)		4,201,095.34	-		-	-		4,201,095.34
State Grant Pass-Through Expenditure (Schedule 1B)		623,262.66	-		-	-		623,262.66
Intergovernmental Payments		13,940,363.72	-		-	-		13,940,363.72
Public Assistance Payments		24,086,660.64	-		-	-		24,086,660.64
Other Expenditures Capital Outlay		28,252,298.07 80,365,246.09	-		119,201.99 1,805,949.08	-		28,371,500.06 82,171,195.17
Depreciation and Amortization Expense		-	-		-	-		-
Pollution Remediation Obligation (Note 5)		-	-		-	-		-
TOTAL EXPENDITURES/EXPENSES		488,742,763.99	-		2,511,357.03	-		491,254,121.02
Excess (Deficiency) of Revenues Over (Under) Expenditures		(121,749,134.73)	1.6	60	(2,511,357.03)	2,022.3	1	(124,258,467.82
OTHER FINANCING SOURCES (USES)								
Sale of Capital Assets		2,601,313.64	-		_	_		2,601,313.64
Transfers-In		255,490,842.25	-		2,606,760.76	-		258,097,603.01
Transfers-Out		(26,663,473.57)	-		(95,403.73)	-		(26,758,877.30
Insurance Recoveries		24,235.10	-		-	-		24,235.10
Capital Grants & Contributions-Other Capital Grant Revenue Gain (Loss) on Sale of Capital Assets		-	-		-	-		-
TOTAL OTHER FINANCING SOURCES (USES)		231,452,917.42	-		2,511,357.03			233,964,274.45
		201,102,01112			2,0,0000			200,001,21111
SPECIAL ITEMS Proceeds from Sale of Park Land		_	_		_	_		_
	-							
EXTRAORDINARY ITEMS Natural Disaster		_	_		_	_		_
Net Change in Fund Balances/Net Position		109,703,782.69	1.0	60	(0.00)	2,022.34	1	109,705,806.63
FUND FINANCIAL STATEMENT - FUND BALANCES	-				, ,			
Fund Balances, September 1, 2021 Restatements (Note 14)		431,465,898.82 2.00	367.	59	-	417,859.49)	431,884,125.90 2.00
Fund Balances, September 1, 2021, as Restated		431,465,900.82	367.		-	417,859.49	<u>) </u>	431,884,127.90
Appropriations Lapsed	•	(1,565,795.18)	t 260 s		÷ (0.00)	e 440.004.04	. ^	(1,565,795.18
FUND BALANCES, AUGUST 31, 2022	\$	539,603,888.33	\$ 369.	19	\$ (0.00)	\$ 419,881.8	, \$	540,024,139.35
GOVERNMENT-WIDE STATEMENT OF NET POSITION								
Net Position/Net Change in Net Position								540,024,139.35
Net Position, September 1, 2021 Restatements								
Net Position, September 1, 2021, as Restated								
NET POSITION, AUGUST 31, 2022							\$	540,024,139.35

Texas Parks and Wildlife Department (802) EXHIBIT II - COMBINED STATEMENT OF REVENUES, EXPENDITURES AND CHANGES IN FUND BALANCES/STATEMENT OF ACTIVITIES - Governmental Funds For the Fiscal Year Ended August 31, 2022

REVENUES	CAPITAL ASSETS ADJUSTMENTS	LONG-TERM LIABILITIES ADJUSTMENTS	OTHER ADJUSTMENTS	STATEMENT OF ACTIVITIES
Legislative Appropriations:				
Original Appropriations (GR)	\$ -	\$ -	\$ -	\$ 37,510,630.00
Additional Appropriations (GR) Taxes (GR)			-	12,491,437.16 4,674,385.87
Federal Revenue (PR-Operating Grants & Contr) (Schedule 1A)	-	_	-	80,957,359.76
Federal Pass-Through Revenue (PR-Operating Grants & Contr) (Schedule 1A)	-	-	-	320,787.75
State Grant Pass-Through Revenue (PR-Operating Grants & Contr) (Schedule 1B)	-	-	(00.405.77)	3,287,371.51
Licenses, Fees and Permits (PR-Chg for Serv) Interest, Dividend and Other Income (GR)			(30,135.77)	212,270,698.53 1,330,906.71
Land Income (PR-Chg for Serv)	_	_	_	2,558,460.12
Settlement of Claims (GR)	-	-	-	663,219.53
Sales of Goods and Services (PR-Chg for Serv)	-	-	-	3,300,373.53
Other (PR-Operating Grants & Contr) Other (GR)	-	-	-	7,598,919.57 967.39
TOTAL REVENUES			(30,135.77)	366,965,517.43
			, , ,	
EXPENDITURES		_		
Salaries and Wages	-	2,540,070.35	-	188,479,293.64
Payroll Related Costs Professional Fees and Services	-	-	-	77,624,044.39 12,233,033.34
Travel	-	-	-	3,354,014.21
Materials and Supplies	-	-	-	28,699,236.19
Communication and Utilities	-	-	-	13,887,812.55
Repairs and Maintenance Rentals and Leases	-	-	-	9,335,196.76 5,000,238.81
Printing and Reproduction	-	-	-	1,607,572.14
Claims and Judgements (Note 17)	-	-	-	179,671.75
Federal Pass-Through Expenditure (Schedule 1A)	-	-	-	4,201,095.34
State Grant Pass-Through Expenditure (Schedule 1B) Intergovernmental Payments	-	-	-	623,262.66 13,940,363.72
Public Assistance Payments	-	-	-	24,086,660.64
Other Expenditures	-	-	-	28,371,500.06
Capital Outlay	(82,171,195.17)	-	-	-
Depreciation and Amortization Expense Pollution Remediation Obligation (Note 5)	28,479,579.40	(82,000.00)	-	28,479,579.40 (82,000.00)
TOTAL EXPENDITURES/EXPENSES	(53,691,615.77)	2,458,070.35		440,020,575.60
	(**/** /** /	,,.		.,,
Excess (Deficiency) of Revenues				
Over (Under) Expenditures	53,691,615.77	(2,458,070.35)	(30,135.77)	(73,055,058.17)
OTHER FINANCING SOURCES (USES)				
Sale of Capital Assets	(2,601,313.64)	-	-	-
Transfers-In	-	-	-	258,097,603.01
Transfers-Out	(530,822.69)	-	-	(27,289,699.99)
Insurance Recoveries Capital Grants & Contributions-Other Capital Grant Revenue	4,070,343.34	-	-	24,235.10 4,070,343.34
Gain (Loss) on Sale of Capital Assets	2,273,198.93	<u> </u>		2,273,198.93
TOTAL OTHER FINANCING SOURCES (USES)	3,211,405.94	-	-	237,175,680.39
SPECIAL ITEMS				
Proceeds from Sale of Park Land				<u> </u>
EXTRAORDINARY ITEMS				
Natural Disaster				164 100 600 00
Net Change in Fund Balances/Net Position				164,120,622.22
FUND FINANCIAL STATEMENT-FUND BALANCES Fund Balances, September 1, 2021				431,884,125.90
Restatements (Note 14)				2.00
Fund Balances, September 1, 2021, as Restated				431,884,127.90
Appropriations Lapsed				(1,565,795.18)
FUND BALANCES, AUGUST 31, 2022				\$ 594,438,954.94
GOVERNMENT-WIDE STATEMENT OF NET POSITION				
Net Position/Net Change in Net Position	56,903,021.71	(2,458,070.35)	(30,135.77)	594,438,954.94
-		•		
Net Position, September 1, 2021 Restatements	753,588,796.46 (148,097.73)	(30,233,355.54)	295,921.47	723,651,362.39 (148,097.73)
Net Position, September 1, 2021, as Restated	753,440,698.73	(30,233,355.54)	295,921.47	723,503,264.66
NET POSITION, AUGUST 31, 2022	\$ 810,343,720.44			\$ 1,317,942,219.60
NET PUBLITION, AUGUST 31, 2022	ψ 010,343,720.44	\$ (32,691,425.89)	\$ 265,785.70	ψ 1,317,342,219.00

The accompanying notes to the financial statements are an integral part of this statement.



Fund Financial Statements



Texas Parks and Wildlife Department (802) EXHIBIT A-1 - COMBINING BALANCE SHEET - ALL GENERAL AND CONSOLIDATED FUNDS August 31, 2022

	GENERAL REVENUE FUND (0001)	GAME, FISH AND WATER SAFETY (0009)	STATE PARKS (0064)	FEDERAL LAND AND WATER CONSERVATION (0223)	CORONAVIRUS RELIEF FUND (0325)
ASSETS					
Current Assets:					
Cash and Cash Equivalents					
Cash on Hand	\$ -	\$ 68,936.43		\$ -	\$ -
Cash in Bank	33,395.58	60,447.92	114,899.90	-	-
Cash in State Treasury	477,616.32	170,355,591.11	153,185,686.72	8,706.29	-
Legislative Appropriations	19,295,286.79	-	-	-	-
Receivables from:					
Federal	-	34,558,750.86	177,100.04	-	-
Accounts Receivables, Net	162,572.58	8,897,794.97	570,848.09	-	-
Due From Other Funds	13.45	-	-	-	-
Due From Other Agencies	-	63,735.58	690,252.93	-	72,583.76
Consumable Inventories	2,971,461.15	-	-	-	-
Merchandise Inventories		_	1,388,794.82	_	
Total Current Assets	22,940,345.87	214,005,256.87	156,190,357.50	8,706.29	72,583.76
Non-Current Assets:					
Other Noncurrent Assets		265,785.70	-	-	
Total Non-Current Assets		265,785.70	-	•	•
TOTAL ASSETS	\$ 22,940,345.87	\$ 214,271,042.57	\$ 156,190,357.50	\$ 8,706.29	\$ 72,583.76
DEFENDED OUTSI OWO OF DECOURAGE					
DEFERRED OUTFLOWS OF RESOURCES Deferred Outflows of Resources TOTAL DEFERRED OUTFLOWS OF RESOURCES		•	-	-	-
Deferred Outflows of Resources TOTAL DEFERRED OUTFLOWS OF RESOURCES LIABILITIES, DEFERRED INFLOWS OF RESOURCES AND FUND BALANCES Liabilities Current Liabilities: Payables from:		•	•		-
Deferred Outflows of Resources TOTAL DEFERRED OUTFLOWS OF RESOURCES LIABILITIES, DEFERRED INFLOWS OF RESOURCES AND FUND BALANCES Liabilities Current Liabilities:	\$ 555,917.65	\$ 4,773,248.69	\$ 3,519,986.63		\$ 15,847.48
Deferred Outflows of Resources TOTAL DEFERRED OUTFLOWS OF RESOURCES LIABILITIES, DEFERRED INFLOWS OF RESOURCES AND FUND BALANCES Liabilities Current Liabilities: Payables from:		\$ 4,773,248.69 3,684,901.11	\$ 3,519,986.63 11,115,614.95		\$ 15,847.48 -
Deferred Outflows of Resources TOTAL DEFERRED OUTFLOWS OF RESOURCES LIABILITIES, DEFERRED INFLOWS OF RESOURCES AND FUND BALANCES Liabilities Current Liabilities: Payables from: Accounts	\$ 555,917.65				\$ 15,847.48 -
Deferred Outflows of Resources TOTAL DEFERRED OUTFLOWS OF RESOURCES LIABILITIES, DEFERRED INFLOWS OF RESOURCES AND FUND BALANCES Liabilities: Current Liabilities: Payables from: Accounts Payroll	\$ 555,917.65 8,524,902.79				\$ 15,847.48 - -
Deferred Outflows of Resources TOTAL DEFERRED OUTFLOWS OF RESOURCES LIABILITIES, DEFERRED INFLOWS OF RESOURCES AND FUND BALANCES Liabilities: Current Liabilities: Payables from: Accounts Payroll Other	\$ 555,917.65 8,524,902.79		11,115,614.95 -		\$ 15,847.48 - - -
Deferred Outflows of Resources TOTAL DEFERRED OUTFLOWS OF RESOURCES LIABILITIES, DEFERRED INFLOWS OF RESOURCES AND FUND BALANCES Liabilities Current Liabilities: Payables from: Accounts Payroll Other Due To Other Funds Due To Other Agencies Unearned Revenues	\$ 555,917.65 8,524,902.79 334,382.28 - 177,060.11	3,684,901.11 - - 12,412,913.84 530,772.96	11,115,614.95 - 13.45 60,458.63 7,664,837.29		- - - -
Deferred Outflows of Resources TOTAL DEFERRED OUTFLOWS OF RESOURCES LIABILITIES, DEFERRED INFLOWS OF RESOURCES AND FUND BALANCES Liabilities: Current Liabilities: Payables from: Accounts Payroll Other Due To Other Funds Due To Other Agencies Unearned Revenues Total Current Liabilities	\$ 555,917.65 8,524,902.79 334,382.28	3,684,901.11 - - 12,412,913.84	11,115,614.95 - 13.45 60,458.63		\$ 15,847.48 - - - - - 15,847.48
Deferred Outflows of Resources TOTAL DEFERRED OUTFLOWS OF RESOURCES LIABILITIES, DEFERRED INFLOWS OF RESOURCES AND FUND BALANCES Liabilities Current Liabilities: Payables from: Accounts Payroll Other Due To Other Funds Due To Other Agencies Unearned Revenues Total Current Liabilities Total Non-Current Liabilities	\$ 555,917.65 8,524,902.79 334,382.28 - 177,060.11 - 9,592,262.83	3,684,901.11 - - 12,412,913.84 530,772.96 21,401,836.60	11,115,614.95 - 13.45 60,458.63 7,664,837.29 22,360,910.95	\$	15,847.48
Deferred Outflows of Resources TOTAL DEFERRED OUTFLOWS OF RESOURCES LIABILITIES, DEFERRED INFLOWS OF RESOURCES AND FUND BALANCES Liabilities: Current Liabilities: Payables from: Accounts Payroll Other Due To Other Funds Due To Other Agencies Unearned Revenues Total Current Liabilities	\$ 555,917.65 8,524,902.79 334,382.28 - 177,060.11	3,684,901.11 - - 12,412,913.84 530,772.96	11,115,614.95 - 13.45 60,458.63 7,664,837.29	\$	- - - -
Deferred Outflows of Resources TOTAL DEFERRED OUTFLOWS OF RESOURCES LIABILITIES, DEFERRED INFLOWS OF RESOURCES AND FUND BALANCES Liabilities Current Liabilities: Payables from: Accounts Payroll Other Due To Other Funds Due To Other Agencies Unearned Revenues Total Current Liabilities Total Non-Current Liabilities TOTAL LIABILITIES	\$ 555,917.65 8,524,902.79 334,382.28 - 177,060.11 - 9,592,262.83	3,684,901.11 - - 12,412,913.84 530,772.96 21,401,836.60	11,115,614.95 - 13.45 60,458.63 7,664,837.29 22,360,910.95	\$	15,847.48
Deferred Outflows of Resources TOTAL DEFERRED OUTFLOWS OF RESOURCES LIABILITIES, DEFERRED INFLOWS OF RESOURCES AND FUND BALANCES Liabilities Current Liabilities: Payables from: Accounts Payroll Other Due To Other Funds Due To Other Funds Due To Other Agencies Unearned Revenues Total Current Liabilities TOTAL LIABILITIES DEFERRED INFLOWS OF RESOURCES	\$ 555,917.65 8,524,902.79 334,382.28 - 177,060.11 - 9,592,262.83	3,684,901.11 - 12,412,913.84 530,772.96 21,401,836.60 - 21,401,836.60	11,115,614.95 - 13.45 60,458.63 7,664,837.29 22,360,910.95	\$	15,847.48
Deferred Outflows of Resources TOTAL DEFERRED OUTFLOWS OF RESOURCES LIABILITIES, DEFERRED INFLOWS OF RESOURCES AND FUND BALANCES Liabilities Current Liabilities: Payables from: Accounts Payroll Other Due To Other Funds Due To Other Funds Due To Other Agencies Unearned Revenues Total Current Liabilities Total Non-Current Liabilities TOTAL LIABILITIES DEFERRED INFLOWS OF RESOURCES Deferred Inflows of Resources	\$ 555,917.65 8,524,902.79 334,382.28 - 177,060.11 - 9,592,262.83	3,684,901.11 - 12,412,913.84 530,772.96 21,401,836.60 - 21,401,836.60	11,115,614.95 - 13.45 60,458.63 7,664,837.29 22,360,910.95 - 22,360,910.95	\$	15,847.48
Deferred Outflows of Resources TOTAL DEFERRED OUTFLOWS OF RESOURCES LIABILITIES, DEFERRED INFLOWS OF RESOURCES AND FUND BALANCES Liabilities Current Liabilities: Payables from: Accounts Payroll Other Due To Other Funds Due To Other Agencies Unearned Revenues Total Current Liabilities TOTAL LIABILITIES DEFERRED INFLOWS OF RESOURCES	\$ 555,917.65 8,524,902.79 334,382.28 - 177,060.11 - 9,592,262.83	3,684,901.11 - 12,412,913.84 530,772.96 21,401,836.60 - 21,401,836.60	11,115,614.95 - 13.45 60,458.63 7,664,837.29 22,360,910.95	\$	15,847.48
Deferred Outflows of Resources TOTAL DEFERRED OUTFLOWS OF RESOURCES LIABILITIES, DEFERRED INFLOWS OF RESOURCES AND FUND BALANCES Liabilities Current Liabilities: Payables from: Accounts Payroll Other Due To Other Funds Due To Other Funds Due To Other Agencies Unearned Revenues Total Current Liabilities Total Non-Current Liabilities TOTAL LIABILITIES DEFERRED INFLOWS OF RESOURCES Deferred Inflows of Resources TOTAL DEFERRED INFLOWS OF RESOURCES Fund Balances (Deficits): Nonspendable Restricted	\$ 555,917.65 8,524,902.79 334,382.28 - 177,060.11 - 9,592,262.83	3,684,901.11 - 12,412,913.84 530,772.96 21,401,836.60 - 21,401,836.60 265,785.70 265,785.70	11,115,614.95 - 13.45 60,458.63 7,664,837.29 22,360,910.95 - 22,360,910.95 - - - 1,388,794.82 47,076,472.59	\$	15,847.48
Deferred Outflows of Resources TOTAL DEFERRED OUTFLOWS OF RESOURCES LIABILITIES, DEFERRED INFLOWS OF RESOURCES AND FUND BALANCES Liabilities Current Liabilities: Payables from: Accounts Payroll Other Due To Other Funds Due To Other Funds Due To Other Agencies Unearned Revenues Total Current Liabilities Total Non-Current Liabilities TOTAL LIABILITIES DEFERRED INFLOWS OF RESOURCES Deferred Inflows of Resources TOTAL DEFERRED INFLOWS OF RESOURCES Fund Balances (Deficits): Nonspendable Restricted Committed	\$ 555,917.65 8,524,902.79 334,382.28 - 177,060.11 - 9,592,262.83 - 9,592,262.83	3,684,901.11 - 12,412,913.84 530,772.96 21,401,836.60 - 21,401,836.60 265,785.70	11,115,614.95 - 13.45 60,458.63 7,664,637.29 22,360,910.95 - 22,360,910.95	\$	15,847.48 - - 15,847.48
Deferred Outflows of Resources TOTAL DEFERRED OUTFLOWS OF RESOURCES LIABILITIES, DEFERRED INFLOWS OF RESOURCES AND FUND BALANCES Liabilities Current Liabilities: Payables from: Accounts Payroll Other Due To Other Funds Due To Other Funds Due To Other Agencies Unearned Revenues Total Current Liabilities TOTAL LIABILITIES DEFERRED INFLOWS OF RESOURCES Deferred Inflows of Resources TOTAL DEFERRED INFLOWS OF RESOURCES Fund Balances (Deficits): Nonspendable Restricted Committed Unassigned	\$ 555,917.65 8,524,902.79 334,382.28 177,060.11 9,592,262.83 	3,684,901.11 - 12,412,913.84 530,772.96 21,401,836.60 - 21,401,836.60 265,785.70 265,785.70 - 186,722,869.06 5,880,551.21	11,115,614.95 - 13.45 60,458.63 7,664,837.29 22,360,910.95 - 22,360,910.95 - - - - - - - - - - - - - - - - - - -	\$	15,847.48
Deferred Outflows of Resources TOTAL DEFERRED OUTFLOWS OF RESOURCES LIABILITIES, DEFERRED INFLOWS OF RESOURCES AND FUND BALANCES Liabilities Current Liabilities: Payables from: Accounts Payroll Other Due To Other Funds Due To Other Funds Due To Other Agencies Unearned Revenues Total Current Liabilities Total Non-Current Liabilities TOTAL LIABILITIES DEFERRED INFLOWS OF RESOURCES Deferred Inflows of Resources TOTAL DEFERRED INFLOWS OF RESOURCES Fund Balances (Deficits): Nonspendable Restricted Committed	\$ 555,917.65 8,524,902.79 334,382.28 - 177,060.11 - 9,592,262.83 - 9,592,262.83 - 2,971,461.15 - 10,376,621.89	3,684,901.11 - 12,412,913.84 530,772.96 21,401,836.60 - 21,401,836.60 265,785.70 265,785.70	11,115,614.95 - 13.45 60,458.63 7,664,837.29 22,360,910.95 - 22,360,910.95 - - - 1,388,794.82 47,076,472.59	\$	15,847.48

Texas Parks and Wildlife Department (802) EXHIBIT A-1 - COMBINING BALANCE SHEET - ALL GENERAL AND CONSOLIDATED FUNDS August 31, 2022

	TEXAS RECREATION AND PARKS (0467)	NON-GAME AND ENDANGERED SPECIES CONSERVATION (0506)	LIFETIME LICENSE ENDOWMENT (0544)	ECONOMIC STABILIZATION (0599)	ARTIFICIAL REEF (0679)
ASSETS					
Current Assets:					
Cash and Cash Equivalents					
Cash on Hand	\$ -	\$ 9,135.00	\$ -	\$ -	\$ -
Cash in Bank	80.00	-	-	-	-
Cash in State Treasury	36,594,161.88	1,498,014.66	30,065,932.11	-	14,190,908.9
Legislative Appropriations	-	-	-	-	-
Receivables from:					
Federal	3,293,767.62	-	-	-	-
Accounts Receivables, Net	-	1,396.92	95,556.70	-	-
Due From Other Funds	-	-	-	-	-
Due From Other Agencies	82,254.82	-	-	4,443,115.34	-
Consumable Inventories	-	-	-	-	-
Merchandise Inventories	_	-	-	-	-
Total Current Assets	39,970,264.32	1,508,546.58	30,161,488.81	4,443,115.34	14,190,908.9
Non O month Association					
Non-Current Assets:					
Other Noncurrent Assets Total Non-Current Assets		-		-	-
TOTAL ASSETS	\$ 39,970,264.32	\$ 1,508,546.58	\$ 30,161,488.81	\$ 4,443,115.34	\$ 14,190,908.94
DEFERRED OUTFLOWS OF RESOURCES					
DEFERRED OUTFLOWS OF RESOURCES Deferred Outflows of Resources TOTAL DEFERRED OUTFLOWS OF RESOURCES		-	-	-	-
Deferred Outflows of Resources TOTAL DEFERRED OUTFLOWS OF RESOURCES		-	-		-
Deferred Outflows of Resources TOTAL DEFERRED OUTFLOWS OF RESOURCES LIABILITIES, DEFERRED INFLOWS OF RESOURCES AND FUND BALANCES	<u> </u>	-		<u>.</u>	<u>-</u>
Deferred Outflows of Resources TOTAL DEFERRED OUTFLOWS OF RESOURCES LIABILITIES, DEFERRED INFLOWS OF RESOURCES AND FUND BALANCES iabilities	•		-		
Deferred Outflows of Resources TOTAL DEFERRED OUTFLOWS OF RESOURCES LIABILITIES, DEFERRED INFLOWS OF RESOURCES AND FUND BALANCES iabilities Current Liabilities:		<u>.</u>	-		<u>.</u>
Deferred Outflows of Resources TOTAL DEFERRED OUTFLOWS OF RESOURCES LIABILITIES, DEFERRED INFLOWS OF RESOURCES AND FUND BALANCES iabilities Current Liabilities: Payables from:					- 1673.4
Deferred Outflows of Resources TOTAL DEFERRED OUTFLOWS OF RESOURCES LIABILITIES, DEFERRED INFLOWS OF RESOURCES AND FUND BALANCES inabilities: Current Liabilities: Payables from: Accounts	\$ 188,455.74			- - - \$ 4,443,115.34	
Deferred Outflows of Resources TOTAL DEFERRED OUTFLOWS OF RESOURCES LIABILITIES, DEFERRED INFLOWS OF RESOURCES AND FUND BALANCES .iabilities: Current Liabilities: Payables from: Accounts Payroll		\$ 511.22 29,268.07		\$ 4,443,115.34	
Deferred Outflows of Resources TOTAL DEFERRED OUTFLOWS OF RESOURCES LIABILITIES, DEFERRED INFLOWS OF RESOURCES AND FUND BALANCES iabilities Current Liabilities: Payables from: Accounts Payroll Other	\$ 188,455.74			\$ 4,443,115.34 -	25,686.6
Deferred Outflows of Resources TOTAL DEFERRED OUTFLOWS OF RESOURCES LIABILITIES, DEFERRED INFLOWS OF RESOURCES AND FUND BALANCES liabilities Current Liabilities: Payables from: Accounts Payroll Other Due To Other Funds	\$ 188,455.74 188,010.14 -	29,268.07 - -		\$ 4,443,115.34 	25,686.6 - -
Deferred Outflows of Resources TOTAL DEFERRED OUTFLOWS OF RESOURCES LIABILITIES, DEFERRED INFLOWS OF RESOURCES AND FUND BALANCES iabilities Current Liabilities: Payables from: Accounts Payroll Other Due To Other Funds Due To Other Agencies	\$ 188,455.74			\$ 4,443,115.34 - - - -	25,686.6 - -
Deferred Outflows of Resources TOTAL DEFERRED OUTFLOWS OF RESOURCES LIABILITIES, DEFERRED INFLOWS OF RESOURCES AND FUND BALANCES i.iabilities Current Liabilities: Payables from: Accounts Payroll Other Due To Other Funds Due To Other Agencies Unearned Revenues	\$ 188,455.74 188,010.14 - - 12,309.34	29,268.07 - - 14,260.08 -	\$ 1,978.23 - - - -	- - - -	25,686.6 - - 1,393.8 -
Deferred Outflows of Resources TOTAL DEFERRED OUTFLOWS OF RESOURCES LIABILITIES, DEFERRED INFLOWS OF RESOURCES AND FUND BALANCES iabilities Current Liabilities: Payables from: Accounts Payroll Other Due To Other Funds Due To Other Agencies Unearned Revenues Total Current Liabilities	\$ 188,455.74 188,010.14 -	29,268.07 - -		\$ 4,443,115.34 - - - - - 4,443,115.34	25,686.6 - - 1,393.8 -
Deferred Outflows of Resources TOTAL DEFERRED OUTFLOWS OF RESOURCES LIABILITIES, DEFERRED INFLOWS OF RESOURCES AND FUND BALANCES iabilities Current Liabilities: Payables from: Accounts Payroll Other Due To Other Funds Due To Other Agencies Unearned Revenues	\$ 188,455.74 188,010.14 - - 12,309.34	29,268.07 - - 14,260.08 -	\$ 1,978.23 - - - -	- - - -	25,686.6: - - 1,393.8: - 28,753.9:
Deferred Outflows of Resources TOTAL DEFERRED OUTFLOWS OF RESOURCES LIABILITIES, DEFERRED INFLOWS OF RESOURCES AND FUND BALANCES iabilities Current Liabilities: Payables from: Accounts Payroll Other Due To Other Funds Due To Other Funds Due To Other Agencies Unearned Revenues Total Current Liabilities Total Non-Current Liabilities TOTAL LIABILITIES	\$ 188,455.74 188,010.14 - - 12,309.34 - - 388,775.22	29,268.07 - - - 14,260.08 - 44,039.37	\$ 1,978.23 - - - - - 1,978.23	4,443,115.34	25,686.6: - - 1,393.8: - 28,753.9:
Deferred Outflows of Resources TOTAL DEFERRED OUTFLOWS OF RESOURCES LIABILITIES, DEFERRED INFLOWS OF RESOURCES AND FUND BALANCES iabilities Current Liabilities: Payables from: Accounts Payroll Other Due To Other Funds Due To Other Funds Due To Other Agencies Unearned Revenues Total Current Liabilities Total Non-Current Liabilities TOTAL LIABILITIES DEFERRED INFLOWS OF RESOURCES	\$ 188,455.74 188,010.14 - - 12,309.34 - - 388,775.22	29,268.07 - - - 14,260.08 - 44,039.37	\$ 1,978.23 - - - - 1,978.23	4,443,115.34	25,686.6: - - 1,393.8! - 28,753.9!
Deferred Outflows of Resources TOTAL DEFERRED OUTFLOWS OF RESOURCES LIABILITIES, DEFERRED INFLOWS OF RESOURCES AND FUND BALANCES iabilities Current Liabilities: Payables from: Accounts Payroll Other Due To Other Funds Due To Other Agencies Unearned Revenues Total Current Liabilities TOTAL LIABILITIES DEFERRED INFLOWS OF RESOURCES Deferred Inflows of Resources	\$ 188,455.74 188,010.14 - - 12,309.34 - 388,775.22	29,268.07 - 14,260.08 - 44,039.37 - 44,039.37	\$ 1,978.23 - 1,978.23 - 1,978.23	4,443,115.34 - 4,443,115.34	25,686.69 - 1,393.89 - 28,753.99 - 28,753.99
Deferred Outflows of Resources TOTAL DEFERRED OUTFLOWS OF RESOURCES LIABILITIES, DEFERRED INFLOWS OF RESOURCES AND FUND BALANCES iabilities Current Liabilities: Payables from: Accounts Payroll Other Due To Other Funds Due To Other Funds Due To Other Agencies Unearned Revenues Total Current Liabilities TOTAL LIABILITIES DEFERRED INFLOWS OF RESOURCES	\$ 188,455.74 188,010.14 - - 12,309.34 - - 388,775.22	29,268.07 - - - 14,260.08 - 44,039.37	\$ 1,978.23 - - - - 1,978.23	4,443,115.34	25,686.6: - - 1,393.8! - 28,753.9!
Deferred Outflows of Resources TOTAL DEFERRED OUTFLOWS OF RESOURCES LIABILITIES, DEFERRED INFLOWS OF RESOURCES AND FUND BALANCES liabilities Current Liabilities: Payables from: Accounts Payroll Other Due To Other Funds Due To Other Agencies Unearned Revenues Total Current Liabilities Total Non-Current Liabilities TOTAL LIABILITIES DEFERRED INFLOWS OF RESOURCES Deferred Inflows of Resources TOTAL DEFERRED INFLOWS OF RESOURCES	\$ 188,455.74 188,010.14 - - 12,309.34 - 388,775.22	29,268.07 - 14,260.08 - 44,039.37 - 44,039.37	\$ 1,978.23 - 1,978.23 - 1,978.23	4,443,115.34 - 4,443,115.34	25,686.6 - - 1,393.8 - - 28,753.9 - 28,753.9
Deferred Outflows of Resources TOTAL DEFERRED OUTFLOWS OF RESOURCES LIABILITIES, DEFERRED INFLOWS OF RESOURCES AND FUND BALANCES Liabilities Current Liabilities: Payables from: Accounts Payroll Other Due To Other Funds Due To Other Funds Due To Other Agencies Unearned Revenues Total Current Liabilities TOTAL LIABILITIES DEFERRED INFLOWS OF RESOURCES Deferred Inflows of Resources TOTAL DEFERRED INFLOWS OF RESOURCES	\$ 188,455.74 188,010.14 - - 12,309.34 - 388,775.22	29,268.07 - 14,260.08 - 44,039.37 - 44,039.37	\$ 1,978.23 - - - - 1,978.23 - - -	4,443,115.34 - 4,443,115.34	25,686.6 - 1,393.8 - 28,753.9 - 28,753.9
Deferred Outflows of Resources TOTAL DEFERRED OUTFLOWS OF RESOURCES LIABILITIES, DEFERRED INFLOWS OF RESOURCES AND FUND BALANCES iabilities Current Liabilities: Payables from: Accounts Payroll Other Due To Other Funds Due To Other Funds Due To Other Agencies Unearned Revenues Total Current Liabilities Total Non-Current Liabilities TOTAL LIABILITIES DEFERRED INFLOWS OF RESOURCES Deferred Inflows of Resources TOTAL DEFERRED INFLOWS OF RESOURCES	\$ 188,455.74 188,010.14 - - 12,309.34 - 388,775.22 - -	29,268.07 - - 14,260.08 - 44,039.37 - - - - -	\$ 1,978.23 	4,443,115.34 - 4,443,115.34	25,686.6 - - 1,393.8 - 28,753.9 - 28,753.9
Deferred Outflows of Resources TOTAL DEFERRED OUTFLOWS OF RESOURCES LIABILITIES, DEFERRED INFLOWS OF RESOURCES AND FUND BALANCES iabilities Current Liabilities: Payables from: Accounts Payroll Other Due To Other Funds Due To Other Agencies Unearned Revenues Total Current Liabilities Total Non-Current Liabilities TOTAL LIABILITIES DEFERRED INFLOWS OF RESOURCES Deferred Inflows of Resources TOTAL DEFERRED INFLOWS OF RESOURCES Fund Balances (Deficits): Nonspendable Restricted	\$ 188,455.74 188,010.14 - - 12,309.34 - 388,775.22 - - 31,248,181.02	29,268.07 - - 14,260.08 - 44,039.37 - - - - - - - - - - - - - - - - - - -	\$ 1,978.23 - 1,978.23 - 1,978.23 20,000,000.00 10,159,510.58	4,443,115.34 - 4,443,115.34	25,686.6 - 1,393.8 - 28,753.9 - 28,753.9
Deferred Outflows of Resources TOTAL DEFERRED OUTFLOWS OF RESOURCES LIABILITIES, DEFERRED INFLOWS OF RESOURCES AND FUND BALANCES Liabilities Current Liabilities: Payables from: Accounts Payroll Other Due To Other Funds Due To Other Funds Due To Other Agencies Unearned Revenues Total Current Liabilities Total Non-Current Liabilities TOTAL LIABILITIES DEFERRED INFLOWS OF RESOURCES Deferred Inflows of Resources TOTAL DEFERRED INFLOWS OF RESOURCES Fund Balances (Deficits): Nonspendable Restricted Committed	\$ 188,455.74 188,010.14 - - 12,309.34 - 388,775.22 - -	29,268.07 - 14,260.08 44,039.37 - 44,039.37 - - 1,161,106.25 290,962.97	\$ 1,978.23 	4,443,115.34 - 4,443,115.34	25,686.6 - 1,393.8 - 28,753.9 - 28,753.9
Deferred Outflows of Resources TOTAL DEFERRED OUTFLOWS OF RESOURCES LIABILITIES, DEFERRED INFLOWS OF RESOURCES AND FUND BALANCES iabilities Current Liabilities: Payables from: Accounts Payroll Other Due To Other Funds Due To Other Agencies Unearned Revenues Total Current Liabilities Total Non-Current Liabilities TOTAL LIABILITIES DEFERRED INFLOWS OF RESOURCES Deferred Inflows of Resources TOTAL DEFERRED INFLOWS OF RESOURCES Fund Balances (Deficits): Nonspendable Restricted	\$ 188,455.74 188,010.14 - - 12,309.34 - 388,775.22 - - 31,248,181.02	29,268.07 - - 14,260.08 - 44,039.37 - - - - - - - - - - - - - - - - - - -	\$ 1,978.23 - 1,978.23 - 1,978.23 20,000,000.00 10,159,510.58	4,443,115.34 - 4,443,115.34	25,686.6 - 1,393.8 - 28,753.9 - 28,753.9

Texas Parks and Wildlife Department (802) EXHIBIT A-1 - COMBINING BALANCE SHEET - ALL GENERAL AND CONSOLIDATED FUNDS August 31, 2022

	LICENSE PLATE TRUST (0802)	СО	PARKS AND WILDLIFE INSERVATION ND CAPITAL (5004)	LARGE COUNTY AND MUNICIPAL RECREATION AND PARKS (5150)	DEFERRED MAINTENANCE (5166)	TOTALS (EXHIBIT I) 2022
ASSETS						
Current Assets:						
Cash and Cash Equivalents						
Cash on Hand	\$ -	\$	-	\$ -	\$ -	\$ 140,846.43
Cash in Bank	-		-	-	-	208,823.40
Cash in State Treasury	-		97,365,717.30	18,209,642.53	-	521,951,977.86
Legislative Appropriations	-		-	-	-	19,295,286.79
Receivables from:						
Federal	-		-	-	-	38,029,618.52
Accounts Receivables, Net	-		-	-	-	9,728,169.26
Due From Other Funds	-		-	-	-	13.45
Due From Other Agencies	106,264.32		462,333.21	38,453.49	-	5,958,993.45
Consumable Inventories	-		-	-	-	2,971,461.15
Merchandise Inventories	-		-			1,388,794.82
Total Current Assets	106,264.32		97,828,050.51	18,248,096.02	-	599,673,985.13
Non-Current Assets:						
Other Noncurrent Assets	 		-	-	-	265,785.70
Total Non-Current Assets	 					 265,785.70
TOTAL ASSETS	\$ 106,264.32	\$	97,828,050.51	\$ 18,248,096.02	\$ -	\$ 599,939,770.83
DEFERRED OUTFLOWS OF RESOURCES Deferred Outflows of Resources TOTAL DEFERRED OUTFLOWS OF RESOURCES	-		-	-	-	-
LIABILITIES, DEFERRED INFLOWS OF RESOURCES AND FUND BALANCES Liabilities Current Liabilities: Payables from:						
Accounts	\$ 106,264.32	\$	1,595,445.85	\$ 47,129.33	\$ -	\$ 15,249,573.93
Payroll	-		-	31,921.75	-	23,600,305.46
Other	_		-	-	-	334,382.28
Due To Other Funds	-		-	-	-	13.45
Due To Other Agencies	-		-	11,815.54	-	12,690,211.43
Unearned Revenues	-		-	-	-	8,195,610.25
Total Current Liabilities	106,264.32		1,595,445.85	90,866.62		60,070,096.80
Total Non-Current Liabilities	-			-	-	-
TOTAL LIABILITIES	106,264.32		1,595,445.85	90,866.62		60,070,096.80
DEFERRED INFLOWS OF RESOURCES						
						005 705 70
Deferred Inflows of Resources	 -		-	_	-	265,785.70
Deferred Inflows of Resources TOTAL DEFERRED INFLOWS OF RESOURCES	-		-		-	265,785.70 265,785.70
TOTAL DEFERRED INFLOWS OF RESOURCES Fund Balances (Deficits):				<u>.</u>		265,785.70
TOTAL DEFERRED INFLOWS OF RESOURCES Fund Balances (Deficits): Nonspendable			-	-		265,785.70 24,360,255.97
TOTAL DEFERRED INFLOWS OF RESOURCES Fund Balances (Deficits): Nonspendable Restricted			- - 96,219,048.74	18,009,734.31		24,360,255.97 404,824,520.07
TOTAL DEFERRED INFLOWS OF RESOURCES Fund Balances (Deficits): Nonspendable Restricted Committed			-	-		24,360,255.97 404,824,520.07 100,030,052.41
TOTAL DEFERRED INFLOWS OF RESOURCES Fund Balances (Deficits): Nonspendable Restricted			- - 96,219,048.74	18,009,734.31		24,360,255.97 404,824,520.07

Texas Parks and Wildlife Department (802) EXHIBIT A-2 - COMBINING STATEMENT OF REVENUES, EXPENDITURES AND CHANGES IN FUND BALANCES - All General and Consolidated Funds For the fiscal year ended August 31, 2022

,					
	GENERAL REVENUE (0001)	GAME, FISH AND WATER SAFETY (0009)	STATE PARKS (0064)	FEDERAL LAND AND WATER CONSERVATION (0223)	CORONAVIRUS RELIEF FUND (0325)
REVENUES					
Legislative Appropriations:		_	_	_	_
Original Appropriations (GR)	\$ 37,510,630.00	\$ -	\$ -	\$ -	\$ -
Additional Appropriations (GR)	12,491,437.16	4 074 205 07	-	-	-
Taxes (GR) Federal Revenue (PR-Operating Grants & Contr)	255 046 00	4,674,385.87	318,258.29	-	-
Federal Pass-Through Revenue (PR-Operating Grants & Contr)	255,816.00	72,717,122.84 139,318.39	108,885.60	-	72,583.76
State Grant Pass-Through Revenue (PR-Operating Grants & Contr)	3,155,102.37	132,269.14	100,000.00	<u>-</u>	12,000.10
Licenses, Fees and Permits (PR-Chg for Serv)	508,662.84	145,919,556.31	63,003,687.26		-
Interest, Dividend and Other Income (GR)	300,002.04	729,944.16	-	_	_
Land Income (PR-Chg for Serv)	_	922,526.94	1,635,933.18	_	_
Settlement of Claims (GR)	_	663,219.53	-,000,000.10	_	_
Sales of Goods and Services (PR-Chg for Serv)	184,866.60	1,840,219.73	1,274,053.48	_	_
Other (PR-Operating Grants & Contr)	-	3,816,672.35	2,719,787.22	_	_
Other (GR)	967.39	-	-,: :=,: =: :=	_	-
TOTAL REVENUES	54,107,482.36	231,555,235.26	69,060,605.03	-	72,583.76
EVENDITURES					
EXPENDITURES	04 404 000 00	00 447 040 07	70.054.704.00		
Salaries and Wages	31,181,222.26	80,147,942.37	72,951,704.02	-	-
Payroll Related Costs	13,150,521.42	27,412,263.96	36,134,605.75	-	-
Professional Fees and Services	83,893.70	4,349,023.06	3,318,511.30	-	-
Travel Materials and Supplies	1,467,660.06 1,604,600.69	1,011,174.85 13,230,511.53	756,766.58 13,528,967.13	-	-
Communication and Utilities	223,756.37	6,320,575.60	7,028,467.28	-	-
Repairs and Maintenance	522,680.46	3,197,348.66	6,881,505.92		-
Rentals and Leases	424,078.56	3,720,243.08	598,283.93		-
Printing and Reproduction	30,340.17	870,112.26	681.827.39	_	_
Claims and Judgements	965.00	96,953.05	81,753.70	_	_
Federal Grant Pass-Through Expenditure	-	4,201,095.34	-	_	_
State Grant Pass-Through Expenditure	93,757.07	254,966.21	142,531.57	_	_
Intergovernmental Payments	31,982.74	2,619,184.74	(72,369.50)	_	_
Public Assistance Payments	5,719,906.36	8,626,607.42	82,478.13	_	88,431.24
Other Expenditures	1,674,818.17	13,455,746.00	9,281,018.51	-	-
Capital Outlay	1,814,098.60	20,378,583.13	28,830,455.48	-	-
TOTAL EXPENDITURES	58,024,281.63	189,892,331.26	180,226,507.19	-	88,431.24
Function (Deficiency) of Devices					
Excess (Deficiency) of Revenues	(2.040.700.07)	44.000.004.00	(444 405 000 40)		(45.047.40)
Over (Under) Expenditures	(3,916,799.27)	41,662,904.00	(111,165,902.16)	-	(15,847.48)
OTHER FINANCING SOURCES (USES)					
Sale of Capital Assets	565,370.98	2,035,926.39	-	-	-
Transfers-In	-	17,295,728.23	156,091,179.29	-	72,583.76
Transfers-Out	(708,685.63)		(4,030,767.38)	-	-
Insurance Recoveries	(143,314.65)	24,235.10	450,000,444,04	-	70 500 70
TOTAL OTHER FINANCING SOURCES (USES)	(143,314.05)	2,130,025.62	152,060,411.91	•	72,583.76
SPECIAL ITEMS Proceeds from Sale of Park Land	-	-	-	<u>-</u>	_
EXTRAORDINARY ITEMS Natural Disaster					
Natural Disaster Net Change in Fund Balances	(4,060,113.92)	43,792,929.62	40,894,509.75	-	56,736.28
· ·	(4,000,113.92)	40,132,323.02	40,034,003.75		50,730.20
FUND FINANCIAL STATEMENT - FUND BALANCES					
Fund Balances, September 1, 2021	18,973,990.14	148,810,490.65	92,934,936.80	8,706.29	-
Restatements (Note 14)	2.00	-	-		-
Fund Balances, September 1, 2021, as Restated Appropriations Lapsed	18,973,992.14 (1,565,795.18)	148,810,490.65	92,934,936.80	8,706.29	- -
FUND BALANCES, AUGUST 31, 2022	\$ 13,348,083.04		\$ 133,829,446.55	\$ 8,706.29	\$ 56,736.28

Texas Parks and Wildlife Department (802) EXHIBIT A-2 - COMBINING STATEMENT OF REVENUES, EXPENDITURES AND CHANGES IN FUND BALANCES - All General and Consolidated Funds For the fiscal year ended August 31, 2022

REVENUES Legislative Appropriations: Original Appropriations (GR)	TEXAS RECREATION AND PARKS (0467)	NON-GAME AND ENDANGERED SPECIES CONSERVATION (0506)	LIFETIME LICENSE ENDOWMENT (0544)	ECONOMIC STABILIZATION (0599)	ARTIFICIAL REEF (0679)
Additional Appropriations (GR)	-	-	-	-	-
Taxes (GR)	-	-	-	-	-
Federal Revenue (PR-Operating Grants & Contr)	7,666,162.63	-	=	-	-
Federal Pass-Through Revenue (PR-Operating Grants & Contr) State Grant Pass-Through Revenue (PR-Operating Grants & Contr)	-	-	-	-	-
Licenses, Fees and Permits (PR-Chq for Serv)	-	51,465,92	2,098,971.02	-	-
Interest, Dividend and Other Income (GR)	_	-	141,570.41	_	70,598.45
Land Income (PR-Chg for Serv)	-	-	-	-	-
Settlement of Claims (GR)	-	-	-	-	-
Sales of Goods and Services (PR-Chg for Serv)	-	1,233.72	-	-	-
Other (PR-Operating Grants & Contr)	-	50,495.00	1,965.00	-	1,010,000.00
Other (GR) TOTAL REVENUES	7,666,162.63	103,194.64	2,242,506.43	-	1,080,598.45
	.,000,102100	133,13 113 1	_,_ :_,000:10		.,,555,555.15
EXPENDITURES					
Salaries and Wages	1,041,966.02	87,330.82	-	-	136,409.64
Payroll Related Costs Professional Fees and Services	693,122.10	33,979.08	2 267 50	170 260 45	55,625.38
Travel	6,831.00 17,789.59	-	2,367.50	178,360.45	775.00 1,156.77
Materials and Supplies	92,559.14	- -	-	-	10,481.19
Communication and Utilities	6,145.42	_	-	_	4,281.96
Repairs and Maintenance	9,737.62	-	(4,235.76)	-	3,859.88
Rentals and Leases	117,095.73	-	- '	=	-
Printing and Reproduction	-	323.38	-	-	-
Claims and Judgements	-	-	-	=	-
Federal Grant Pass-Through Expenditure	-	-	-	-	-
State Grant Pass-Through Expenditure	24,592.04	19,772.02	-	-	13,755.07
Intergovernmental Payments Public Assistance Payments	9,878,810.48 860,039.65	-	-	8,128,125.00	-
Other Expenditures	435,779.88	12,995.47	40,891.05	111,071.01	- 1,381,771.95
Capital Outlay	-	12,000.47	373,287.85	3,357,711.18	-
TOTAL EXPENDITURES	13,184,468.67	154,400.77	412,310.64	11,775,267.64	1,608,116.84
Excess (Deficiency) of Revenues Over (Under) Expenditures	(5,518,306.04)	(51,206.13)	1,830,195.79	(11,775,267.64)	(527,518.39)
OTHER FINANCING SOURCES (USES)					
Sale of Capital Assets	_	_	16.27	_	-
Transfers-In	16,450,256.77	-	-	11,775,267.64	-
Transfers-Out	(1,529,497.36)	-	-	-	-
Insurance Recoveries TOTAL OTHER FINANCING SOURCES (USES)	14,920,759.41	-	16.27	11,775,267.64	-
SPECIAL ITEMS	,,			, ,	
Proceeds from Sale of Park Land		-	-	-	<u> </u>
EXTRAORDINARY ITEMS Natural Disaster Net Change in Fund Balances	9,402,453.37	(51,206.13)	_ 1,830,212.06	<u>-</u>	(527,518.39)
FUND FINANCIAL STATEMENT - FUND BALANCES	2, 32, 333	(0.,200.10)	.,555,2.2.00		(-2.,0.0.00)
Fund Balances, September 1, 2021 Restatements (Note 14)	30,179,035.73	1,515,713.34 -	28,329,298.52	-	14,689,673.34
Fund Balances, September 1, 2021, as Restated Appropriations Lapsed	30,179,035.73	1,515,713.34	28,329,298.52		14,689,673.34
FUND BALANCES, AUGUST 31, 2022	\$ 39,581,489.10	\$ 1,464,507.21	\$ 30,159,510.58	-	\$ 14,162,154.95

Texas Parks and Wildlife Department (802) EXHIBIT A-2 - COMBINING STATEMENT OF REVENUES, EXPENDITURES AND CHANGES IN FUND BALANCES - All General and Consolidated Funds For the fiscal year ended August 31, 2022

REVENUES	LICENSE PLATE TRUST (0802)	PARKS AND WILDLIFE CONSERVATION AND CAPITAL (5004)	LARGE COUNTY AND MUNICIPAL RECREATION AND PARKS (5150)	DEFERRED MAINTENANCE (5166)	TOTALS (EXHIBIT II) 2022
Legislative Appropriations:					
Original Appropriations (GR)	\$ -	\$ -	\$ -	\$ -	\$ 37,510,630.00
Additional Appropriations (GR)	Ψ -	Ψ - -	Ψ -	Ψ -	12,491,437.16
Taxes (GR)	-	_	_	_	4,674,385.87
Federal Revenue (PR-Operating Grants & Contr)	-	_	_	_	80,957,359.76
Federal Pass-Through Revenue (PR-Operating Grants & Contr)	-	-	-	-	320,787.75
State Grant Pass-Through Revenue (PR-Operating Grants & Contr)	-	-	-	-	3,287,371.51
Licenses, Fees and Permits (PR-Chg for Serv)	718,490.95	-	-	-	212,300,834.30
Interest, Dividend and Other Income (GR)	4,291.61	-	-	382,478.14	1,328,882.77
Land Income (PR-Chg for Serv)	-	-	-	-	2,558,460.12
Settlement of Claims (GR)	-	-	-	-	663,219.53
Sales of Goods and Services (PR-Chg for Serv)	-	-	-	-	3,300,373.53
Other (PR-Operating Grants & Contr)	-	-	-	-	7,598,919.57
Other (GR)	-	-	-	-	967.39
TOTAL REVENUES	722,782.56	•	•	382,478.14	366,993,629.26
EXPENDITURES					
Salaries and Wages			392,648.16		185,939,223.29
Payroll Related Costs	_	_	143,926.70		77,624,044.39
Professional Fees and Services	788.62	3,775,192.56	3,069.00	_	11,718,812.19
Travel	78,451.80	16,001.77	3,808.04	_	3.352.809.46
Materials and Supplies	135,976.55	5,279.07	35,969.26	_	28,644,344.56
Communication and Utilities	1.811.92	300,569.03	2,204.97	_	13,887,812.55
Repairs and Maintenance	2,184.47	(1,295,987.59)	2,248.30	-	9,319,341.96
Rentals and Leases	62,141.50	17,395.93	61,000.08	-	5,000,238.81
Printing and Reproduction	19,069.97	5,865.34	-	-	1,607,538.51
Claims and Judgements	-	-	-	-	179,671.75
Federal Grant Pass-Through Expenditure	-	-	-	-	4,201,095.34
State Grant Pass-Through Expenditure	62,073.14	-	11,815.54	-	623,262.66
Intergovernmental Payments	-	-	1,482,755.26	-	13,940,363.72
Public Assistance Payments	144,568.81	-	436,504.03	-	24,086,660.64
Other Expenditures	286,558.77	1,465,981.47	105,665.79	-	28,252,298.07
Capital Outlay	<u>-</u>	25,611,109.85	<u>-</u>	-	80,365,246.09
TOTAL EXPENDITURES	793,625.55	29,901,407.43	2,681,615.13	•	488,742,763.99
Excess (Deficiency) of Revenues					
Over (Under) Expenditures	(70,842.99)	(29,901,407.43)	(2,681,615.13)	382,478.14	(121,749,134.73)
OTHER FINANCING SOURCES (USES)	(1/2 2 2 7	(- / / /	() = = = = = = = = = = = = = = = = = =		, , , , , , , , ,
Sale of Capital Assets					2 601 212 64
Transfers-In	149,816.68	44,641,978.21	6,483,376.33	2,530,655.34	2,601,313.64 255,490,842.25
Transfers-Out	(56,221.52)	44,041,970.21	(199,304.10)	(2,913,133.48)	(26,663,473.57)
Insurance Recoveries	(30,221.32)	-	(199,304.10)	(2,913,133.40)	24,235.10
TOTAL OTHER FINANCING SOURCES (USES)	93,595,16	44,641,978.21	6,284,072.23	(382,478.14)	231,452,917.42
SPECIAL ITEMS	•	, ,	, ,	, , ,	
Proceeds from Sale of Park Land	_	-	-	-	_
EXTRAORDINARY ITEMS					
Natural Disaster					
Net Change in Fund Balances	22,752.17	14,740,570.78	3,602,457.10	(0.00)	109,703,782.69
_	22,102.11	17,170,010.10	0,002,707.10	(0.00)	100,100,102.09
FUND FINANCIAL STATEMENT - FUND BALANCES	(00 ==0 :=:	04 400 000	44 == 4 == 0 ==		404 405 000 55
Fund Balances, September 1, 2021	(22,752.17)	81,492,033.88	14,554,772.30	-	431,465,898.82
Restatements (Note 14)	(00.750.47)	- 04 400 000 00	- 44 554 770 00	-	2.00
Fund Balances, September 1, 2021, as Restated Appropriations Lapsed	(22,752.17)	81,492,033.88	14,554,772.30	-	431,465,900.82 (1,565,795.18)
The formation and the second and the					(.,

Texas Parks and Wildlife Department (802) EXHIBIT C-1 - COMBINING BALANCE SHEET – DEBT SERVICE FUNDS August 31, 2022

TEXAS PARKS DEVELOPMENT BONDS INTEREST AND SINKING **FUND**

TOTALS (EXHIBIT I)

	(0409)	2022
ASSETS		
Current Assets:		
Cash and Cash Equivalents		_
Cash in State Treasury	\$ 369.19	
Total Current Assets	369.19	369.19
Total Non-Current Assets		-
TOTAL ASSETS	\$ 369.19	\$ 369.19
DEFERRED OUTFLOWS OF RESOURCES Deferred Outflows of Resources		
TOTAL DEFERRED OUTFLOWS OF RESOURCES		-
LIABILITIES, DEFERRED INFLOWS OF RESOURCES AND FUND BALANCES		
Total Current Liabilities	\$ -	\$ -
Total Non-Current Liabilities	-	-
TOTAL LIABILITIES	-	-
DEFERRED INFLOWS OF RESOURCES		
Deferred Inflows of Resources		
TOTAL DEFERRED INFLOWS OF RESOURCES	-	-
Fund Balances (Deficits): Restricted	369.19	369.19
Total Fund Balances	369.19	369.19

TOTAL LIABILITIES, DEFERRED INFLOWS OF RESOURCES AND FUND BALANCES	\$ 369.19	\$ 369.19

Texas Parks and Wildlife Department (802) EXHIBIT C-2 - COMBINING STATEMENT OF REVENUES, EXPENDITURES AND CHANGES IN FUND BALANCES - Debt Service Funds For the fiscal year ended August 31, 2022

, , ,		
	TEXAS PARKS DEVELOPMENT BONDS INTEREST AND SINKING FUND (0409)	TOTALS (EXHIBIT II) 2022
REVENUES		
Interest, Dividend and Other Income (GR)	\$ 1.60	\$ 1.60
TOTAL REVENUES	1.60	1.60
EXPENDITURES		
TOTAL EXPENDITURES		
Excess (Deficiency) of Revenues Over (Under) Expenditures	1.60	1.60
OTHER FINANCING SOURCES (USES)		
TOTAL OTHER FINANCING SOURCES (USES)	-	•
SPECIAL ITEMS		
Proceeds from Sale of Park Land		
EXTRAORDINARY ITEMS		
Natural Disaster		-
Net Change in Fund Balances	1.60	1.60
FUND FINANCIAL STATEMENT - FUND BALANCES		
Fund Balances, September 1, 2021	367.59	367.59
Restatements (Note 14) Fund Balances, September 1, 2021, as Restated	367.59	367.59
Appropriations Lapsed		
FUND BALANCES, AUGUST 31, 2022	\$ 369.19	\$ 369.19

Texas Parks and Wildlife Department (802) EXHIBIT D-1 - COMBINING BALANCE SHEET - Capital Projects Funds August 31, 2022

Total Current Assets - 37, Total Non-Current Assets - \$ 37, TOTAL ASSETS \$ - \$ 37, DEFERRED OUTFLOWS OF RESOURCES Deferred Outflows of Resources - TOTAL DEFERRED OUTFLOWS OF RESOURCES - S LIABILITIES, DEFERRED INFLOWS OF RESOURCES AND FUND BALANCES Liabilities Current Liabilities: Payables from: Accounts \$ - \$ 37, Total Current Liabilities - 37, Total Non-Current Liabilities - 37,		T.P.F.A. G.O. COMMERCIAL PAPER SERIES 2008 TPWD PROJECT 1B FUND (7647)	T.P.F.A. G.O. COMMERCIAL PAPER SERIES 2008 TPWD PROJECT 1C FUND (7654)
Due From Other Agencies \$. \$. 37, Total Non-Current Assets	ASSETS		
TOTAL ASSETS \$ - \$ 37, DEFERRED OUTFLOWS OF RESOURCES Deferred Outflows of Resources - TOTAL DEFERRED OUTFLOWS OF RESOURCES Liabilities, Current Liabilities: Payables from: Accounts \$ - \$ 37, Total Current Liabilities - 37, Total Non-Current Liabilities DEFERRED INFLOWS OF RESOURCES Deferred Inflows of Resources - 37, Total Non-Current Liabilities - 37, DEFERRED INFLOWS OF RESOURCES Deferred Inflows of Resources TOTAL LIABILITIES - 37, DEFERRED INFLOWS OF RESOURCES Deferred Inflows of Resources Fund Balances (Deficits): Nonspendable Restricted Committed Assigned Unassigned		\$ -	\$ 37,551.18
DEFERRED OUTFLOWS OF RESOURCES Deferred Outflows of Resources TOTAL DEFERRED OUTFLOWS OF RESOURCES LIABILITIES, DEFERRED INFLOWS OF RESOURCES AND FUND BALANCES Liabilities Current Liabilities: Payables from: Accounts S 1 Total Current Liabilities Total Current Liabilities TOTAL LIABILITIES 37, Total Non-Current Liabilities DEFERRED INFLOWS OF RESOURCES Deferred Inflows of Resources Deferred Inflows of Resources Fund Balances (Deficits): Nonspendable Restricted Restricted Committed Assigned Unassigned	Total Current Assets	-	37,551.18
DEFERRED OUTFLOWS OF RESOURCES Deferred Outflows of Resources - TOTAL DEFERRED OUTFLOWS OF RESOURCES - LIABILITIES, DEFERRED INFLOWS OF RESOURCES AND FUND BALANCES Liabilities Current Liabilities: Payables from: Accounts \$ - \$ 37, Total Current Liabilities - TOTAL LIABILITIES - 37, DEFERRED INFLOWS OF RESOURCES Deferred Inflows of Resources - TOTAL DEFERRED INFLOWS OF RESOURCES Fund Balances (Deficits): Nonspendable Restricted - Committed - Saigned - Committed - Saigned - Committed - Saigned - Committed - Co	Total Non-Current Assets	-	-
Deferred Outflows of Resources	TOTAL ASSETS	\$ -	\$ 37,551.18
LIABILITIES, DEFERRED INFLOWS OF RESOURCES AND FUND BALANCES Liabilities Current Liabilities: Payables from: Accounts \$ - \$ 37, Total Current Liabilities - 37, Total Non-Current Liabilities - 37, TOTAL LIABILITIES - 37, DEFERRED INFLOWS OF RESOURCES Deferred Inflows of Resources - TOTAL DEFERRED INFLOWS OF RESOURCES Fund Balances (Deficits): Nonspendable - Restricted - Committed - Sessioned - Committed -		-	
Liabilities Current Liabilities: Payables from: Accounts \$ - \$ 37, Total Current Liabilities - 37, Total Non-Current Liabilities - 37, TOTAL LIABILITIES - 37, DEFERRED INFLOWS OF RESOURCES Deferred Inflows of Resources - 5 TOTAL DEFERRED INFLOWS OF RESOURCES Fund Balances (Deficits): Nonspendable - 5 Restricted - 7 Committed - 7 Assigned - 7 Invasigned - 1	TOTAL DEFERRED OUTFLOWS OF RESOURCES	-	
Total Current Liabilities - 37, Total Non-Current Liabilities - 37, TOTAL LIABILITIES - 37, DEFERRED INFLOWS OF RESOURCES Deferred Inflows of Resources - 5 TOTAL DEFERRED INFLOWS OF RESOURCES - 5 Fund Balances (Deficits): Nonspendable - 5 Restricted - 7 Committed - 7 Assigned - 7 Unassigned - 7 Institute - 7 Institu	Liabilities Current Liabilities: Payables from:	\$ -	\$ 37,551.18
TOTAL LIABILITIES - 37, DEFERRED INFLOWS OF RESOURCES Deferred Inflows of Resources		-	37,551.18
DEFERRED INFLOWS OF RESOURCES Deferred Inflows of Resources TOTAL DEFERRED INFLOWS OF RESOURCES Fund Balances (Deficits): Nonspendable	Total Non-Current Liabilities		
Deferred Inflows of Resources TOTAL DEFERRED INFLOWS OF RESOURCES Fund Balances (Deficits): Nonspendable	TOTAL LIABILITIES		37,551.18
Fund Balances (Deficits): - Nonspendable - Restricted - Committed - Assigned - Unassigned -		_	_
Nonspendable - Restricted - Committed - Assigned - Unassigned -	TOTAL DEFERRED INFLOWS OF RESOURCES	-	
Total Fund Balances -	Nonspendable Restricted Committed Assigned	- - - -	: : : :
	Total Fund Balances		
TOTAL LIABILITIES, DEFERRED INFLOWS OF RESOURCES AND FUND BALANCES \$ - \$ 37,	TOTAL LIABILITIES, DEFERRED INFLOWS OF RESOURCES AND FUND BALANCES	-	\$ 37,551.18

Texas Parks and Wildlife Department (802) EXHIBIT D-1 - COMBINING BALANCE SHEET - Capital Projects Funds August 31, 2022

	G.O. COMI SEI TPWD PRO	T.P.F.A. MERCIAL PAPER RIES 2008 OJECT 1D FUND (7659)		TOTALS (EXHIBIT I) 2022
ASSETS				
Current Assets: Due From Other Agencies	\$	12,033.49	\$	49,584.67
Total Current Assets		12,033.49		49,584.67
Total Non-Current Assets		-		
TOTAL ASSETS	\$	12,033.49	\$	49,584.67
DEFERRED OUTFLOWS OF RESOURCES Deferred Outflows of Resources		-		-
TOTAL DEFERRED OUTFLOWS OF RESOURCES		-		•
LIABILITIES, DEFERRED INFLOWS OF RESOURCES AND FUND BALANCES Liabilities Current Liabilities: Payables from: Accounts	¢	40.000.40	•	49,584.67
Accounts Total Current Liabilities	\$	12,033.49 12,033.49	3	49,584.67
Total Non-Current Liabilities		-		-
TOTAL LIABILITIES	-	12,033.49		49,584.67
DEFERRED INFLOWS OF RESOURCES Deferred Inflows of Resources		_		-
TOTAL DEFERRED INFLOWS OF RESOURCES		-		-
Fund Balances (Deficits): Nonspendable Restricted Committed Assigned Unassigned		- - - - -		- - - - -
Total Fund Balances		-		-
TOTAL LIABILITIES, DEFERRED INFLOWS OF RESOURCES AND FUND BALANCES	\$	12,033.49	\$	49,584.67

Texas Parks and Wildlife Department (802) EXHIBIT D-2 - COMBINING STATEMENT OF REVENUES, EXPENDITURES AND CHANGES IN FUND BALANCES - Capital Projects Funds For the fiscal year ended August 31, 2022

	T.P.F.A. G.O. COMMERCIAL PAPER SERIES 2008 TPWD PROJECT 1B FUND (7647)	T.P.F.A. G.O. COMMERCIAL PAPER SERIES 2008 TPWD PROJECT 1C FUND (7654)
REVENUES		
TOTAL REVENUES	-	\$ -
EXPENDITURES Professional Fees and Services Travel Materials and Supplies Repairs and Maintenance Printing and Reproduction Other Expenditures Capital Outlay	- - - - - -	408,354.91 426.63 45,975.02 - - 58,883.13 552,940.63
TOTAL EXPENDITURES		1,066,580.32
Excess (Deficiency) of Revenues Over (Under) Expenditures OTHER FINANCING SOURCES (USES) Transfers-In	<u>-</u>	(1,066,580.32) 1,161,984.05
Transfers-Out	-	(95,403.73) 1,066,580.32
SPECIAL ITEMS Proceeds from Sale of Park Land EXTRAORDINARY ITEMS		-
Natural Disaster Net Change in Fund Balances	-	<u>-</u>
FUND FINANCIAL STATEMENT - FUND BALANCES Fund Balances, September 1, 2021 Restatements (Note 14) Fund Balances, September 1, 2021, as Restated Appropriations Lapsed		<u> </u>
FUND BALANCES, AUGUST 31, 2022	-	\$ -

Texas Parks and Wildlife Department (802) EXHIBIT D-2 - COMBINING STATEMENT OF REVENUES, EXPENDITURES AND CHANGES IN FUND BALANCES - Capital Projects Funds For the fiscal year ended August 31, 2022

	T.P.F.A. G.O. COMMERCIAL PAPER SERIES 2008 TPWD PROJECT 1D FUND (7659)	TOTALS (EXHIBIT II) 2022
REVENUES		
TOTAL REVENUES	\$ -	\$ -
EXPENDITURES Professional Fees and Services Travel Materials and Supplies Repairs and Maintenance Printing and Reproduction Other Expenditures Capital Outlay TOTAL EXPENDITURES	105,866.24 778.12 8,916.61 15,854.80 33.63 60,318.86 1,253,008.45	514,221.15 1,204.75 54,891.63 15,854.80 33.63 119,201.99 1,805,949.08 2,511,357.03
Excess (Deficiency) of Revenues Over (Under) Expenditures OTHER FINANCING SOURCES (USES) Transfers-In Transfers-Out	(1,444,776.71) 1,444,776.71	(2,511,357.03) 2,606,760.76 (95,403.73)
TOTAL OTHER FINANCING SOURCES (USES)	1,444,776.71	2,511,357.03
SPECIAL ITEMS Proceeds from Sale of Park Land EXTRAORDINARY ITEMS Natural Disaster Net Change in Fund Balances FUND FINANCIAL STATEMENT - FUND BALANCES Fund Balances, September 1, 2021 Restatements (Note 14) Fund Balances, September 1, 2021, as Restated	- - - - - - -	- - - - - - -
Appropriations Lapsed FUND BALANCES, AUGUST 31, 2022	- \$ -	<u>-</u>

Texas Parks and Wildlife Department (802) EXHIBIT E-1 - COMBINING BALANCE SHEET - Permanent Funds August 31, 2022

STATE PARKS ENDOWMENT TRUST ACCOUNT


TOTALS (EXHIBIT I)

	TRUST ACCOUNT (0885)		(EXHIBIT I) 2022	
ASSETS				
Current Assets:				
Cash and Cash Equivalents				
Cash in State Treasury	\$	419,881.83	\$ 419,881.83	
Total Current Assets		419,881.83	419,881.83	
Total Non-Current Assets		-	-	
TOTAL ASSETS	\$	419,881.83	\$ 419,881.83	
DEFERRED OUTFLOWS OF RESOURCES				
Deferred Outflows of Resources				
TOTAL DEFERRED OUTFLOWS OF RESOURCES			-	
LIABILITIES, DEFERRED INFLOWS OF RESOURCES AND FUND BALANCES				
Total Current Liabilities	\$	-	\$ -	
Total Non-Current Liabilities		-	-	
TOTAL LIABILITIES		-	-	
DEFERRED INFLOWS OF RESOURCES	_	_		
Deferred Inflows of Resources		-	<u>-</u>	
TOTAL DEFERRED INFLOWS OF RESOURCES		-	-	
Fund Balances (Deficits):				
Nonspendable		287,277.24	287,277.24	
Restricted		132,604.59	132,604.59	
Committed		-	-	
Assigned		-	-	
Unassigned			<u>-</u>	
Total Fund Balances		419,881.83	419,881.83	
TOTAL LIABILITIES, DEFERRED INFLOWS OF RESOURCES AND FUND BALANCES	\$	419,881.83	\$ 419,881.83	

Texas Parks and Wildlife Department (802) EXHIBIT E-2 - COMBINING STATEMENT OF REVENUES, EXPENDITURES AND CHANGES IN FUND BALANCES - Permanent Funds

For the fiscal year ended August 31, 2022

	EI	TATE PARKS NDOWMENT IST ACCOUNT (0885)	TOTALS (EXHIBIT II) 2022
REVENUES			
Interest, Dividend and Other Income (GR)	\$	2,022.34	
TOTAL REVENUES		2,022.34	2,022.34
EXPENDITURES			
TOTAL EXPENDITURES			-
Excess (Deficiency) of Revenues Over (Under) Expenditures		2,022.34	2,022.34
OTHER FINANCING SOURCES (USES)			
TOTAL OTHER FINANCING SOURCES (USES)		-	-
SPECIAL ITEMS Proceeds from Sale of Park Land		-	
EXTRAORDINARY ITEMS			
Natural Disaster Net Change in Fund Balances		2,022.34	2,022.34
· ·		2,022.54	2,022.54
FUND FINANCIAL STATEMENT - FUND BALANCES			
Fund Balances, September 1, 2021 Restatements (Note 14)		417,859.49	417,859.49
Fund Balances, September 1, 2021, as Restated Appropriations Lapsed		417,859.49	417,859.49
FUND BALANCES, AUGUST 31, 2022	\$	419,881.83	\$ 419,881.83



Notes to the Financial Statements



NOTE 1: Summary of Significant Accounting Policies

Entity

The accompanying financial statements reflect the financial position of the Texas Parks and Wildlife Department (TPWD). TPWD is an agency of the State of Texas, and its financial records comply with state statutes and regulations. This includes compliance with the Texas Comptroller of Public Accounts' *Reporting Requirements - Annual Financial Reports of State Agencies and Universities*.

TPWD, established by the Legislature in 1963 by merging the State Parks Board and the Game and Fish Commission, operates under the Parks and Wildlife Code. Policy direction is provided by the Texas Parks and Wildlife Commission. An Executive Director, appointed by the Commission, directs the administration of TPWD.

TPWD's primary functions are management and conservation of the state's natural and cultural resources, provision of outdoor recreational opportunities, conservation education and outreach, and cultural/historical interpretation. To this end, TPWD:

- Operates and maintains a system of public lands including wildlife management areas, fish hatcheries, and state parks, historic sites, and natural areas.
- Serves as the state agency with primary responsibility for conserving, protecting and enhancing the state's fish and wildlife resources. In fulfilling these responsibilities, TPWD monitors and assesses habitats, provides technical assistance to landowners, surveys fish and game/nongame populations, conducts research and demonstration projects, and stocks inland and coastal waters with game fish.
- Regulates and enforces commercial and recreational fishing, hunting, boating, water safety and nongame laws in the state as well as the Texas Parks and Wildlife Code, the Penal Code, the Water Code and the Antiquities Code.
- Monitors, conserves and enhances aquatic and wildlife habitat, including the quality and quantity of rivers, streams, lakes, coastal marshes, bays, beaches and gulf waters. By statute, TPWD coordinates much of this activity with other state and federal agencies.
- Informs and educates the public regarding laws and rules regulating fish, game/nongame wildlife and environmental habitats, boating safety, firearm safety for hunters, fish and wildlife conservation and outdoor recreation in general.
- Provides direct matching grants to local political subdivisions and non-profit entities for planning, acquisition or development of local parks, indoor and outdoor recreational facilities, and for recreation, conservation and education programs for underserved populations.

Due to statewide requirements embedded in Governmental Accounting Standards Board Statement No. 34, *Basic Financial Statements – and Management's Discussion and Analysis – for State and Local Governments*, the Comptroller of Public Accounts does not require the accompanying annual financial report to comply with all the requirements in this statement. The financial report will be considered for audit by the State Auditor as part of the audit of the State of Texas *Comprehensive Annual Financial Report (CAFR)*; therefore, an opinion has not been expressed on the financial statements and related information contained in this report.

Blended and Discretely Presented Component Units:

No blended or discretely presented component units have been identified.

NOTE 1: Summary of Significant Accounting Policies (Continued)

Fund Structure

The accompanying financial statements are presented on the basis of funds, each of which is considered a separate accounting entity. The operations of each fund are accounted for with a separate set of self-balancing accounts that comprise its assets, liabilities, revenues, expenditures and fund balances/net position. These accounts are segregated for the purpose of carrying on specific activities or attaining certain objectives in accordance with special regulations, restrictions, or limitations.

Governmental Fund Types & Government-wide Adjustment Fund Types

General and administrative operations of TPWD are financed from general revenue, debt service, capital project and permanent funds. General revenue funds serve as the general operating funds of the agency used to account for most of the agency's general activities. Debt service funds are used to account for and report financial resources that are restricted, committed or assigned to expenditure for principal and interest payments. Capital projects funds are used to account for and report financial resources that are restricted, committed or assigned to expenditure for capital outlays, including the acquisition or construction of capital facilities and other capital assets. Permanent funds are used to report resources legally restricted to the extent that only earnings, and not principal, may be used for purposes that support the agency's programs.

General Revenue Funds (GAAP Fund Type 01):

<u>General Revenue Fund (Fund 0001)</u> – Is the principle operating fund used to account for all financial resources of the state except those required to be accounted for in another fund.

<u>Game, Fish and Water Safety (Fund 0009)</u> - To receive revenues from: licenses, stamps, fees, permits and fines involving the laws and duties regarding game and fish; sales of marl, sand, shell, gravel and mud shell; oyster bed rentals and permits; federal funds received under chapter 77; sale of property purchased from this account; titling and licensing registration fees; fines/penalties for violation of laws pertaining to wildlife protection and conservation; sale of rough fish, seized pelts; sale or lease of grazing rights; and other sources as provided by law. To be used for administration/enforcement of game, fish, and water safety laws, wildlife management, expansion/development, research, boat ramps and other uses provided by law.

State Parks (Fund 0064) - To receive the revenue from grants or operation of concessions in state parks or fishing publications on state parks, state historic sites, or state scientific areas; fines and penalties; permit application fees; allocation from sporting goods tax revenues; and revenue from other sources provided by law. TPWD may also deposit to the credit of the state parks account all revenue, less allowable costs, from the following sources: (1) private contributions, grants, and donations received for state parks-related purposes; and (2) federal funds received for state parks-related purposes. This account is not earmarked or dedicated for a specific purpose; however, the Legislature has followed the practice of appropriating money in the account for the maintenance and improvement of State Parks.

NOTE 1: Summary of Significant Accounting Policies (Continued)

<u>Federal Land and Water Conservation (Fund 0223)</u> - To receive from federal government and/or any other source for paying cost of planning, acquisition, operation and development of outdoor recreation resources and administrative expenses incident to projects or programs under the scope of "Land and Water Conservation Act of 1965" (Public Law 88-578).

<u>Coronavirus Relief Fund (Fund 0325)</u> - Established outside the General Revenue Fund to receive Texas' share of federal money appropriated under various federal legislation related to the coronavirus pandemic. Federal legislation includes, but is not limited to:

- (a) HR 6074: Coronavirus Preparedness and Response Supplemental Appropriations Act, 2020 (Public Law 116-123)
- (b) HR 6201: Families First Coronavirus Response Act (FFCRA) (Public Law 116-127)
- (c) HR 748: Coronavirus Aid, Relief, and Economic Security (CARES) Act (Public Law 116-136)
- (d) HR 266: Paycheck Protection Program and Health Care Enhancement Act (Public Law 116-139)
- (e) HR 133: Coronavirus Response and Relief Supplemental Appropriations Act, 2021 (Public Law 116-260)
- (f) HR 1319: American Rescue Plan Act of 2021 (Public Law 117-2)

Amounts are to be used for purposes identified in the applicable legislation to provide aid in response to the COVID-19 outbreak.

<u>Texas Recreation and Parks (Fund 0467)</u> - To make assistance grants to political subdivisions, direct state matching grants to political subdivisions, and to acquire and develop state parks, recreational areas, open-space and natural areas. Grants may also be made for recreation, conservation, or education programs for underserved populations, including administrative costs. Grants are made only to a county or municipality with a population less than 500,000 or any other political subdivision that is not a county or municipality.

Non-Game and Endangered Species Conservation (Fund 0506) - To receive private contributions, grants, receipts from the sale of wildlife prints, decals and stamps, income from entrance fees, easements, mineral leases, grazing leases and sale of products from lands purchased from this account. The account may be used only for the following purposes:

- (1) dissemination of information pertaining to non-game and endangered species conservation, management, and values:
- (2) scientific investigation and survey of non-game and endangered species for better protection and conservation;
- (3) propagation, distribution, protection, and restoration of non-game and endangered species;
- (4) research and management of non-game and endangered species;
- (5) development of habitats for non-game and endangered species;
- (6) acquisition of habitats for non-game and endangered species; and
- (7) matching of funds available to TPWD.

<u>Lifetime License Endowment (Fund 0544)</u> - To receive money from lifetime hunting, fishing, combination licenses, private contributions, grants/donations and interest income. Money and interest may be used only to acquire, develop, manage and repair public hunting/fishing areas and to make capital purchases related to fisheries and wildlife resources. No expenditure shall be made from the principal. Account must retain a \$20 million balance and is invested based on commission rule.

NOTE 1: Summary of Significant Accounting Policies (Continued)

<u>Economic Stabilization Fund (Fund 0599)</u> - Revenue to the fund consists of transfers from General Revenue Fund 0001 of:

- (1) At least one-half of an amount equal to 75 percent of oil production and natural gas production tax revenues in any fiscal year that exceeds fiscal 1987 collections.
- (2) One-half of any unencumbered General Revenue surplus at the end of each biennium.

Fund may include any other money appropriated to the fund by the legislature. Fund may be used to eliminate temporary cash deficiency in Fund (0001). Legislature may appropriate the fund for any purpose if two-thirds vote of members present in each house is received.

The Constitution caps the maximum balance at an amount not to exceed 10% of GR deposited during the previous biennium excluding investment income, interest income and amounts borrowed from special funds. A special committee of the Legislature determines and adopts a minimum balance for the fund.

The amount above the minimum balance is to be invested by the Comptroller's Office per Government Code 404.024(j) investment standards.

<u>Artificial Reef (Fund 0679)</u> - Used promote to manage artificial reefs or artificial reef systems, including siting, designing, constructing, and monitoring. Account consists of grants, donations, of money or materials, and other forms of assistance from private and public sources.

<u>License Plate Trust Fund (Fund 0802)</u> - Created in the treasury for deposit of specialty license plate fees and related revenue collected under Subchapter G, Transportation Code previously deposited in various General Revenue accounts. Also includes balances of specialty license plate General Revenue accounts for specialty license plate established under Subchapter G, Transportation Code. Dedicated balances and revenues are to be deposited into accounts within the fund to be used in accordance with their specific statutory purpose.

<u>Parks and Wildlife Conservation and Capital (Fund 5004)</u> - Created to receive credits under § 151.801, Tax Code after required allocations made and revenue bond proceeds issued under § 13.0045 for Parks and Wildlife facilities. Only to acquire and develop and maintain parks, fisheries and wildlife projects including:

Developing and improving land and facilities.

- (1) Debt service on certain park development bonds.
- (2) Local Park grants.
- (3) Partnerships to enhance conservation.
- (4) Operational and maintenance costs.
- (5) Matching money for federal grants.

<u>Large County and Municipal Recreation and Parks (Fund 5150)</u> - Account to receive a percentage credit from sporting goods taxes under § 151.801, Tax Code, other sources as required by law, private contributions, grants, donations and federal funds. To be used for grants to large counties and municipalities for the acquisition or development of indoor public recreation facilities.

NOTE 1: Summary of Significant Accounting Policies (Continued)

<u>Deferred Maintenance (Fund 5166)</u> - An account in General Revenue consisting of money appropriated, credited, or transferred at the direction of the legislature. For the repair of state buildings, increasing the efficiency of building operations, and addressing deferred maintenance issues.

Money coming to the fund (and interest earned on that money) from Parks and Wildlife funds and accounts subject to certain federal restrictions, are still subject to federal restrictions after transfer to GR Account 5166 and may only be used for managing the state's fish and wildlife resources.

Debt Service Funds (GAAP Fund Type 03):

<u>Texas Parks Development Bonds Interest and Sinking Fund (Fund 0409)</u> - To receive transfer receipts from funds provided by statute; to receive net receipts from entrance or gate fees, and investment receipts. To be used exclusively for the purpose of paying principal of, and interest on, the bonds as they mature and exchange and collection charges in connection therewith. May be invested in direct obligations to the United States Government.

Capital Project Funds (GAAP Fund Type 04):

<u>Capital Projects (Funds 7647, 7654 & 7659)</u> - Are used to account for general obligation and revenue bonds issued by the Texas Public Finance Authority. The purposes of these bonds are used for: critical infrastructure repair, maintenance, and other projects at State Parks, Wildlife Management Areas (WMAs) and hatcheries; funding for the Battleship TEXAS and statewide parks repairs; and statewide capital repairs and State Park weather related damages.

Permanent Funds (GAAP Fund Type 19):

<u>State Parks Endowment Trust Account (Fund 0885)</u> - To receive deposit of and income from permanent endowments held by the State Parks and Wildlife Department in trust for the sole purpose to benefit park(s) as identified by the grantee. The principal will be invested to provide permanent income in support of the specified park(s).

Capital Asset Adjustment Fund (GAAP Fund Type 11):

<u>Capital Assets Basis Conversion (Non-Cash) (Fund 9998)</u> - Is used to convert governmental fund types' capital assets from modified accrual to full accrual.

Long-Term Liabilities Adjustment Fund (GAAP Fund Type 12):

<u>Long Term Liabilities Basis Conversion (Non-Cash) (Fund 9997)</u> - Is used to convert governmental fund types' debt from modified accrual to full accrual.

Other Adjustments (GAAP Fund Type 21):

Other Adjustments (Non-Cash) (Fund 9996) – Is used to reconcile total governmental fund balances to net position of governmental activities in the statement of net position (modified to full accrual basis). Other Adjustments includes but is not limited to adjustments such as unearned revenue and prepaid items.

NOTE 1: Summary of Significant Accounting Policies (Continued)

Basis of Accounting

The basis of accounting determines when revenues and expenditures or expenses are recognized in the accounts reported in the financial statements. The accounting and financial reporting treatment applied to a fund is determined by its measurement focus.

Governmental fund types that build the fund financial statements are accounted for using the modified accrual basis of accounting. Under the modified accrual basis, revenues are recognized in the period in which they become both measurable and available to finance operations of the fiscal year or liquidate liabilities existing at fiscal year-end. The State of Texas considers receivables collected within sixty days after year-end to be available and recognizes them as revenues of the current year for fund financial statements prepared on the modified accrual basis. Expenditures and other uses of financial resources are recognized when their related liability is incurred.

Governmental adjustment fund types that will build the government-wide financial statements are accounted for using the full accrual method of accounting. The following activities are recognized in these fund types: capital assets, accumulated depreciation, unpaid employee compensable leave, long-term claims and judgments and pollution remediation obligations.

Budget and Budgetary Accounting

The budget is prepared biennially and represents appropriations authorized by the Legislature and approved by the Governor (the General Appropriations Act).

Encumbrance accounting is employed for budgetary control purposes. Unencumbered appropriations are generally subject to lapse 60 days after the end of the fiscal year for which they were appropriated unless the agency has authority to retain unexpended balances for use in future periods.

Assets, Liabilities, and Fund Balance/Net Position

Assets

<u>Cash:</u> Represents cash on hand, cash in bank and cash in state treasury on the balance sheet.

Receivables: Consist mainly of federal and accounts receivable as of the balance sheet date.

<u>Due from Other Agencies:</u> Accruals of reimbursements, transfers, federal/state grant pass-throughs and shared funds that are owed from other state agencies.

<u>Due from Other Funds:</u> Represents amounts that are owed from other funds within the agency.

<u>Inventories</u>: Inventories include both merchandise inventories on hand for sale and consumable inventories. The consumption method of accounting is used to account for inventories that appear in the governmental fund types. This method records inventory as it is purchased as an asset and defers the recognition of an expenditure until the fiscal year in which inventories are consumed.

NOTE 1: Summary of Significant Accounting Policies (Continued)

<u>Capital Assets:</u> Assets of a long-term character intended to be held or used by an agency (such as land, improvements to land, easements, buildings, building improvements, vehicles, machinery, equipment, works of art and historical treasures, infrastructure and all other tangible or intangible assets used in operations) that have initial useful lives extending beyond a single reporting period and that meet the reporting threshold are capitalized. The capitalization threshold and the estimated useful life vary depending on the asset type. These assets are capitalized at cost or, if purchased, at appraised fair value as of the date of acquisition. Purchases of assets by governmental funds are reported as expenditures. Depreciation is reported on all "exhaustible" assets. "Inexhaustible" assets (such as works of art and historical treasures) are not depreciated. Other depreciable assets are depreciated over the estimated useful life of the asset using the straight-line method.

Liabilities

<u>Payables</u>: Payables represent the short-term liability accounts reflecting amounts owed under a modified accrual or full accrual basis to private persons or organizations for goods and services received by an agency but for which the agency has not made payment.

- Accounts Payable Amounts owed for goods or services rendered or provided to the agency by Aug. 31, but for which the agency has not yet made payment.
- Payroll Payable represent the August salary payroll and related payroll costs.
- Other Payable reflects monies or collections held that are either unearned or being held in suspense temporarily, and are to be refunded, paid out or passed through at the direction of the owner and/or the trustee.

<u>Due to Other Agencies:</u> Accruals of reimbursements, transfers, federal/state grant pass-throughs and shared funds that are owed to other state agencies.

<u>Due to Other Funds:</u> Represents amounts that are owed to other funds within the agency.

<u>Unearned Revenues:</u> On the governmental fund financial statements, revenue not expected to be collected within 60 days is not available to liquidate the liabilities of the current fiscal year and is reported as unearned revenue. Unearned revenue also includes cash or other assets received prior to being earned. Typically represents fees/other receipts collected not legally due earned at a particular point in time.

<u>Deferred Inflows of Resources:</u> The government's net asset acquisition that is applicable to a future fiscal year.

Employees' Compensable Leave Balances: Represents the liability that becomes "due" upon the occurrence of relevant events such as resignations, retirements and uses of leave balances by covered employees. Liabilities are reported separately as either current or noncurrent in the statement of net position. These obligations are normally paid from the same funding source from which each employee's salary or wage compensation was paid. TPWD's Compensable Leave balances are disclosed in Note 5.

<u>Pollution Remediation Obligations:</u> A pollution remediation obligation is an obligation to address the current or potential detrimental effects of existing pollution by participating in pollution remediation activities. TPWD's Pollution Remediation Obligation balances are disclosed in Note 5.

NOTE 1: Summary of Significant Accounting Policies (Continued)

Fund Balance/Net Position

"Fund balance" is the difference between assets plus deferred outflows of resources and liabilities plus deferred inflows of resources on the governmental fund statements. "Net position" is the difference between assets plus deferred outflows of resources and liabilities plus deferred inflows of resources on the government-wide, proprietary and fiduciary fund statements.

When only unrestricted resources are available for use, it is TPWD's policy to use committed resources first, then unassigned resources.

Fund Balance Components:

TPWD's fund balances for governmental funds are classified as nonspendable, restricted, committed or unassigned in the fund financial statements:

- Nonspendable fund balance includes amounts not available to be spent because they are either (1) not in spendable form or (2) legally or contractually required to be maintained intact.
- Restricted fund balance includes those resources that have constraints placed on their use through external parties or by law through constitutional provisions.
- <u>Committed fund balance</u> can be used only for specific purposes pursuant to constraints imposed by a formal action of the Texas Legislature, the state's highest level of decision-making authority.
- <u>Unassigned fund balance</u> is the residual classification for the general fund. This classification represents fund balance that was not assigned to other funds and was not restricted, committed or assigned to specific purposes within the general fund.

A positive unassigned fund balance can only exist within the general fund. Deficit fund balances in a fund are reported as unassigned fund balance.

NOTE 1: Summary of Significant Accounting Policies (Concluded)

Net Position

"Net position" is the difference between assets plus deferred outflows of resources and liabilities plus deferred inflows of resources on the government-wide and fiduciary fund statements.

Net Position Components:

TPWD's net position in the basis conversion funds are classified as net investment in capital assets and unrestricted net position in the fund financial statements:

- <u>Net Investment in Capital Assets</u> Net investment in capital assets, consists of capital assets, net of
 accumulated depreciation and reduced by outstanding balances for bond, notes and other debt that are
 attributed to the acquisition, construction or improvement of those assets.
- <u>Unrestricted Net Position</u> Unrestricted net position consists of net resources that do not meet the definition of Net Investment in Capital Assets or Restricted Net Position. Unrestricted net position often has constraints on resources that are imposed by management but can be removed or modified.

Activities and Transactions

TPWD has the following types of transactions between funds or other agencies:

- 1. <u>Due To / Due From:</u> Accrual of reimbursements, transfers, federal/state grant pass-throughs and shared funds that are owed to or from other funds or other agencies. A 'due to' represent a liability and a 'due from' represent an asset on the balance sheet.
- 2. <u>Transfers</u>: Legally required transfers that are reported when incurred as "transfers in" by the recipient fund and as "transfers out" by the disbursing fund.
- 3. <u>Interagency Pass-Through Activity:</u> Pass-through activity refers to awards passed through to another agency where a prime recipient (agency) receives a grant directly from the awarding federal or state agency. Some awards allow those funds to be passed-through the prime recipient to a subrecipient. Interagency pass-through funds are categorized as federal or state, depending on whether a federal agency or a state agency provided the prime award funding. Interagency pass-through activity includes federal or state revenues or expenditures.
- 4. <u>Reimbursements:</u> Reimbursements are repayments from funds responsible for expenditures or expenses to funds that made the actual payment. Reimbursements of expenditures made by one fund for another that are recorded as expenditures in the reimbursing fund and as a reduction of expenditures in the reimbursed fund. Reimbursements are not displayed in the financial statements.

NOTE 2: Capital Assets

Revenue received from the sale of Surplus Property which was originally purchased with funds from the General Revenue Fund 0001 has been transferred to Unappropriated General Revenue in accordance with House Bill 7, Section 20. A summary of changes in Capital Assets for the year ended August 31, 2022, is presented below:

Governmental Activities	Balance 09/01/21	Adjustments	Completed CIP	Inc- Int'agy Trans	Dec-Int'agy	Additions	Deletions	Ending Balance	Balance 09/01/22	Difference
Non-depreciable/Non-amortizable										
BC N/D Land and Land Improvements	327,234,298.24	4,338.00	0.00	0.00	0.00	8,442,301.80	(15,500.00)	335,665,438.04	335,665,438.04	0.00
BC N/D Infrastructure	0.00	0.00	0.00	0.00	0.00	0.00	0.00	0.00	0.00	0.00
BC N/D Construction in Progress	146,994,670.68	(246,379.24)	(7,193,880.57)	0.00	0.00	48,217,922.70	0.00	187,772,333.57	187,772,333.57	0.00
BC N/D Other Tangible Capital Assets	42,685,231.08	0.00	0.00	0.00	0.00	0.00	0.00	42,685,231.08	42,685,231.08	0.00
BC N/D Land use Rights	928,357.25	600.00	0.00	0.00	0.00	0.00	0.00	928,957.25	928,957.25	0.00
BC N/D Other Intangible Capital Assets	0.00	0.00	0.00	0.00	0.00	0.00	0.00	0.00	0.00	0.00
Total Capital Assets Not Depr/Amrtz	517,842,557.25	(241,441.24)	(7,193,880.57)	0.00	0.00	56,660,224.50	(15,500.00)	567,051,959.94	567,051,959.94	0.00
Depreciable Assets										
BC Building and Building Imprvmnts	196,344,053.11	0.00	2,787,088.44	0.00	0.00	442,776.04	(235,471.33)	199,338,446.26	199,338,446.26	0.00
BC Infrastructure	133,017,163.17	0.00	0.00	0.00	0.00	0.00	0.00	133,017,163.17	133,017,163.17	0.00
BC Facilities and Other Improvements	83,084,335.83	0.00	4,406,792.13	0.00	0.00	180,853.38	0.00	87,671,981.34	87,671,981.34	0.00
BC Furniture and Equipment	63,119,981.86	264,768.14	0.00	0.00	(9,765.00)	7,892,175.42	(1,329,378.15)	69,937,782.27	69,937,782.27	0.00
BC Vehicles, Boats, and Aircraft	120,620,158.22	(190,657.69)	0.00	0.00	(1,146,004.98)	21,046,909.17	(8,968,132.44)	131,362,272.28	131,362,272.28	0.00
BC Other Capital Assets	784,458.34	0.00	0.00	0.00	0.00	18,600.00	(6,850.00)	796,208.34	796,208.34	0.00
Total Depreciable Assets	596,970,150.53	74,110.45	7,193,880.57	0.00	(1,155,769.98)	29,581,314.01	(10,539,831.92)	622,123,853.66	622,123,853.66	0.00
Accumulated Depreciation										
BC A/D Buildings and Improvements	(107,599,305.21)	0.00	0.00	0.00	0.00	(6,844,478.45)	164,936.34	(114,278,847.32)	(114,278,847.32)	0.00
BC A/D Infrastructure	(67,604,248.48)	0.00	0.00	0.00	0.00	(3,572,179.16)	0.00	(71,176,427.64)	(71,176,427.64)	0.00
BC A/D Facilities and Other	(55,759,243.34)	0.00	0.00	0.00	0.00	(2,512,655.22)	0.00	(58,271,898.56)	(58,271,898.56)	0.00
BC A/D Furniture and Equipment	(45,893,462.22)	7,111.57	0.00	0.00	9,765.00	(4,924,807.06)	1,313,867.51	(49,487,525.20)	(49,487,525.20)	0.00
BC A/D Vehicles, Boats, and Aircraft	(83,765,015.48)	12,121.49	0.00	0.00	947,013.61	(10,581,148.16)	8,415,195.86	(84,971,832.68)	(84,971,832.68)	0.00
BC A/D Other Capital Assets	(602,636.59)	0.00	0.00	0.00	0.00	(44,311.35)	1,386.18	(645,561.76)	(645,561.76)	0.00
Total Accumulated Depreciation	(361,223,911.32)	19,233.06	0.00	0.00	956,778.61	(28,479,579.40)	9,895,385.89	(378,832,093.16)	(378,832,093.16)	0.00

NOTE 2: Capital Assets (Concluded)

Governmental Activities	Balance 09/01/21	Adjustments	Completed CIP	Inc- Int'agy Trans	Dec-Int'agy	Additions	Deletions	Ending Balance	Balance 09/01/22	Difference
Amortizable Assets-Intangible										
BC Land use Rights	0.00	0.00	0.00	0.00	0.00	0.00	0.00	0.00	0.00	0.00
BC Computer Software	4,577,022.17	0.00	0.00	0.00	0.00	0.00	0.00	4,577,022.17	4,577,022.17	0.00
BC Other Capital Intangible Assets	0.00	0.00	0.00	0.00	0.00	0.00	0.00	0.00	0.00	0.00
Total Amortizable Assets-Intangible	4,577,022.17	0.00	0.00	0.00	0.00	0.00	0.00	4,577,022.17	4,577,022.17	0.00
Accumulated Amortization										
BC A/A Land use Rights	0.00	0.00	0.00	0.00	0.00	0.00	0.00	0.00	0.00	0.00
BC A/A Computer Software	(4,577,022.17)	0.00	0.00	0.00	0.00	0.00	0.00	(4,577,022.17)	(4,577,022.17)	0.00
BC A/A Other Intangible Capital Assets	0.00	0.00	0.00	0.00	0.00	0.00	0.00	0.00	0.00	0.00
Total Accumulated Amortization	(4,577,022.17)	0.00	0.00	0.00	0.00	0.00	0.00	(4,577,022.17)	(4,577,022.17)	0.00
Total Governmental Activities	753,588,796.46	(148,097.73)	0.00	0.00	(198,991.37)	57,761,959.11	(659,946.03)	810,343,720.44	810,343,720.44	0.00

On June 16, 2022, TPWD's small plane (Cessna N5285) crashed into Lady Bird Lake as a result of mechanical issues. The plane was operated by a single pilot; the forced landing resulted in no casualties, while the place sustained major damages. As required by the Federal Aviation Administration (FAA) and National Transportation Safety Board (NTSB) the crash was investigated by the Office of Accident Investigation and Prevention. Upon completion of the investigation the plane has been released back to the agency and stored at the Texas Department of Transportation (TxDOT) aviation hangar.

TPWD carries liability insurance coverage only. Cost associated with retrieving the plane from the lake and transporting it from and back to the TxDOT hanger will be claimed against the liability insurance in Fiscal Year 2023. No additional insurance recoveries for damages are expected to be received in the subsequent period.

Due to the extent of the damages, the plane has been deemed inoperable, damaged beyond repair and is considered an idle asset. At the end of Fiscal Year 2022 the Net Book Value of the plane is \$14,843.96 (Historical cost of \$902,118.00 less accumulated depreciation of (\$887,274.04)). The plane will be disposed in Fiscal Year 2023 through the surplus sale by the Texas Facilities Commission.

NOTE 3: Deposits, Investments and Repurchase Agreements

TPWD is authorized by statute to make investments following the "prudent person rule." There were no significant violations of legal provisions during the period.

Deposits of Cash in Bank

As of August 31, 2022, the carrying amount of deposits was \$208,823.40 as presented below.

Governmental Activities	
CASH IN BANK – CARRYING AMOUNT	\$ 208,823.40
Governmental Funds Current Assets Cash in Bank	\$ 208,823.40
Cash in Bank per AFR (Exhibit I)	\$ 208,823.40

These amounts consist of all cash in local banks and are included on the combined statement of net position as part of the "cash and cash equivalents" account.

As of August 31, 2022, the total **bank balance** was as follows:

Governmental Activities (Exhibit I) \$ 20

NOTE 4:	Short-Term Debt	Not Applicable	

NOTE 5: Long-Term Liabilities

Changes in Long-Term Liabilities

The following changes occurred in liabilities during the year ending August 31, 2022:

Governmental Activities	Balance 9/01/21	Additions	Reductions	Restatement / Adjustment	Balance 8/31/22	Amounts Due Within One Year	Amounts Due Thereafter
Employees' Compensable Leave	\$30,141,355.54	\$36,341,298.84	\$33,801,228.49	\$0.00	\$32,681,425.89	\$20,826,275.68	\$11,855,150.21
Pollution Remediation Obligations	\$92,000.00	\$723,874.56	\$805,874.56	\$0.00	\$10,000.00	\$10,000.00	\$0.00
Total Governmental Activities	\$30,233,355.54	\$37,065,173.40	\$34,607,103.05	\$0.00	\$32,691,425.89	\$20,836,275.68	\$11,855,150.21

Employees' Compensable Leave

A state employee is entitled to be paid for all unused vacation time accrued, in the event of the employee's resignation, dismissal, or separation from State employment, provided the employee has had continuous employment with the State for six months.

Expenditures for accumulated annual leave balances are recognized in the period paid or taken in governmental fund types. For these fund types, the liability for unpaid benefits is recorded in the Statement of Net Position. No liability is recorded for non-vesting accumulating rights to receive sick pay benefits. This obligation is usually paid from the same funding source(s) from which the employee's salary or wage compensation was paid.

Pollution Remediation Obligations (GASB 49)

TPWD is responsible for the cleanup and remediation of multiple polluted sites during fiscal year 2022 and is currently managing thirty-six active sites. Regulatory requirements established by federal and state law obligate TPWD to perform these pollution remediation activities. Actual contract and invoice costs were used to calculate the pollution remediation obligation liabilities. The pollution remediation activity is summarized below:

• TPWD has recognized \$10,000.00 in pollution remediation obligations related to asbestos and mold pollution clean-up requirements.

Realized recoveries are recognized as cash on the balance sheet and as revenues on the operating statement. No recoveries from insurance policies or third parties were received for any pollution remediation activities for fiscal year 2022.

NOTE 6: Bonded Indebtedness Not Applicable
--

NOTE 7: Derivative Instruments	Not Applicable	
--------------------------------	----------------	--

|--|--|

TEXAS PARKS AND WILDLIFE DEPARTMENT (802)

NOTE 9: Defined Benefit Pension Plans and Defined Contribution Plan Not Applicable

NOTE 10: De	ferred Compensation	Not Applicable
-------------	---------------------	----------------

TEXAS PARKS AND WILDLIFE DEPARTMENT (802)

NOTE 11: Postemployment Benefits Other Than Pensions Not Applicable

NOTE 12:	Interfund Activity and Transactions	Not Applicable
-----------------	-------------------------------------	----------------

TEXAS PARKS AND WILDLIFE DEPARTMENT (802)

NOTE 13: Continuance Subject to Review

Under the Texas Sunset Act, the Texas Parks and Wildlife Department (TPWD) will be abolished effective September 1, 2033, unless continued in existence by the 93rd Legislature as provided by the Act. If abolished, the agency may continue until September 1, 2034 to close out its operations.

NOTE 14: Adjustments to Fund Balances and Net Position

During fiscal year 2022, certain adjustments were made that required the restatement of fund balances or net position. The restatements are presented below:

	General Fund (Fund 0001)	Basis Conversion Capital Assets (Fund 9998)	Total
Fund Balance / Net Position Sept. 1, 2021	\$ 18,973,990.14	\$ 753,588,796.46	\$ 772,562,786.60
Current Year's Restatements	\$ 2.00	\$ (148,097.73)	\$ (148,095.73)
Fund Balance / Net Position Sept. 1, 2021 as Restated	\$ 18,973,992.14	\$ 753,440,698.73	\$ 772,414,690.87

The General Fund (Fund 0001) restatement is related to a prior year reversing entry caused by the implementation of GASB 84, *Fiduciary Activities*.

During fiscal year 2022, certain adjustments were made that required the restatement of fund balances or net position. The restatements are presented below:

- Prior Period expense for the Land Use Rights at Dundee State Fish Hatchery.
- Prior Period closing cost for the purchase of Big Lake Bottom WMA.
- Restatement of the beginning balance for several CIP projects because of the comprehensive review.
- The class code was corrected from 704 to 720 on forty-two (42) assets. The class correction moved respective assets from AFR category 5 "Vehicles, Boas and Aircraft" to AFR category 4 "Furniture and Equipment" necessitating a restatement to the beginning balance in each respective category. Additionally, because the useful life of the assets changed from 60 months to 84 months, the depreciation balances for AFR category 4 and were restated as applicable.

NOTE 15: Contingencies and Commitments

Contingencies

Unpaid Claims and Lawsuits

As of August 31, 2022, certain lawsuits were pending against TPWD. The lawsuits, which may present contingent liabilities, are displayed below.

Claimant/Plaintiff	Defendant Name	Type of Litigation	Damages Sought	Probability of Liability	Possible Loss	Description of Case
Ernest Trevino	TPWD	Section 1983 civil right violation allegation	Not specified	Reasonably Possible	Unknown	Citizen violation of civil rights.
Andrew Matej	TPWD	Employment - Discrimination	Between \$200,000 and \$1,000,000	Reasonably Possible	Unknown	Plaintiff, a former employee, alleges race and gender discrimination in relation to his termination.
John Rao	TPWD	Employment - Retaliation	Not specified	Reasonably Possible	\$5,000.00	Former game warden alleging retaliation and constructive termination.
Paul Rodriguez, Individually and as Next Friend for R.R. and I.R., Minor Children, and Walter Williams	TPWD	Motor Vehicle Accident	More than \$200,000.00 and less than \$1,000.000.00	Very Likely	\$196,000.00 plus approximately \$2,000.00 in guardian ad litem fees	Plaintiffs allege personal injuries due to motor vehicle accident with TPWD employee.
Scott McClain	Dustin Delgado and Michael Hansen (TPWD Game Wardens)	Section 1983 civil rights violation allegation	Not specified	Reasonably Possible	Unknown	Plaintiff alleges violation of his civil rights, false imprisonment, malicious prosecution, and civil conspiracy.
Brian Vasser	TPWD	Motor Vehicle accident	250,000- \$1,000,000	Reasonably Possible	Unknown	Plaintiff alleges personal injury resulting from a motor vehicle accident with TPWD game warden

NOTE 15: Contingencies and Commitments (Continued)

Claimant/Plaintiff	Defendant Name	Type of Litigation	Damages Sought	Probability of Liability	Possible Loss	Description of Case
Victor Gonzales	TPWD	Motor Vehicle Accident	Not specified	Not likely	Unknown	Plaintiffs alleges personal injury due to motor vehicle accident. His attorney has withdrawn based on client conflict.
Structural Concrete Systems, LLC	TPWD	Construction Contract Claim	\$250,000 - \$1,000,000	Probable	\$76,000 or less	Plaintiffs allege breach of contract on a construction contract at Inks Lake State Park
Mark Frayser	TPWD	Whistleblower claim/retaliation	Not specified	Reasonably Possible	Unknown	Plaintiff claims he was fired as a result of reporting bad acts by employees
RW Trophy Ranch, Ltd., and Robert Williams	TPWD, and John Silovsky	Takings	Not specified	Not likely	Unknown	Plaintiffs allege proposed herd plan for Chronic Wasting Disease positive deer breeding facility and threatened depopulation by TPWD is a taking.
Walter Frank Crowder	USDA- APHIS, TPWD, John Silovsky, and Mitch Lockwood	Takings	Not specified	Not likely	Unknown	Plaintiff alleges not receiving federal indemnity funds for deer depopulated by Plaintiff in a Chronic Wasting Disease positive deer breeding facility and for deer depopulated by TPWD in a DMP facility is a taking.

NOTE 15: Contingencies and Commitments (Concluded)

Federal Assistance

TPWD receives federal financial assistance for specific purposes that are subject to review or audit by the federal grantor agencies. Entitlement to this assistance is generally conditional upon compliance with the terms and conditions of grant agreements and applicable federal regulations, including the expenditure of assistance for allowable purposes. Such audits could lead to requests for reimbursements to grantor agencies for expenditures disallowed under the terms of the grant. Based on prior experience, management believes such disallowance (if any) will be immaterial.

Arbitrage

Rebatable arbitrage is defined by Internal Revenue Code, Section 148, as earnings on investments purchased with the gross proceeds of a bond issue in excess of the amount that would have been earned if the investment were invested at a yield equal to the yield on the bond issue. The rebatable arbitrage must be paid to the federal government.

The Texas Public Finance Authority (TPFA) was created in 1984 by an act of the Texas Legislature to provide financing for the construction or acquisition of facilities for State agencies through the issuance of general obligation and revenue bonds and revenue commercial paper. TPFA monitors all investments to restrict earnings to a yield less than the bond issue and, therefore, limit any arbitrage liability to the State. No liability is accrued until the end of a five-year period for the required payment or upon the maturity of the obligation. TPWD estimates that rebatable arbitrage liability (if any) will be immaterial to its overall financial conditions.

Commitments

Construction Commitments

As of August 31, 2022, TPWD had outstanding construction commitments of \$90,520,034.76 for facilities and other improvements, building replacements, maintenance and repairs and infrastructure and infrastructure maintenance and repairs.

NOTE 16: Subsequent Events

NOTE 17: Risk Management

TPWD is exposed to a variety of civil claims resulting from the performance of its duties. It is agency policy to periodically assess the proper combination of risk retention, insurance purchased through the State Office of Risk Management (SORM) and commercial insurance to cover losses to which it may be exposed.

RETENTION OF RISK

TPWD substantially assumes all risks associated with tort and liability claims due to the performance of its duties. TPWD's claims and judgments are mainly related to tort claims against the agency for property damage and personal injury arising from the operation of a motor-driven vehicle. TPWD is slowly transferring this risk to an automobile insurance policy purchased through SORM. As of August 31, 2021, this automobile insurance policy covered 171 of the Department's 2,500 vehicles.

INSURANCE POLICIES (SORM)

TPWD is exposed to a variety of risks including but not limited to property, automobile, public relations, builders risk, liability claims, tort claims, theft, damage to assets (boats, radios, radio towers, etc.), and business interruption (flood/fire/weather).

TPWD has purchased three lines of insurance through SORM: property, volunteer and automobile.

The Statewide Property Insurance Program is designed to provide State Agencies the ability to transfer the financial burden resulting from property damage and loss to agency assets. The property insurance program covers up to \$1,500,000,000 for any one occurrence for all perils; coverage is shared by all participants of the statewide program and is subject to sub limits as listed in the policy. Insured perils include Acts of God, theft of agency property, acts of terrorism and business interruptions.

The Statewide Volunteer Insurance Program was developed to provide excess personal liability, excess automobile liability and accident medical expense coverage for any designated or registered volunteer of Texas State Agencies.

The Statewide Automobile Insurance Program is designed to provide automobile liability and physical damage coverage to state agencies. The policy provides liability limits up to the Texas Tort Claims Act caps: \$250,000/\$500,000/\$100,000; and up to \$1 million when the Texas Tort Claims Act does not apply.

TPWD also elected to purchase 'physical damage' coverage on 59 state-owned motorized equipment. This may include but is not limited to: private passenger vehicles, buses, trailers, golf carts, tractors and other mobile equipment. The coverage pays for repair of the state-owned motorized equipment, or Actual Cash Value if the vehicle is totaled.

NOTE 17: Risk Management (Continued)

COMMERCIAL INSURANCE POLICIES

TPWD purchased general liability commercial insurance policies for prescribed burns, vessels and radio towers.

Prescribed burning is a management tool widely used by foresters, parks departments, range and wildlife managers, ranchers and other landowners to manage excessive natural fuels under very specific and safe conditions. The general liability policy covers losses associated with bodily injury or death or injury to or destruction of property resulting from a prescribed burn of up to \$1,000,000 for each occurrence.

The State Parks Division insures two mobile radio towers that are used during natural disaster events. The radio towers provide multiagency communication and are used across the state. The towers are valued at \$250,000/piece. The policy covers losses associated with wind, hail, earthquakes, and floods up to a \$500,000 limit.

The Law Enforcement Division purchased Hull and Protection/Indemnity insurance for the catamaran patrol vessel and the 6-meter rigid hull vessel. The catamaran vessel is used to respond to and patrol the Gulf of Mexico.

SURETY BONDS

TPWD has purchased a surety bond to act as a deputy of the Travis County Tax-Assessor Collector (TCTAC) for the purposes of registering TPWD-owned vehicles pursuant to Transportation Code Section 520.0071. This section of the code authorizes TCTAC to require a bond to perform that service. The surety bond will enable TCTAC to be compensated for any losses that occur due to mishandling of funds by TPWD. The maximum loss possible was calculated by considering the state portion of the inspection fees due annually to the county for an estimated 250 TPWD standard vehicles and 50 commercial vehicles, based on Travis County fee rates, though inspection fees vary slightly statewide. This estimate assumes higher numbers of vehicles being processed and fees being assessed than likely will occur.

WORKERS' COMPENSATION

SORM is charged by Chapter 412 of the Texas Labor Code to administer the self-insured government employee's workers' compensation insurance program for the State. Workers' compensation claims of state employees are filed with and determined by SORM.

The annual assessment amount imposed by SORM includes workers' compensation coverage for the agency's employees and the agency's portion of SORM's costs to administer the program. TPWD's annual assessment amount totaled \$793,411.01 for the fiscal year and were recorded as increases in current year expenditures.

PUBLIC ENTITY RISK POOL

TPWD is not involved in any risk pools with other government entities.

NOTE 17: Risk Management (Concluded)

CLAIMS AND JUDGMENTS

The agency's liabilities are reported when it is both probable that a loss has occurred, and the amount of that loss can be reasonably estimated. Liabilities are reevaluated periodically to consider current settlements, frequency of claims, past experience and economic factors. There were no significant reductions in insurance coverage in the past year and losses did not exceed funding arrangements during the past three years.

Changes in the balances of the agency's claims liabilities during fiscal year 2021 and 2022 were:

	Claims and Judgements				
	Beginning Balance	Increases	Decreases	Ending B	alance
2022	\$ 0.00	\$ 179,671.75	\$ 179,671.75	\$	0.00
2021	\$ 25,487.32	\$ 793,677.81	\$ 819,165.13	\$	0.00

The year-over-year decrease in claims and judgments is the result of fewer property and personal injury claims from motor vehicle accidents. There was also a decrease in miscellaneous claims paid during fiscal year 2022. For additional information, please see the agency's Retention of Risk disclosure above.

NOTE 18: Management's Discussion and Analysis (MD&A) Not A	Applicable
--	------------

NOTE 19: The Financial Reporting Entity

Related Organizations:

Texas Parks and Wildlife Foundation

The Parks and Wildlife Foundation of Texas d/b/a the Texas Parks and Wildlife Foundation is a 501(c)(3) nonprofit corporation organized in 1991 pursuant to the laws of the State of Texas to provide support for the efforts of TPWD. TPWD's board chairman can appoint a majority of the board members of the Texas Parks and Wildlife Foundation. Pursuant to Texas Parks and Wildlife Code, Section 11.205, the Texas Parks and Wildlife Foundation has been designated as the official nonprofit partner of TPWD.

Operation Game Thief

The Operation Game Thief Committee is a nonprofit corporation organized under the laws of the state of Texas and exempt from federal income taxation pursuant to §501(c)(3) of the Internal Revenue Code. TPWD's Executive Director appoints the 11 members of the Operation Game Thief Committee "to administer the operation game thief fund and make reward payments and death benefit payments from that fund." Tex. Parks & Wild. Code §12.202(a). The Operation Game Thief fund is a special fund held outside the treasury and "may be used only for the maintenance of that fund, promotion of the operation game thief program through advertisement and marketing, the development, acquisition, and implementation of technological advancements to facilitate the apprehension and prosecution of persons who violate laws of this state intended to protect the state's natural or cultural resources or the public safety of persons using those natural and cultural resources, and payment of rewards and death benefits" authorized by the Texas Parks and Wildlife Code. Tex. Parks & Wild. Code §12.201.

NOTE 20:	Stewardship, Compliance and Accountability	Not Applicable
----------	--	----------------

TEXAS PARKS AND WILDLIFE DEPARTMENT (802)

NOTE 21: Not Applicable

NOTE 22: Donor Restricted Endowments

The net appreciation (cumulative and unexpended) on donor-restricted endowments presented below is available for authorization and expenditure by TPWD. TPWD is a designated trustee pursuant to the Texas Uniform Principal and Income Act, Texas Property Code, §§111.004 and §§116.201. As a Trustee, TPWD is responsible for proper administration of certain funds contained within the State Parks Endowment Trust Account.

Endowment interest earnings are authorized for expenditure by Falcon State Park as outlined in the trust agreement to be used exclusively by the park for natural resource protection, habitat protection, habitat enhancement and habitat acquisition in the park.

Endowment interest earnings are authorized for expenditure by the Lyndon B. Johnson State Historical Park consistent with the Texas Uniform Principal and Income Act, Texas Property Code, §§116.201 in that 100% of interest earnings may be used for all other ordinary expenses incurred in connection with the administration, management, or preservation of trust property. A minimum of 20% of the funds received by the State Historical Park becomes part of the corpus while the remaining 80% shall be used for exhibit renovations, interpretive functions and general park operations.

Donor Restricted Endowments	Amounts of Net Appreciation*	Reported in Net Position
True Endowments	\$2,013.55	Restricted for Expendable
Term Endowments	\$130,591.04	Restricted for Expendable
TOTAL:	\$132,604.59	

^{*}There was a positive fair value adjustment totaling \$2,022.34 for fiscal year 2022.

Changes from Prior Year Balances

Endowment Funds	Increase/(Decrease)	Reason for Change			
Expendable Balances:					
True Endowments	\$1,213.81	Restricted Interest Income			
Term Endowments	\$808.53	Restricted Interest Income			
Non-Expendable Balances:					
True Endowments	\$0				
Term Endowments	\$0				

NOTE 23:	Extraordinary and Special Items	Not Applicable	

NOTE 24:	Disaggregation of Receivable and Payable Balances	Not Applicable
----------	---	----------------

|--|

NOTE 26: Segment Information

NOTE 27:	Service Concession Arrangements	Not Applicable	
----------	---------------------------------	----------------	--

NOTE 28: Deferred Outflows of Resources and Deferred Inflows of Resources

As of August 31, 2022, TPWD reported deferred inflows of resources in the Statement of Net Position as presented in the table below:

Governmental Funds	Deferred Outflows of Resources	Deferred Inflows of Resources
Revenue Earned but Not Available	\$0.00	\$265,785.70
Total Governmental Funds	\$0.00	\$265,785.70

Civil Restitution:

In addition to the criminal penalty for hunting and fishing violations, the department will seek the civil recovery value for the loss or damage to wildlife resources. Deferred inflows of \$265,785.70 reported in the governmental funds were related to civil restitution fines earned as of August 31, 2022, but not available within 60 days of year end.

NOTE 29: 1	Troubled Debt Restructuring	Not Applicable
------------	-----------------------------	----------------

NOTE 30:	Non-Exchange Financial Guarantees	Not Applicable	
----------	-----------------------------------	----------------	--

s Not Applicable	Tax Abatements	NOTE 31:
3 Not Applicable	rux Abutements	NO12 31.

TEXAS PARKS AND WILDLIFE DEPARTMENT (802)

NOTE 32: Governmental Fund Balances

Governmental Accounting Standards Board (GASB) Statement 54 establishes financial reporting standards for fund balances. Each fund type defaults to a specific fund balance classification at year end.

TPWD has the following restrictions/covenants causing fund balances to be classified other than their default classification:

GAAP		GASB 54			
Fund	Fund	Class	Amount	Citation	Comments
0009	0917	Restricted	\$42,200,123.73	50 CFR 80.4 - Diversion of license fees	Hunting and Fishing Licenses, restrictions are externally imposed by federal government agencies.
0009	0918	Restricted	\$17,271,178.22	50 CFR 80.4 - Diversion of license fees	Hunting and Fishing Licenses, restrictions are externally imposed by federal government agencies.
0009	0920	Restricted	\$18,059,415.86	50 CFR 80.4 - Diversion of license fees	Hunting and Fishing Licenses, restrictions are externally imposed by federal government agencies.
0009	0921	Restricted	\$1,489,707.06	50 CFR 80.4 - Diversion of license fees	Hunting and Fishing Licenses, restrictions are externally imposed by federal government agencies.
0009	0924	Restricted	\$2,259,257.32	General Appropriations Act, H.B. 1824	Shell, Sand, & Gravel for Fish Hatcheries, restrictions are imposed by the legislature.
0009	0926	Restricted	\$1,285,487.30	General Appropriations Act, S.B. 932	Oyster Shell Recovery & Replacement, restrictions are imposed by the legislature.
0009	0927	Restricted	\$278,518.20	General Appropriations Act, H. B. 51	Oyster License Buyback, restrictions are imposed by the legislature.

TEXAS PARKS AND WILDLIFE DEPARTMENT (802)

NOTE 32: Governmental Fund Balances (Continued)

GAAP Fund	Fund	GASB 54 Class	Amount	Citation	Comments
0009	0928	Restricted	\$2,100,013.93	General Appropriations Act, H. B. 1724	Commercial License Buyback, restrictions are imposed by the legislature.
0009	0929	Restricted	\$3,070.00	General Appropriations Act, H. B. 1300	Oyster Mariculture, restrictions are imposed by the legislature.
0009	0930	Restricted	\$70,538,743.09	50 CFR 80.4 - Diversion of license fees	Hunting and Fishing Licenses, restrictions are externally imposed by federal government agencies.
0009	0931	Restricted	\$10,315,435.72	Federal CFDA 15.605 and 15.611	Federal funds, restrictions are externally imposed by federal government agencies.
0009	0932	Restricted	\$2,294,348.69	50 CFR 80.4 - Diversion of license fees	Donations, reimbursements and other restricted appropriated receipts, restrictions are externally imposed by federal government agencies.
0009	0951	Restricted	\$13,135,003.52	Federal CFDA 10.028, 10.664, 10.902, 11.000, 11,022, 11.407, 11.419, 11.434, 11.435, 11.441, 11.454, 11.472, 12.106, 15.608, 15.615, 15.616, 15.622, 15.631, 15.634, 15.657, 15.669, 15.945, 16.922, 66.456, 93.103, 97.012, 97.036 and 97.056	Federal funds, restrictions are externally Imposed by federal government agencies.
0009	0952	Restricted	\$5,492,566.42	General Appropriations Act, Article IX	Donations, reimbursements and other restricted appropriated receipts, restrictions are externally imposed by donors and other Art. IX authority.
0064	0641	Restricted	\$45,198.31	Federal CFDA 97.036	Federal funds, restrictions are externally imposed by federal government agencies.

TEXAS PARKS AND WILDLIFE DEPARTMENT (802)

NOTE 32: Governmental Fund Balances (Continued)

GAAP Fund	Fund	GASB 54 Class	Amount	Citation	Comments
0064	0642	Restricted	\$2,442,870.49	General Appropriations Act, Article IX	Donations, reimbursements and other restricted appropriated receipts, restrictions are externally imposed by donors and other Art. IX authority.
0064	0644	Restricted	\$130,146.25	General Appropriations Act, Article IX	Interagency Contracts, restrictions are imposed by the legislature.
0064	0645	Restricted	\$43,915,042.29	General Appropriations Act, Article VI and Tax Code 151.801	Sporting Goods Sales Tax, restrictions are imposed by the Tax Code.
0064	0649	Restricted	\$61,289.25	General Appropriations Act, Article VI	Receipts from the sale of Eagle Mountain Lake, restrictions are imposed by the legislature.
0064	0652	Restricted	\$481,926.00	General Appropriations Act, Article IX	Donations, reimbursements and other restricted appropriated receipts, restrictions are externally imposed by donors and other Art. IX authority.
0223	2231	Restricted	\$8,706.29	Federal CFDA 15.916 and 20.219	Federal funds, restrictions are externally imposed by federal government agencies.
0325	0325	Restricted	\$56,736.28	Government Code sec. 403.011; H.R. 748, Coronavirus Aid, Relief and Economic Security Act of 2020, Public Law No: 116-136	Federal funds, restrictions are externally imposed by federal government agencies.
0467	4671	Restricted	\$6,129,348.08	Federal CFDA 15.605, 15.916 and 20.219	Federal funds, restrictions are externally imposed by federal government agencies.
0467	4672	Restricted	\$41,882.77	General Appropriations Act, Article IX	Donations, reimbursements and other restricted appropriated receipts, restrictions are externally imposed by donors and other Art. IX authority.
0467	4673	Restricted	\$13,757,858.36	General Appropriations Act, Article VI and Tax Code 151.801	Sporting Goods Sales Tax, restrictions are imposed by the Tax Code.
0467	4675	Restricted	\$11,319,091.81	General Appropriations Act, Article VI and Tax Code 151.801	Sporting Goods Sales Tax, restrictions are imposed by the Tax Code.

TEXAS PARKS AND WILDLIFE DEPARTMENT (802)


NOTE 32: Governmental Fund Balances (Continued)

GAAP Fund	Fund	GASB 54 Class	Amount	Citation	Comments
0506	5066	Restricted	\$24.50	General Appropriations Act, Escrow Accounts	Environmental damages with settlement and/or mitigation agreements, restrictions are externally imposed by federal government agencies and donor and grantors.
0506	5062	Restricted	\$1,161,081.75	General Appropriations Act, Article IX	Donations, restrictions are externally imposed by the donor.
0544	5440	Nonspendable	\$20,000,000.00	General Appropriations Act, HB 3781	Endowment funds with legislatively mandated corpus requirement.
0544	5440	Restricted	\$8,306,905.95	General Appropriations Act, HB 3781	Endowment funds, restrictions are externally imposed by the donor.
0544	8544	Restricted	\$1,852,604.63	General Appropriations Act, HB 3781	Endowment interest, restrictions are externally imposed by the donor.
0679	6791	Restricted	\$13,136.31	Federal CFDA 15.426, 15.605 and 15.668	Federal funds, restrictions are externally imposed by federal government agencies.
0679	6792	Restricted	\$13,634,119.87	General Appropriations Act, Article IX	Donations, restrictions are externally imposed by the donor.
0679	6790	Restricted	\$293,273.77	General Appropriations Act, Article IX	Donations, restrictions are externally imposed by the donor.

TEXAS PARKS AND WILDLIFE DEPARTMENT (802)

NOTE 32: Governmental Fund Balances (Concluded)

GAAP Fund	Fund	GASB 54 Class	Amount	Citation	Comments
0679	8679	Restricted	\$221,625.00	Government Code Section 403.0956	Interest earned from donations; restrictions are externally imposed by the donor.
5004	5048	Restricted	\$53,635,284.74	General Appropriations Act, Article VI and Tax Code 151.801	Sporting Goods Sales Tax, restrictions are imposed by the Tax Code.
5004	5055	Restricted	\$42,583,764.00	General Appropriations Act, Article VI and Tax Code 151.801	Sporting Goods Sales Tax, restrictions are imposed by the Tax Code.
5150	5153	Restricted	\$12,587,299.66	General Appropriations Act, Article VI and Tax Code 151.801;	Sporting Goods Sales Tax, restrictions are imposed by the Tax Code.
5150	5155	Restricted	\$5,422,434.65	General Appropriations Act, Article VI and Tax Code 151.801	Sporting Goods Sales Tax, restrictions are imposed by the Tax Code.
0885	0851	Restricted	\$17,977.20	Federal CFDA 15.000; United States Code, Title 54, Subtitle I, Division A, Chapter 1015, Subchapter IV, Section 101531; Falcon State Park and Lyndon B. Johnson (LBJ) National Historical Park Bus Tour Transportation Services for State Parks Permanent Endowment Trust Agreement	Federal funds, restrictions are externally imposed by federal government agencies.
0885	0885	Restricted	\$114,627.39	United States Code, Title 54, Subtitle I, Division A, Chapter 1015, Subchapter IV, Section 101531; Falcon State Park and Lyndon B. Johnson (LBJ) National Historical Park Bus Tour Transportation Services for State Parks Permanent Endowment Trust Agreement	Endowment funds, restrictions are externally imposed by the donor.



Supplementary Schedules



Agency 802 - Parks and Wildlife Department Schedule 1A - Schedule of Expenditures of Federal Awards For the Fiscal Year Ended August 31, 2022

				Pass-through	From			Pass-thro	ough To		
Federal Grantor/Pass-through Grantor/Program Title	ALN/Number	NSE Name/ Identifying Number	Agy/ Univ No	Pass-Through From Agencies or Universities Amount	Pass-Through From Non- State Entities Amount	Direct Program Amount	Total PT From and Direct Prog. Amount	Pass-Through To Agencies or Universities Amount	Pass-Through To Non- State Entities Amount	Expenditures Amount	Total PT To and Expenditures Amount
General Services Administration	l										
Pass-Through From:											
Donation of Federal Surplus Personal Property (Non-monetary)	39.003						3,681.74			3,681.74	3,681.74
Pass-Through From:											
Texas Facilities Commission			303	3,681.74							
Totals - General Services Administrat	tion			3,681.74	0.00	0.00	3,681.74	0.00	0.00	3,681.74	3,681.74
U.S. Department of the Interior											
National Outreach and Communication	15.653	Recreational Boating and Fishing Foundation/ F18AC00145			6,863.44		6,863.44			6,863.44	6,863.44
<u>Direct Programs:</u>											
Recreation Resources Management	15.524					15,249.91	15,249.91			15,249.91	15,249.91
Fish and Wildlife Management Assistance	15.608					64,726.86	64,726.86			64,726.86	64,726.86
Coastal Wetlands Planning,	15.614					1,222,807.40	1,222,807.40		1,222,807.40		1,222,807.40
Protection and Restoration Cooperative Endangered Species Conservation Fund	15.615					829,657.10	829,657.10		825,794.50	3,862.60	829,657.10
Clean Vessel Act	15.616					66,450.00	66,450.00		66,450.00		66,450.00
Sportfishing and Boating Safety Act	15.622					-176.21	-176.21			-176.21	-176.21
North American Wetlands Conservation Fund	15.623					20,000.00	20,000.00			20,000.00	20,000.00
Partners for Fish and Wildlife	15.631					322,573.48	322,573.48		167,262.24	155,311.24	322,573.48
State Wildlife Grants	15.634					169,126.90	169,126.90			169,126.90	169,126.90
White-nose Syndrome National	15.684					16,252.68	16,252.68			16,252.68	16,252.68
Response Implementation Outdoor Recreation Acquisition, Development and Planning	15.916					4,959,943.76	4,959,943.76		4,959,943.76		4,959,943.76
Totals - U.S. Department of the Interior	or			0.00	6,863.44	7,686,611.88	7,693,475.32	0.00	7,242,257.90	451,217.42	7,693,475.32
U.S. Department of Agriculture											
Direct Programs:											
Voluntary Public Access and Habitat Incentive Program						429,661.18			61,229.23	368,431.95	429,661.18
Totals - U.S. Department of Agricultur	re			0.00	0.00	429,661.18	429,661.18	0.00	61,229.23	368,431.95	429,661.18

				Pass-through	From				Pass-thr	ough To		
Federal Grantor/Pass-through Grantor/Program Title	ALN/Number	NSE Name/ Identifying Number	Agy/ Univ No	Pass-Through From Agencies or Universities Amount	Pass-Through From Non- State Entities Amount	Direct Program Amount	Total PT From and Direct Prog. Amount		Pass-Through To Agencies or Universities Amount	Pass-Through To Non- State Entities Amount	Expenditures Amount	Total PT To and Expenditures Amount
U.S. Department of Commerce												
Cooperative Fishery Statistics	11.434	Gulf States Marine Fisheries Commission/			82,448.02		82,448.02				82,448.02	82,448.02
		SFR-749-043- 2020-01										
Cooperative Fishery Statistics		Gulf States Marine Fisheries Commission/			126,677.78		126,677.78				126,677.78	126,677.78
Cooperative Fishery Statistics		TT-749-005- 2021-01 Gulf States Marine Fisheries Commission/			64,787.27		64,787.27				64,787.27	64,787.27
COVID-19 - Unallied Management Projects	11.454	TT-749-005- 2022-01 Gulf States Marine Fisheries Commission/			22,094.68		22,094.68				22,094.68	22,094.68
COVID-19 - Unallied Management Projects		CARES-930- 999-2020-01 Gulf States Marine Fisheries			75,848.89		75,848.89				75,848.89	75,848.89
Figures		CARES2-931- 999-2021-01										
Unallied Science Program	11.472	Gulf States Marine Fisheries Commission/			-1,384.08		-1,384.08				-1,384.08	-1,384.08
		ACQ-210-039- 2020-01										
<u>Direct Programs:</u> Bipartisan Budget Act of 2018	11.022					212,047.18	212,047.18					212,047.18
Pass-Through To: Texas A&M University - Corpus Cl	nristi							760	212,047.18			
Coastal Zone Management	11.419					22,693.36	22,693.36				22,693.36	22,693.36
Administration Awards Cooperative Fishery Statistics	11.434					69,883.27	69,883.27				69,883.27	69,883.27
Southeast Area Monitoring and Assessment Program	11.435					314,439.51					314,439.51	314,439.51
Southeast Area Monitoring and Assessment Program Pass-Through To:	11.435					23,978.70	23,978.70					23,978.70
Texas A&M University at Galvesto	n							718	23,978.70			

				Pass-through	From				Pass-thro	ough To		
Federal Grantor/Pass-through Grantor/Program Title	ALN/Number	NSE Name/ Identifying Number	Agy/ Univ No	Pass-Through From Agencies or Universities Amount	Pass-Through From Non- State Entities Amount	Direct Program Amount	Total PT From and Direct Prog. Amount		Pass-Through To Agencies or Universities Amount	Pass-Through To Non- State Entities Amount	Expenditures Amount	Total PT To and Expenditures Amount
Pass-Through From:												
Coastal Zone Management Administration Awards Pass-Through From:	11.419						60,366.80				60,366.80	60,366.80
General Land Office			305	60,366.80								
COVID-19 - Unallied Management Projects Pass-Through To:	11.454				632,754.89		632,754.89					632,754.89
Department of Agriculture		Gulf States Marine Fisheries Commission/						551	632,754.89			
		CARES2-931- 999-2021-01										
Totals - U.S. Department of Comme	rce			60,366.80	1,003,227.45	643,042.02	1,706,636.27		868,780.77	0.00	837,855.50	1,706,636.27
U.S. Department of Defense												
Direct Programs:												
U.S. Department of Defense	12.000	DACW63-92-C- 0094				368,851.54	368,851.54				368,851.54	368,851.54
Flood Control Projects	12.106	0094				-678.28	-678.28				-678.28	-678.28
Totals - U.S. Department of Defense	e			0.00	0.00	368,173.26	368,173.26		0.00	0.00	368,173.26	368,173.26
U.S. Department of Health and	Human Services	S										
Food and Drug Administration Research	93.103	Association of Food and Drug Officials/ G-SE-2103- 02809			33,985.00		33,985.00				33,985.00	33,985.00
Pass-Through From: COVID-19 - Activities to Support State, Tribal, Local and Territorial (STLT) Health Department Response to Public Health or Healthcare Crises Pass-Through From:	93.391						72,583.76			72,583.76		72,583.76
Department of State Health Service	ces		537	72,583.76								
Totals - U.S. Department of Health a	and Human Servic	ces		72,583.76	33,985.00	0.00	106,568.76		0.00	72,583.76	33,985.00	106,568.76
U.S. Department of Homeland S	Security											
<u>Direct Programs:</u> Boating Safety Financial Assistance	97.012					4,752,809.63	4,752,809.63				4,752,809.63	4,752,809.63
Port Security Grant Program	97.056					473,700.94	473,700.94				473,700.94	473,700.94
Pass-Through From: Disaster Grants - Public Assistance (Presidentially Declared Disasters)	97.036						172,133.41				172,133.41	172,133.41

				Pass-through	From				Pass-thro	ough To		
Federal Grantor/Pass-through Grantor/Program Title	ALN/Number	NSE Name/ Identifying Number	Agy/ Univ No	Pass-Through From Agencies or Universities Amount	Pass-Through From Non- State Entities Amount	Direct Program Amount	Total PT From and Direct Prog. Amount		Pass-Through To Agencies or Universities Amount	Pass-Through To Non- State Entities Amount	Expenditures Amount	Total PT To and Expenditures Amount
Pass-Through From:												
Texas Division of Emergency Man	agement		575	172,133.41								
COVID-19 - Disaster Grants - Public Assistance (Presidentially Declared Disasters) Pass-Through From:	97.036						15,703.78				15,703.78	15,703.78
Texas Division of Emergency Man	nagement		575	15,703.78								
Totals - U.S. Department of Homela	nd Security			187,837.19	0.00	5,226,510.57	5,414,347.76	-	0.00	0.00	5,414,347.76	5,414,347.76
Research & Development Clu	ster											
U.S. Department of the Interior												
Endangered Species Recovery Implementation	15.657	National Fish and Wildlife Foundation/ 0406 18 061358			15,489.03		15,489.03			7,608.57	7,880.46	15,489.03
<u>Direct Programs:</u>												
Sport Fish Restoration	15.605					5,455,505.94	5,455,505.94			1,930,528.64	3,524,977.30	5,455,505.94
Sport Fish Restoration	15.605					40,683.09	40,683.09					40,683.09
Pass-Through To:												
Texas Tech University								733	40,683.09			
Fish and Wildlife Management	15.608					58,900.34	58,900.34			27,441.79	31,458.55	58,900.34
Assistance Fish and Wildlife Management Assistance Pass-Through To:	15.608					64,950.44	64,950.44					64,950.44
Texas Tech University								733	64,950.44			
Fish and Wildlife Management Assistance Pass-Through To:	15.608					1,099.08	1,099.08					1,099.08
University of North Texas								752	1,099.08			
Fish and Wildlife Management Assistance Pass-Through To:	15.608					72,413.93	72,413.93					72,413.93
Texas State University								754	72,413.93			
Wildlife Restoration and Basic Hunter Education	15.611					6,833,293.42	6,833,293.42			390,465.16	6,442,828.26	6,833,293.42
Wildlife Restoration and Basic Hunter Education Pass-Through To:	15.611					103,346.42	103,346.42					103,346.42
Texas A&M AgriLife Extension Se	rvice							555	103,346.42			

				Pass-through	From				Pass-thro	ough To		
Federal Grantor/Pass-through Grantor/Program Title	ALN/Number	NSE Name/ Identifying Number	Agy/ Univ No	Pass-Through From Agencies or Universities Amount	Pass-Through From Non- State Entities Amount	Direct Program Amount	Total PT From and Direct Prog. Amount		Pass-Through To Agencies or Universities Amount	Pass-Through To Non- State Entities Amount	Expenditures Amount	Total PT To and Expenditures Amount
Wildlife Restoration and Basic Hunter Education Pass-Through To:	15.611					84,227.44	84,227.44					84,227.44
Texas A&M AgriLife Research								556	84,227.44			
Wildlife Restoration and Basic Hunter Education Pass-Through To:	15.611					274,888.93	274,888.93					274,888.93
Texas A&M University - Kingsville								732	274,888.93			
Wildlife Restoration and Basic Hunter Education Pass-Through To:	15.611					-10,346.46	-10,346.46					-10,346.46
Texas Tech University								733	-10,346.46			
Wildlife Restoration and Basic Hunter Education Pass-Through To:	15.611					1,610.97	1,610.97					1,610.97
University of Texas at San Antonio								743	1,610.97			
Wildlife Restoration and Basic Hunter Education Pass-Through To:	15.611					57,601.37	57,601.37					57,601.37
Sul Ross State University								756	57,601.37			
Cooperative Endangered Species Conservation Fund	15.615					408,079.24	408,079.24			111,724.71	296,354.53	408,079.24
Cooperative Endangered Species Conservation Fund Pass-Through To:	15.615					181,703.58	181,703.58					181,703.58
Texas A&M AgriLife Research								556	181,703.58			
Cooperative Endangered Species Conservation Fund Pass-Through To:	15.615					39,541.61	39,541.61					39,541.61
University of Texas at Austin								721	39,541.61			
Cooperative Endangered Species Conservation Fund Pass-Through To:	15.615					47,317.70	47,317.70					47,317.70
Texas Tech University								733	47,317.70			
Cooperative Endangered Species Conservation Fund Pass-Through To:	15.615					-1,622.94	-1,622.94					-1,622.94
Angelo State University								737	-1,622.94			

				Pass-through	r From				Pass-thro	ough To		
Federal Grantor/Pass-through Grantor/Program Title	ALN/Number	NSE Name/ Identifying Number	Agy/ Univ No	Pass-Through From Agencies or Universities Amount	Pass-Through From Non- State Entities Amount	Direct Program Amount	Total PT From and Direct Prog. Amount		Pass-Through To Agencies or Universities Amount	Pass-Through To Non- State Entities Amount	Expenditures Amount	Total PT To and Expenditures Amount
Cooperative Endangered Species Conservation Fund Pass-Through To:	15.615					10,125.42	10,125.42					10,125.42
University of Texas at San Antonio								743	10,125.42			
Cooperative Endangered Species Conservation Fund Pass-Through To:	15.615					48,280.89	48,280.89					48,280.89
University of Texas Rio Grande Va	lley							746	48,280.89			
Cooperative Endangered Species Conservation Fund Pass-Through To:	15.615					120,481.87	120,481.87					120,481.87
Texas State University								754	120,481.87			
Cooperative Endangered Species Conservation Fund Pass-Through To:	15.615					-0.01	-0.01					-0.01
University of Houston - Clear Lake								759	-0.01			
Cooperative Endangered Species Conservation Fund Pass-Through To:	15.615					13.00	13.00					13.00
Texas A&M University - Corpus Ch	nristi							760	13.00			
State Wildlife Grants	15.634					1,833,966.04	1,833,966.04			315,239.77	1,518,726.27	1,833,966.04
State Wildlife Grants	15.634					14,041.21	14,041.21					14,041.21
Pass-Through To:												
Texas A&M AgriLife Extension Ser	vice							555	14,041.21			
State Wildlife Grants	15.634					266,914.24	266,914.24					266,914.24
Pass-Through To:												
Texas A&M AgriLife Research								556	266,914.24			
State Wildlife Grants	15.634					37,994.33	37,994.33					37,994.33
Pass-Through To:												
Tarleton State University								713	37,994.33			
State Wildlife Grants	15.634					26,838.58	26,838.58					26,838.58
Pass-Through To:												
University of Texas at Arlington								714	26,838.58			
State Wildlife Grants	15.634					158,588.38	158,588.38					158,588.38

				Pass-through	From				Pass-thr	ough To		
Federal Grantor/Pass-through Grantor/Program Title	ALN/Number	NSE Name/ Identifying Number	Agy/ Univ No	Pass-Through From Agencies or Universities Amount	Pass-Through From Non- State Entities Amount	Direct Program Amount	Total PT From and Direct Prog. Amount		Pass-Through To Agencies or Universities Amount	Pass-Through To Non- State Entities Amount	Expenditures Amount	Total PT To and Expenditures Amount
Pass-Through To:												
Texas A&M University at Galvesto	n							718	158,588.38			
State Wildlife Grants	15.634					396,845.89	396,845.89					396,845.89
Pass-Through To:												
University of Texas at Austin								721	396,845.89			
State Wildlife Grants	15.634					51,796.07	51,796.07					51,796.07
Pass-Through To:												
Texas A&M University - Kingsville								732	51,796.07			
State Wildlife Grants	15.634					122,108.25	122,108.25					122,108.25
Pass-Through To:												
Texas Tech University								733	122,108.25			
State Wildlife Grants	15.634					81,611.04	81,611.04					81,611.04
Pass-Through To:												
University of Texas at San Antonio	,							743	81,611.04			
State Wildlife Grants	15.634					20,131.24	20,131.24					20,131.24
Pass-Through To:												
University of Texas Rio Grande Va	alley							746	20,131.24			
State Wildlife Grants	15.634					77,192.20	77,192.20					77,192.20
Pass-Through To:												
University of North Texas								752	77,192.20			
State Wildlife Grants	15.634					136,767.72	136,767.72					136,767.72
Pass-Through To:												
Texas State University								754	136,767.72			
State Wildlife Grants	15.634					47,467.62	47,467.62					47,467.62
Pass-Through To:												
Stephen F. Austin State University								755	47,467.62			
State Wildlife Grants	15.634					72,085.39	72,085.39					72,085.39
Pass-Through To:												
University of Houston - Clear Lake								759	72,085.39			
State Wildlife Grants	15.634					224,961.09	224,961.09					224,961.09

				Pass-through	From				Pass-thro	ough To		
Federal Grantor/Pass-through Grantor/Program Title	ALN/Number	NSE Name/ Identifying Number	Agy/ Univ No	Pass-Through From Agencies or Universities Amount	Pass-Through From Non- State Entities Amount	Direct Program Amount	Total PT From and Direct Prog. Amount		Pass-Through To Agencies or Universities Amount	Pass-Through To Non- State Entities Amount	Expenditures Amount	Total PT To and Expenditures Amount
Pass-Through To:												
Texas A&M University - Corpus Cl	nristi							760	224,961.09			
White-nose Syndrome National Response Implementation	15.684					8,486.61	8,486.61				8,486.61	8,486.61
Cooperative Research and Training Programs - Resources of the National Park System Pass-Through From:	15.945					1,250.41	1,250.41				1,250.41	1,250.41
Endangered Species Recovery Implementation Pass-Through To:	15.657				21,473.26		21,473.26					21,473.26
Texas A&M AgriLife Research		National Fish and Wildlife Foundation/ 0406 18 061358						556	21,473.26			
Totals - U.S. Department of the Inter	ior			0.00	36,962.29	17,471,141.58	17,508,103.87		2,893,132.84	2,783,008.64	11,831,962.39	17,508,103.87
U.S. Department of Agriculture												
National Fish and Wildlife Foundation	10.683	National Fish and Wildlife Foundation/ 0406 18 061358			2,636.84		2,636.84				2,636.84	2,636.84
<u>Direct Programs:</u>												
Plant and Animal Disease, Pest Control, and Animal Care Pass-Through To:	10.025					188,113.63	188,113.63					188,113.63
University of Texas Health Science Houston	e Center at							744	188,113.63			
Wildlife Services	10.028					89,630.34	89,630.34				89,630.34	89,630.34
Totals - U.S. Department of Agricultu	ıre			0.00	2,636.84	277,743.97	280,380.81		188,113.63	0.00	92,267.18	280,380.81
U.S. Department of Commerce Interjurisdictional Fisheries Act of 1986	11.407	Gulf States Marine Fisheries Commission/	6		172,872.77		172,872.77				172,872.77	172,872.77
Interjurisdictional Fisheries Act of 1986		IJF-650-041- 2020-01 Gulf States Marine Fisheries Commission/	5		14,164.13		14,164.13				14,164.13	14,164.13
Cooperative Fishery Statistics	11.434	IJF-650-041- 2021-01 Gulf States Marine Fisheries Commission/ BSP-799-017-	5		2,791.40		2,791.40				2,791.40	2,791.40
		2020-01										

				Pass-through	n From				Pass-thro	ough To		
Federal Grantor/Pass-through Grantor/Program Title	ALN/Number	NSE Name/ Identifying Number	Agy/ Univ No	Pass-Through From Agencies or Universities Amount	Pass-Through From Non- State Entities Amount	Direct Program Amount	Total PT From and Direct Prog. Amount		Pass-Through To Agencies or Universities Amount	Pass-Through To Non- State Entities Amount	Expenditures Amount	Total PT To and Expenditures Amount
Cooperative Fishery Statistics		Gulf States Marine Fisheries Commission/			3,579.67		3,579.67				3,579.67	3,579.67
Cooperative Fishery Statistics		BSP-799-017- 2021-01 Gulf States Marine Fisheries Commission/			4,470.30		4,470.30				4,470.30	4,470.30
		CCF-749-046- 2021-01										
Cooperative Fishery Statistics		Gulf States Marine Fisheries Commission/			80,790.34		80,790.34				80,790.34	80,790.34
Cooperative Fishery Statistics		MRIP-749-001- 2021-01 Gulf States Marine Fisheries Commission/			1,689.48		1,689.48				1,689.48	1,689.48
		MRIP-749-001- 2022-01										
Regional Fishery Management Councils	11.441	Gulf of Mexico Fishery Management Council/ 21-7050			11,023.01		11,023.01				11,023.01	11,023.01
Regional Fishery Management Councils		Gulf of Mexico Fishery Management Council/ 22-7050			21,379.37		21,379.37				21,379.37	21,379.37
Direct Programs:												
Bipartisan Budget Act of 2018 Interjurisdictional Fisheries Act of	11.022 11.407					4,428,410.81 215,796.01				368,300.04	4,060,110.77 215,796.01	4,428,410.81 215,796.01
1986 Interjurisdictional Fisheries Act of 1986	11.407					14,119.83	14,119.83					14,119.83
Pass-Through To: Texas A&M University - Corpus Ci	hristi							760	14,119.83			
Pass-Through From:												
Interjurisdictional Fisheries Act of 1986 Pass-Through To:	11.407				37,355.03		37,355.03					37,355.03
Texas A&M University at Galvesto	n	Gulf States Marine Fisheries Commission/						718	37,355.03			
		IJF-650-041- 2020-01										
Interjurisdictional Fisheries Act of 1986	11.407				63,160.84		63,160.84					63,160.84

				Pass-through	From				Pass-through To			
Federal Grantor/Pass-through Grantor/Program Title	ALN/Number	NSE Name/ Identifying Number	Agy/ Univ No	Pass-Through From Agencies or Universities Amount	Pass-Through From Non- State Entities Amount	Direct Program Amount	Total PT From and Direct Prog. Amount		Pass-Through To Agencies or Universities Amount	Pass-Through To Non- State Entities Amount	Expenditures Amount	Total PT To and Expenditures Amount
Pass-Through To:												
Texas A&M University at Galveston	1	Gulf States Marine Fisheries Commission/	;					718	63,160.84			
		IJF-650-041- 2021-01										
Totals - U.S. Department of Commer	се	2021-01		0.00	413,276.34	4,658,326.65	5,071,602.99		114,635.70	368,300.04	4,588,667.25	5,071,602.99
Highway Planning and Constr	uction Cluster											
U.S. Department of Transportati	on											
Direct Programs:												
Recreational Trails Program	20.219					2,706,218.87				1,957,523.66	748,695.21	2,706,218.87
Totals - U.S. Department of Transpo	rtation			0.00	0.00	2,706,218.87	2,706,218.87		0.00	1,957,523.66	748,695.21	2,706,218.87
Fish and Wildlife Cluster												
U.S. Department of the Interior												
Direct Programs:												
Sport Fish Restoration	15.605					11,749,322.00				2,112.45	11,747,209.55	11,749,322.00
Wildlife Restoration and Basic Hunter Education	15.611					26,979,751.20	26,979,751.20			5,313,444.15	21,666,307.05	26,979,751.20
Wildlife Restoration and Basic Hunter Education Pass-Through To:	15.611					47,464.88	47,464.88					47,464.88
Texas A&M AgriLife Extension Ser	vice							555	47,464.88			
Wildlife Restoration and Basic Hunter Education Pass-Through To:	15.611					88,967.52	88,967.52					88,967.52
Texas State University								754	88,967.52			
Enhanced Hunter Education and Safety	15.626					205,449.30	205,449.30				205,449.30	205,449.30
Totals - U.S. Department of the Inter	or			0.00	0.00	39,070,954.90	39,070,954.90		136,432.40	5,315,556.60	33,618,965.90	39,070,954.90
Total Expenditures of Federal Awa	irds			324,469.49	1,496,951.36	78,538,384.88	80,359,805.73		4,201,095.34	17,800,459.83	58,358,250.56	80,359,805.73

Agency 802 - Parks and Wildlife Department
Schedule 1A - Schedule of Expenditures of Federal Awards
For the Fiscal Year Ended August 31, 2022

Below is a reconciliation of the total of federal pass-through and federal expenditures as reported on the Schedule of Expenditures of Federal Awards to the total of federal revenues and federal pass-through revenues as reported in the general purpose financial statements.

Per Combined Statement of Revenues, Expenditures and Changes in Fund Balance - Governmental Funds; and Combined Statement of Revenues, Expenses and Changes in Net Assets - Proprietary Funds; and Combined Statement of Changes in Fiduciary Net Assets:

Total Pass Through and Expenditures per Federal Schedule	\$ 80,359,805.73
Total Reconciliation Items	\$ (918,341.78)
Federal revenue received under a vendor relationship between agency and the federal government	(922,023.52)
Other Reconciling Items	
Donation of Federal Surplus Personal Property	3,681.74
Non-monetary Items:	
Reconciliation Items	
Total Federal Revenue and Federal Pass-Through Revenue	\$ 81,278,147.51
Federal Pass-Through Revenue (EXHIBIT II)	320,787.75
Federal Revenue (EXHIBIT II)	\$ 80,957,359.76

Parks and Wildlife Department (802) Schedule 1B Schedule of State Grant Pass-Throughs From/To State Agencies For the Year Ended August 31, 2022

Pass-through From	Grant ID	Agency	Amount
Border Security - GR Fund 0001	300.0028	Number	
Governor - Fiscal	300.0020	300	3,155,102.37
WSC - Research	580.0019		
Texas Water Development Board	333.331.3	580	7,671.30
Complete a land acquisition to acquire approximately 45 acres of coastal habitat on Galveston Island for permanent conservation	582.0095		
Texas Commission on Environmental Quality		582	124,597.84
Total Pass-Through from Other Agencies (Exh. II):			3,287,371.51
Pass-through To	Grant ID	Agency	Amount
		Number	7
517409 Comparing Spring Migration Strategies of Northern Pintails from Wintering Areas Across North America	802.0170		
Texas A&M University - Kingsville		732	78,304.71
531442 Assessing pathways of introduction of non-native fishes (Sheepshead minnow & Gulf Killifish) in Texas streams	802.0178		
Stephen F. Austin State University		755	-57.36
531961 Assessing the population status of Brazos River Watersnakes	802.0179		
Stephen F. Austin State University		755	1,166.64
527838 West gulf plain mottled ducks and Mexican ducks in south	802.0180		
Texas brush country University of Texas at El Paso		724	48,337.84
528612 Impact of zebra mussels on unionid mussels, population dynamics and limiting factors for growth and survival	802.0183		
Texas State University		754	2,241.14
521667 Spring Lake Outdoor Education Program Texas State University	802.0184	754	-28.90
533412 FY20 Monitoring Hydrologic Effects of Salt Cedar Control in	802.0187		
the Upper Brazos River Basin, Texas University of Texas at Austin		721	1,535.46
CA-0001069 Repatriation of Illegally Collected Alligator Snapping Turtles (AST) Back Into Texas Waters	802.0188		
Stephen F. Austin State University		755	19,772.02

Parks and Wildlife Department (802) Schedule 1B Schedule of State Grant Pass-Throughs From/To State Agencies For the Year Ended August 31, 2022

CA-0000785 Keeping a Pulse on Texas Quail Texas A&M University - Kingsville	802.0189	732	42,216.29
CA-0001365 Continuation of the iSnapper smartphone fisheries data collection app in Texas	802.0190		
Texas A&M University - Corpus Christi		760	86,107.37
529515 Evaluating the suppression of Hydrilla verticillata by manual removal and planting native aquatic plants University of Texas at San Antonio	802.0192	743	20,271.75
CA-0000757 TexasInvasives.org Program	802.0193		
Sam Houston State University		753	687.75
534579 Population genetics of petitioned central Texas spring salamanders Texas State University	802.0195	754	7,158.50
			·
CA-0000723 Sidescan Sonar Surveys and Evaluation of Nearshore Reef Site Materials at the Rio Grande Valley Reef	802.0196		
University of Texas Rio Grande Valley		746	13,755.07
CA-0001660 Texas State Parks Visitor Market Analysis Stephen F. Austin State University	802.0197	755	95,942.94
CA-0000882 Zebra Mussel Monitoring in Texas Water Bodies	802.0199		
Texas State University		754	1,702.79
CA-0001249 Validation of Genomic Predictions for Differential Susceptibility for Chronic Wasting Disease in Free-Ranging White Tailed Deer (Odocoileus virginianus)	802.0201		
Texas A&M AgriLife Research		556	53,748.00
CA-0002259 Assessing abundance, sex ratio, and space use by suckermouth armored catfish to enhance control efforts	802.0202		
Texas A&M AgriLife Research		556	10,145.94
CA-0002839 Monitoring terrestrial movements and habitat use of the Houston Toad Phase 2	802.0203		
Texas A&M AgriLife Research		556	46,588.63
CA-0002195 Using remote sensing to map Arundo donax populations in Native Fish Conservation Areas throughout Texas	802.0205		
Texas State University		754	39,033.91
CA-0002421 The Texasinvasives.org program	802.0208		


Parks and Wildlife Department (802)

Schedule 1B

Schedule of State Grant Pass-Throughs From/To State Agencies

For the Year Ended August 31, 2022

Sam Houston State University		753	18,195.69
CA-0002932 East Texas Adventurers Girls Environmental Science Academy	802.0211		
Stephen F. Austin State University		755	24,620.94
CA-0002906 Outdoor Ed-Ventures	802.0212		
University of Houston - Clear Lake		759	11,815.54
Total Pass-Through to Other Agencies (Exh. II):			623,262.66



Annual Report of Nonfinancial Data





Life's better outside.

December 31, 2022

Commissioners

Arch "Beaver" Aplin, III Chairman Lake Jackson

> Dick Scott Vice-Chairman Wimberley

> James E. Abell Kilgore

> > Oliver J. Bell Cleveland

Paul L. Foster El Paso

Anna B. Galo Laredo

Jeffery D. Hildebrand Houston

Robert L. "Bobby" Patton, Jr.

Travis B. "Blake" Rowling

Lee M. Bass Chairman-Emeritus Fort Worth

T. Dan Friedkin Chairman-Emeritus Houston

David Yoskowitz, Ph.D. Executive Director The Honorable Greg Abbott, Governor Jerry McGinty, Director, Legislative Budget Board Lisa R. Collier, CPA, CFE, CIDA, State Auditor

Dear Governor Abbott, Mr. McGinty and Ms. Collier:

We are pleased to submit the Texas Parks and Wildlife Department's Annual Report of Nonfinancial Data for the year ended August 31, 2022, in compliance with Texas Government Code Annotated, Section 2101.0115 and in accordance with the instructions for completing the Annual Report of Nonfinancial Data.

The accompanying report has not been audited and is independent of the agency's Annual Financial Report.

If you have questions, please contact Ms. Sylvette L. Ford at (512) 389-4719.

Sincerely,

Reginold Pegues, CPA Chief Financial Officer

Regirold Pegues

Texas Parks and Wildlife Department (802) Schedule of Bonded Employees For the fiscal year ended August 31, 2022

BOND DESCRIPTION	NAME AND JOB TITLE			OUNT OF BOND	SURETY COMPANY	
Deputy Tax-Assessor Collector, Travis County Deputy Tax-Assessor Collector, Travis County	John Wyatt, Fleet & Radio Manager Lori Duran, Fleet Management Specialist	-	ć	100 000 00	Western Surety Company	
Deputy Tax-Assessor Collector, Travis County	Steban DeLeon, Fleet Management Assistant		Þ	100,000.00	western surety company	
Deputy Tax-Assessor Collector, Travis County	Mauro Renteria, Fleet Management Purchaser					
Notary Public Errors and Omissions Policy	Wendy Bennett, Staff Services Officer		\$	15,000.00	Universal Surety of America	

Texas Parks and Wildlife Department (802)

SCHEDULE OF SPACE OCCUPIED

For the fiscal year ended August 31, 2022

Location	å alalus on	1		Lease No.
STATE OWNED	Address	Lessor		NO.
FO-R6-D3-Abilene	Abilene		_	_
Black Gap WMA	Alpine		-	-
TFFC-Athens	Athens		-	-
Atlanta SP	Atlanta		-	-
Airport Commerce Park	Austin		-	-
McKinney Falls SP	Austin		-	-
TPWD Headquarters	Austin		-	-
Hill Country SNA-Louise Mer	Bandera		-	-
RO-R3-Bastrop	Bastrop		-	-
Bastrop SP	Bastrop		-	-
Central Coast Wetlands Eco	Bay City		-	-
Big Spring SP Blanco SP	Big Spring Blanco		-	-
Bonham SP	Bonham		-	-
Kickapoo Caverns SP	Bracketville		-	-
East Texas FH	Brookeland		-	-
Brownsville Field Station	Brownsville		_	_
Lake Brownwood SP	Brownwood		_	_
Inks Lake SP	Burnet		_	_
Possum Kingdom SP	Caddo		_	_
Choke Canyon SP-Calliham	Calliham		<u>-</u>	_
Palo Duro Canyon SP	Canyon		-	_
Cedar Hill SP	Cedar Hill		-	_
Fort Boggy SP	Centerville		-	-
Cleburne SP	Cleburne		-	-
Lake Colorado City SP	Colorado City		-	-
Seminole Canyon SP & SHS	Comstock		-	-
Garner SP	Concan		-	-
Cooper Lake SP-D Creek	Cooper		-	-
RO-R8-Corpus Christi	Corpus Christi		-	-
CCA/CPL Marine Devel Centr	Corpus Christi		-	-
Chaparral WMA	Cotulla		-	-
Daingerfield SP	Daingerfield		-	-
FO-R1-Del Rio	Del Rio		-	-
Devils River D. Hughes SNA	Del Rio		-	-
DO-Denison	Denison		-	-
Eisenhower SP	Denison		-	-
Dickinson Marine Lab	Dickinson		-	-
Wyler Aerial Tramway Dundee FH	El Paso Electra		-	-
Purtis Creek SP	Eustace		-	-
Fairfield Lake SP	Fairfield		_	-
Falcon SP	Falcon Heights		_	_
RO-R1-Fort Davis	Fort Davis			
Davis Mountains SP	Fort Davis		-	_
RO-R2-Ft Worth	Fort Worth		_	_
DO-Dallas/Ft Worth	Fort Worth		_	_
Enchanted Rock SNA	Fredericksburg		_	_
Galveston Island SP	Galveston		<u>-</u>	_
Dinosaur Valley SP	Glen Rose		-	-
Goliad SP & SHS	Goliad		-	-
Palmetto SP	Gonzales		-	-
Roger R Fawcett WMA	Gordon		-	-
Possum Kingdom FH	Graford		-	-
Mission Tejas SP	Grapeland		-	-
TGWTC	Hamilton		-	-
RO-R4-Houston	Houston		-	-
Sheldon SP	Houston		-	-
Kerr WMA	Hunt		-	-
Huntsville SP	Huntsville		-	-
Fort Richardson SP & SHS	Jacksboro		-	-
Martin Dies JR SP	Jasper		-	-
Pedernales Falls SP	Johnson City		-	-
South Llano River SP	Junction		-	-
Caddo Lake SP	Karnack		-	-
Kerrville Regional Office	Kerrville		-	-
District 7-La Grange	La Grange		-	-
San Jacinto Battle SHS Sea Center Texas	La Porte Lake Jackson		-	-
Lake Casa Blanca SP	Lake Jackson Laredo		-	-
Lake Casa Blanca SP Lake Somerville SP-Nails	Laredo Ledbetter		-	-
Northeast Texas Eco	Lindale		-	-
Lake Livingston SP	Livingston		-	-
Land Livingston of	Livingston		-	-

Texas Parks and Wildlife Department (802)

	Usable		Rent	tal Per	Month		2022
	Square	FTEs	Cost Per		Cost Per		Actual Annual
Туре	Feet		Square Foo	ot	Month		Cost
_	85		\$ -	\$	_	\$	_
_	29,218	_	\$ -	\$	_	\$	_
-	69,718	-	\$ -	\$	-	\$	-
-	7,379	-	\$ -	\$	-	\$	-
-	800	-	\$ -	\$	-	\$	-
-	27,842	-	\$ -	\$ \$	-	\$ \$	-
-	200,163 50,282	-	\$ - \$ -	\$	-	\$ \$	
<u>-</u>	5,520	_	\$ -	\$	_	\$	_
-	60,376	-	\$ -	\$	-	\$	-
-	7,963	-	\$ -	\$	-	\$	-
-	7,113	-	\$ -	\$	-	\$	-
-	5,601 15,920	-	\$ - \$ -	\$ \$	-	\$ \$	-
	15,314	-	\$ -	э \$	-	φ \$	
-	46,154	_	\$ -	\$	_	\$	-
-	5,900	-	\$ -	\$	-	\$	-
-	36,139	-	\$ -	\$	-	\$	-
-	31,731	-	\$ -	\$	-	\$	-
-	13,977	-	\$ -	\$	-	\$	-
-	47,585	-	\$ -	\$	-	\$	-
-	35,107	-	\$ -	\$	-	\$	-
-	43,557 3,410	-	\$ - \$ -	\$ \$	-	\$ \$	-
	12,881	-	\$ -	\$	-	\$	-
_	10,190	-	\$ -	\$	_	\$	_
-	10,988	-	\$ -	\$	-	\$	-
-	46,925	-	\$ -	\$	-	\$	-
-	6,016	-	\$ -	\$	-	\$	-
-	432	-	\$ -	\$	-	\$	-
-	21,900	-	\$ -	\$	-	\$	-
-	7,741 10,894	-	\$ - \$ -	\$ \$	-	\$ \$	-
_	90	-	\$ -	\$	-	\$	-
<u>-</u>	12,810	_	\$ -	\$	_	\$	_
-	5,360	-	\$ -	\$	-	\$	-
-	21,898	-	\$ -	\$	-	\$	-
-	15,003	-	\$ -	\$	-	\$	-
-	3,555	-	\$ -	\$	-	\$	-
-	8,046	-	\$ -	\$	-	\$	-
•	5,637	-	\$ - \$ -	\$ \$	-	\$	-
	14,773 16,568	-	\$ - \$ -	э \$	-	\$ \$	
-	2,704	-	\$ -	\$	-	\$	-
-	46,903	-	\$ -	\$	-	\$	-
-	2,490	-	\$ -	\$	-	\$	-
-	10,479	-	\$ -	\$	-	\$	-
-	10,219	-	\$ -	\$	-	\$	-
-	19,173	-	\$ -	\$	-	\$	-
-	15,460	-	\$ -	\$	-	\$	-
-	22,891 3,786	-	\$ - \$ -	\$ \$	-	\$ \$	-
-	5,700	-	\$ -	\$ \$ \$ \$ \$ \$	-	\$ \$ \$ \$	-
-	19,617	_	\$ -	\$	_	\$	_
-	10,230	-	\$ -	\$	-	\$	-
-	57,336	-	\$ -	\$	-	\$	-
-	98	-	\$ -	\$	-	\$	-
-	16,154	-	\$ -	\$	-	\$	-
-	4,975	-	\$ -	\$	-	\$	-
-	8,187	-	\$ -	\$ \$ \$ \$ \$	-	\$ \$ \$ \$	-
-	35,501 1,295	-	\$ - \$ -	Ф 2	-	φ \$	-
-	18,216	-	\$ -	\$ \$ \$ \$ \$ \$	-	\$ \$ \$	-
-	16,069	-	\$ -	\$	-	\$	-
-	23,827	-	\$ -	\$	-	\$	-
-	3,512	-	\$ -	\$	-	\$	-
-	3,180	-	\$ -	\$	-	\$	-
-	48	-	\$ -	\$	-	\$	-
-	32,000	-	\$ -	\$ \$ \$ \$	-	\$ \$ \$ \$	-
-	13,359	-	\$ -	\$ \$	-	\$	-
-	2,581 5,780	-	\$ - \$ -	Ф 2	-	φ \$	-
-	20,132	-	\$ -	\$ \$	-	\$ \$	-
_	20,102		·	Ψ		~	

Texas Parks and Wildlife Department (802)

SCHEDULE OF SPACE OCCUPIED (Continued)For the fiscal year ended August 31, 2022

Location	Address	Lessor		Lease No.
GW-R7-D2	Llano		-	-
Lockhart SP	Lockhart		-	-
FO-R5-D3-Laredo	Laredo		-	-
RO-R6-Lubbock	Lubbock		-	-
Village Creek SP	Lumberton		-	-
Big Bend Ranch SP	Marfa		-	-
Mason Mountain WMA	Mason		-	-
Lake Corpus Christi SP	Mathis		-	-
Meridian SP Fort Parker SP	Meridian Mexia		-	-
FO-R1-D2-Midland	Midland		-	-
Lake Mineral Wells SP	Mineral Wells		-	-
Bentsen-Rio Grande SP	Mission		-	-
Monahans Sandhills SP	Monahans			
Mother Neff SP	Moody		_	_
Heart of the Hills	Mountain Home		_	_
Pineywoods Eco	Nacogdoches		-	_
Brazos Bend SP	Needville		-	_
Resaca de la Palma SP	Olmito		-	_
Matador WMA	Paducah		-	-
Perry R Bass Research Centr	Palacios		-	-
Ray Roberts Lake SP-IDB	Pilot Point		-	_
Albert/Bessie Kronkosky SNA	Pipe Creek		-	-
Lake Bob Sandlin SP	Pittsburg		-	_
Mustang Island SP	Port Aransas		-	-
JD Murphree WMA	Port Arthur		-	_
Port O'Connor Field Station	Port O'Connor		-	-
Coastal Bend Wetlands Eco	Port O'Connor		-	-
Fort Leaton SHS	Presidio		-	-
Copper Breaks SP	Quanah		-	-
Caprock Canyons SP	Quitaque		-	-
Rockport Regional Office	Rockport		-	-
Rockport Marine Lab	Rockport		-	-
Goose Island SP	Rockport		-	-
FO-R3-D1-Rusk	Rusk		-	-
Sea Rim SP	Sabine Pass		-	-
RO-R1-San Angelo	San Angelo		-	-
DO-San Angelo	San Angelo		-	-
RO-R5-San Antonio	San Antonio		-	-
Government Canyon SNA	San Antonio		-	-
Stephen F Austin SP	San Felipe		-	-
DO-Austin/San Marcos	San Marcos		-	-
AE Wood FH	San Marcos		-	-
DO-Houston/College Station	Snook		-	-
Lake Somerville SP-Birch	Somerville		-	-
Guadalupe River SP	Spring Branch		-	-
Lyndon B Johnson SP & SHS	Stonewall		-	-
Cooper Lake SP-S Sulphur	Sulphur Springs		-	-
Martin Creek Lake SP	Tatum		-	-
Gus Engeling WMA	Tennessee Colony		-	-
Big Bend Ranch Complex	Terlingua Tilden		-	-
James Daughtrey WMA Balmorhea SP	Toyahvale		-	-
Abilene SP	Tuscola		-	-
DO-Tyler South	Tyler		-	-
RO-R6-Tyler	Tyler		_	-
Tyler SP	Tyler		-	-
Tyler SF Tyler Regional Office	Tyler		-	-
Ray Roberts Lake SP-JB	Valley View		-	_
Lost Maples SNA	Vanderpool		-	-
Waco Regional Office	Waco			-
Estero Llano Grande SP	Weslaco			-
Las Palomas WMA	Weslaco		-	-
Lake Whitney SP	Whitney		_	_
Lake Arrowhead SP	Wichita Falls		_	_
Lake Tawakoni SP	Wills Point		_	_

STATE OWNED TOTALS

Texas Parks and Wildlife Department (802)

	Usable Rental Per Month					Month		2022
_	Square	FTEs		Cost Per		Cost Per		Actual Annual
Туре	Feet			quare Foot	•	Month	Φ.	Cost
-	80 13,704	-	\$ \$	-	\$ \$	-	\$ \$	-
- -	320	-	\$	-	\$	-	\$	-
-	7,593	-	\$	_	\$	-	\$	_
-	9,076	-	\$	-	\$	-	\$	-
-	26,755	-	\$	-	\$	-	\$	-
-	777	-	\$	-	\$	-	\$	-
-	12,975	-	\$	-	\$	-	\$	-
-	14,466 6,027	-	\$ \$	-	\$ \$		\$ \$	-
<u>-</u>	668	-	\$	-	\$	_	\$	-
-	32,946	-	\$	_	\$	-	\$	-
-	10,216	-	\$	-	\$	-	\$	-
-	9,705	-	\$	-	\$	-	\$	-
-	21,416	-	\$	-	\$	-	\$	-
-	21,862	-	\$	-	\$	-	\$	-
-	3,554 17,450	-	\$ \$	-	\$ \$	-	\$ \$	-
- -	7,749	-	\$	-	\$	-	\$	_
-	8,287	-	\$	-	\$	_	\$	-
-	17,228	-	\$	_	\$	-	\$	-
-	13,912	-	\$	-	\$	-	\$	-
-	2,250	-	\$	-	\$	-	\$	-
-	19,207	-	\$	-	\$	-	\$	-
-	10,856	-	\$	-	\$	-	\$	-
-	9,339 777	-	\$ \$	-	\$ \$	-	\$ \$	-
- -	5,430	-	\$	-	\$	-	\$	-
-	21,784	-	\$	_	\$	-	\$	_
-	30,284	-	\$	-	\$	-	\$	-
-	7,406	-	\$	-	\$	-	\$	-
-	3,444	-	\$	-	\$	-	\$	-
-	4,977	-	\$	-	\$	-	\$	-
-	12,046 90	-	\$ \$	-	\$ \$	-	\$ \$	-
- -	5,566	-	\$	-	\$	_	\$	_
-	2,633	-	\$	-	\$	-	\$	_
-	5,550	-	\$	-	\$	-	\$	-
-	152	-	\$	-	\$	-	\$	-
-	8,554	-	\$	-	\$	-	\$	-
-	13,106	-	\$	-	\$	-	\$	-
-	160 52,550	-	\$ \$	-	\$ \$	-	\$ \$	-
- -	777	-	\$	-	\$	-	\$	-
- -	22,143	_	\$	_	\$	-	\$	-
-	30,164	-	\$	-	\$	-	\$	-
-	34,856	-	\$	-	\$	-	\$	-
-	8,895	-	\$	-	\$	-	\$	-
-	12,106	-	\$	-	\$	-	\$	-
-	7,840	-	\$	-	\$	-	\$	-
-	25,109 1,182	-	\$ \$	-	\$ \$	-	\$ \$	-
-	21,648	-	\$	-	\$	-	\$	-
-	13,523	-	\$	_	\$	-	\$	-
-	240	-	\$	-	\$ \$	-	\$	-
-	960	-	\$	-	\$	-	\$	-
-	12,859	-	\$	-	\$	-	\$	-
-	25,594	-	\$	-	\$	-	\$	-
-	14,929 15,476	-	\$ \$	-	\$ \$	-	\$ \$	-
-	8,451	-	\$	-	\$	_	\$	-
-	1,554	-	\$	-	\$	-	\$	-
-	19,113	-	\$	-	\$	-	\$	-
-	17,212	-	\$	-	\$	-	\$	-
-	11,118	-	\$	-	\$	-	\$	-
-	4,466	-	\$	-	\$	-	\$	-
CTATE OWNER TOTAL	2 242 605		•		Φ.		•	
STATE OWNED TOTALS_	2,213,605	-	\$	-	\$	-	\$	-

Texas Parks and Wildlife Department (802)

SCHEDULE OF SPACE OCCUPIED (Continued)For the fiscal year ended August 31, 2022

ocation	Address	Lessor		Lease No.
REE SPACE	7144.000			
ustin	401 East 5th St		-	
Sotines	5805 North Lamar		-	
Bryan	5805 North Lamar		-	
uda	405 E Loop Street		-	
Canoncita Ranch Site	9100 S George St		-	
ayton	1034 CR 605		-	
Elephant Mountain	Brewster County		-	
lynn	Centervile, TX		-	
ort Worth	800 East North Side Drive		-	
Goat Creek	5805 North Lamar		-	
Grapvine	5805 North Lamar		-	
lebrronville	5805 North Lamar		-	
lilltop	PO Box 100		-	
louston	6200 Wheeler St		-	
untsville	PO Box 2027		-	
ake Ray Roberts	PO Box 17300		-	
ake Whitney - Lakeside Village	110 S Main		-	
ampasas	PO Box 231		-	
azbuddie	5805 North Lamar		-	
ivingston	5170 FM 1988		_	
1adisonville	103 W Main St		-	
lissouri City	1522 Texas Parkway		-	
leedville	8306 West St		_	
lew Braunfels	150 N Seguin Ave		-	
oint	PO Box 310		_	
uitaque	County Road 23		-	
io Grande City	5805 North Lamar		-	
an Angelo	5805 North Lamar		_	
ierra Diablo	5805 North Lamar		_	
ilsbee	1104 North Fifth Street		_	
omerville	2147 TAMU		_	
trawn	118 East Housley Ave		_	
ulphur Springs	Hopkins County		_	
emple	5805 North Lamar		_	
emple	5805 North Lamar		_	
exarkana	PO Box 17300		_	
yler	4700 University			

FREE SPACE TOTALS

Texas Parks and Wildlife Department (802)

	Usable			Rental	Per	Month	2022
	Square	FTEs	Cos	t Per		Cost Per	 Actual Annual
Type	Feet		Squai	e Foot		Month	Cost
31							
Radio Tower	128	-	\$	-	\$	-	\$ -
Radio Tower	*	-	\$	-	\$	-	\$ -
Radio Tower	9	-	\$	-	\$	-	\$ -
Office	96	-	\$	-	\$	-	\$ -
Radio Tower	180	-	\$	-	\$	-	\$ -
Boat	6000	-	\$	-	\$	-	\$ -
Tower	100	-	\$	-	\$	-	\$ -
Radio Tower	5	-	\$	-	\$	-	\$ -
Radio Tower	190	-	\$	-	\$	-	\$ -
Radio Tower	*	-	\$	-	\$	-	\$ -
Radio Tower	300	-	\$	-	\$	-	\$ -
Radio Tower	460	-	\$	-	\$	-	\$ -
Land	*	-	\$	-	\$	-	\$ -
Office	1596	-	\$	-	\$	-	\$ -
Office	*	-	\$	-	\$	-	\$ -
Land	5009400	-	\$	-	\$	-	\$ -
Radio Tower	400	-	\$	-	\$	-	\$ -
Office	120	-	\$	-	\$	-	\$ -
Radio Tower	*	-	\$	-	\$	-	\$ -
Boat	1000	-	\$	-	\$	-	\$ -
Office	120	-	\$	-	\$	-	\$ -
Office	140	-	\$	-	\$	-	\$ -
Radio Tower	*	-	\$	-	\$	-	\$ -
Office	420	-	\$	-	\$	-	\$ -
Radio Tower	400	-	\$	-	\$	-	\$ -
Radio Tower	*	-	\$	-	\$	-	\$ -
Radio Tower	*	-	\$	-	\$	-	\$ -
Radio Tower	280	-	\$	-	\$	-	\$ -
Radio Tower	*	-	\$	-	\$	-	\$ -
Boat	*	-	\$	-	\$	-	\$ -
Land	*	-	\$	-	\$	-	\$ -
Office	165	-	\$	-	\$	-	\$ -
Radio Tower	450	-	\$	-	\$	-	\$ -
Radio Tower	3	-	\$	-	\$	-	\$ -
Land	3	-	\$	-	\$	-	\$ -
Land	*	-	\$	-	\$	-	\$ -
Radio Tower	260	-	\$	-	\$	-	\$ -
FREE SPACE TOTALS	5,022,225	-	\$	-	\$	-	\$ -

Texas Parks and Wildlife Department (802)

Location	Address	Lessor	Lease No.
LEASED	0000 F t I limboom 00	Danie Danier de Pier Daniel Mini Otanie	50005
Alpine Anahuac	2900 East Highway 90 P O Box 811	Ronnie Drewry dba Big Bend Mini Storage Elizabeth Gibson	530357 950
Aransas Pass	1941 A1 Hill Rd	The Storage Place	509381
Aransas Pass	PO Box 679	Boat Lodge LLC	509381
Aransas Pass	2149 Garcitas Creek Rd	Mark James dba Inez Storage	510263
Ballinger	2718 FM 382	Ballinger Printing	518178
Ballinger	2718 FM 382	Claude Chauncey Mansell dba C M Construction	518178
Baytown	4500 N Main St Ste B	Recreational Products Storage dba Baytow	511818
Baytown	5517 East Rd	Hamlet Storage LLC	2486
Beaumont	8701 Industrial Cir	Beaumont YC dba Beaumont RV & Marina	2838
Beaumont	6030 Carrie Lane	Store Away Storage LLC	977
Benbrook Bridge City	PO Box 26569 PO Box 608	City of Benbrook	526949 1786
Bridge City Brownwood	139 Broiles Rd	Fabricating Solutions Management LLC BZ Equities LLC	523220
Brownwood	300 Homer K Taylor Dr.	Texas State Technical College	919
Buchanan Dam	15495 E Highway 29	William D McDonald dba MCDonald Properties	525738
Burkeville	102 Lakeview Drive	Paw Paws Boat Storage LLC	531205
Canyon Lake	275 Halm Drive	Alicia Smith dba Brad's Boat & RV Storage	3478
Carthage	154 CR 1839	Panola County Water District	924
Cold Spring	3341 State Highway 156	Jeff Currie dba Jeff's Tall Stalls Storage	2955
College Station	PO Box 3123	John D Bretzke	1174
College Station	1555 Arrington Rd	Arrington Road Storage	2813
College Station	17333 State Highway 6 S	E Hubbard Kennady Family LP	520145
Conroe	15561 Marina Drive	Leisure Shores Boat and RV Storage LLC	2484
Corpus Christi	PO Box 10366	EIPRO LLC	534966
Corpus Christi Corpus Christi	1214 Graham Rd 502 Graham Rd	Calvin Self dba Calvin Self Properties Boat Storage Properties dba Boat Stop	3437 525881
Corpus Criristi Crockett	203 Valley Lane	Richard Mark Curry dba Space Place	524608
Del Rio/Lake Amistad	3902 Veterans Blvd	Anchor Boat Storages II	2826
El Campo	Old Business 59	Jearl Lewing	531545
Ennis	1410 South Kaufman Street Ennis	TOMCAR Holdings LLC	959
Fayetteville	1013 Park Prairie Road	Kelli Myska dba Öld Park Lodge	525105
Fort Worth	8460 Boat Club Rd	BCRSS Inc dba Boat Club Rd Storage	519113
Fort Worth	6480 Peden Rd	Burns Seelong LLC No Limits Boat & RV Storage	2991
Freeport	316 CR 452	Kirby Marina Inc	528311
Freeport	4515 Trammel Street	Mark Friudenberg dba Capt Marks Bastrop	520912
Galveston	715 Holiday Drive North	GYB Management Services LLC	453071
George West	PO Box 146	Hope Driskill dba 281 Mini Storage	1366
George West	3608 Hwy 281	Southern Star Self Storage	1366
Georgetown Graford	6211 Williams Dr.	Donald's Self Storage LLC	530468 525855
Gladewater	366 N FM 2353 120 E US Highway 80	Delbert Clutts dba Circle C Storage Shipp's Marine Services Inc	3091
Haskell	Scott Memorial Park	Haskell County	527817
Hemphill	124 Wright Lane	Carl Beall Sr dba C & C Storage/Bealls	3071
Howard	1602 FM 700	MRC Self Storage TX LLC	3422
Huntington	560 Ralph Nerren Road	Timothy Johnson	527513
Huntsville	Po Box 505	Rain Property Management	1052
Inez	304 Highway 21 W	Jesco Construction Inc	511171
Jacksonville	262 CR 3302	Steve Berry dba Berry's Tin Shop	528915
Jefferson	4702 N Hwy 59	Cathy Cason	525101
Lake Averhoff	2901 N HWY 83	Bernard G Guyler	881
Lake Cypress Springs	PO Box 559	Franklin County Water District	922
Lake Hubbard	5965 Marina Dr.	SWC Operating CO III LLC	533298
Lake Livingston	PO Box 360	Trinity River Authority of Texas	2788
Lake Tawakoni Lake Toledo Bend	11526 FM 751	Sue Burton	531152
Lake Travis	397 FM 1656 16406 Stewart Rd	M & H Farming & Leasing SYC Inc	527482 525243
Lakehills/Medina Lake	581 Harbour Way	Gloria Dorrough dba Harbour RV Resort	525941
Laredo	5201 Bob Bullock Loop	Webb County	525656
Lopeno	PO Box 1513	Sergio Roel Ramirez	945
Los Fresnos	41786 FM 510	Laguna Seca Properties	1076
Los Fresnos	41953 FM 510	Laguna Seca Properties	148969
Matagorda	PO Box 585	Hwy 60 Boat Storage	528175
Mathis	207 Stephens Loop	John K Gilmouth dba J & R Sleepy Hollow	492967
Mount Pleasant	480 For Sherman Dam Roat	Titus Co Freshwater Supply District	525318
Nacogdoches	7031 FM 2259	Sandra W Vanover	525128
Navarro	1724 W 3rd Avenue	Julius Flores II	534134
New Braunfels	7990 Old Bastrop Rd	D&R Self Storage Inc	511625
	PO Box 551	Palacios Marine Agricultural Research Inc	416982
Palacios		· ·	
Palacios	555 N Carancahua St	The Ed Rachal Foundation	416982
		· ·	

Texas Parks and Wildlife Department (802)

	Usable			Rental	Per	Month		2022
T	Square	FTEs	_	Cost Per		Cost Per	_'	Actual Annual
Туре	Feet		S	quare Foot		Month		Cost
Boat Storage	800	*	\$	0.36	\$	290.00	\$	3,480.00
Boat Storage	7,500	*	\$	0.15	\$	1,130.82	\$	13,569.84
Boat Storage	3,920	*	\$	0.32	\$	1,260.00	\$	6,299.99
Boat Storage Boat Storage	3,920 3,920	*	\$ \$	0.32 0.14	\$ \$	1,260.00 540.00	\$ \$	8,820.01 6,480.00
Boat Storage	330	*	\$	0.14	Ф \$	125.00	\$	875.00
Boat Storage	330	*	\$	0.18	\$	60.00	\$	300.00
Boat Storage	5,200	*	\$	0.56	\$	2,920.36	\$	5,840.72
Boat Storage	7,855	*	\$	0.49	\$	3,810.36	\$	38,673.21
Boat Storage	325	*	\$	0.35	\$	115.00	\$	575.00
Boat Storage	660	*	\$	0.38	\$	250.00	\$	3,000.00
Boat Storage Boat Storage	230 4,000	*	\$ \$	0.11 0.27	\$ \$	25.00 1,073.00	\$ \$	300.00 12,876.00
Boat Storage	*	*	Ψ	*	\$	750.00	\$	8,500.00
Boat Storage	*	*		*	\$	270.00	\$	3,150.00
Boat Storage	5,184	*	\$	0.14	\$	720.00	\$	8,640.00
Boat Storage	1,260	*	\$	0.21	\$	270.00	\$	3,240.00
Boat Storage	1,800	*	\$	0.31	\$	550.00	\$	6,490.00
Boat Storage	160	*	\$	0.25	\$	40.00	\$	480.00
Boat Storage	960	*	\$	0.34	\$	330.00	\$	3,800.00
Boat Storage Boat Storage	100	*	\$	1.10	\$ \$	110.00 500.00	\$ \$	1,320.00 3,460.00
Boat Storage	1,440	*	\$	0.36	\$	525.00	\$	3,675.00
Boat Storage	1,740	*	\$	0.34	\$	600.00	\$	1,200.00
Boat Storage	2,520	*	\$	0.14	\$	350.00	\$	3,950.00
Boat Storage	6,860	*	\$	0.50	\$	3,450.00	\$	38,727.00
Boat Storage	770	*	\$	0.58	\$	450.00	\$	820.00
Boat Storage	720	*	\$	0.28	\$	200.00	\$	2,400.00
Boat Storage	4,488 480	*	\$ \$	0.20 0.16	\$ \$	900.00 75.00	\$ \$	10,800.00
Boat Storage Boat Storage	207	*	\$	0.18	\$	140.00	\$	900.00 1,680.00
Boat Storage	1,038	*	\$	0.29	\$	300.00	\$	3,000.00
Boat Storage	720	*	\$	0.52	\$	375.00	\$	4,500.00
Boat Storage	420	*	\$	0.48	\$	202.50	\$	810.00
Boat Storage	*	*		*	\$	325.00	\$	3,900.00
Boat Storage	3,000	*	\$	0.29	\$	875.00	\$	9,380.00
Boat Storage Boat Storage	1,105 1,260	*	\$ \$	0.63 1.27	\$ \$	700.00 1,600.00	\$ \$	8,400.00 12,800.00
Boat Storage	1,260	*	\$	1.27	\$	1,600.00	\$	8,000.00
Boat Storage	250	*	\$	0.36	\$	90.00	\$	1,005.00
Boat Storage	2,100	*	\$	0.21	\$	450.00	\$	5,400.00
Boat Storage	720	*	\$	0.35	\$	250.00	\$	2,700.00
Boat Storage	896	*	\$	0.06	\$	50.00	\$	600.00
Boat Storage	1,080	*	\$	0.22	\$ \$	240.00	\$	3,060.00
Boat Storage Boat Storage	2,400	*	\$	0.42	э \$	115.00 1,000.00	\$ \$	115.00 12,000.00
Boat Storage	*	*	Ψ	*	\$	400.00	\$	4,800.00
Boat Storage	420	*	\$	0.71	\$	299.00	\$	3,288.00
Boat Storage	2,520	*	\$	0.20	\$	500.00	\$	6,000.00
Boat Storage	1,500	*	\$	0.17	\$	250.00	\$	3,000.00
Boat Storage	875	*	\$	0.14	\$	120.00	\$	1,440.00
Boat Storage	240	*	\$	0.42	\$	100.00	\$	1,200.00
Boat Storage Boat Storage	5,354	*		*	\$	100.00 Annual Pymt	\$ \$	1,200.00 803.10
Boat Storage	2,350	*		*	\$	700.00	\$	8,400.00
Boat Storage	3,000	*	\$	0.16	\$	475.00	\$	5,700.00
Boat Storage	312	*	\$	1.28	\$	400.00	\$	4,800.00
Boat Storage	1,800	*	\$	0.31	\$	550.00	\$	6,600.00
Boat Storage	1,250	*	\$	0.08	\$	100.00	\$	1,200.00
Boat Storage	1,050	*	\$	0.90	\$	950.00	\$	11,000.00
Boat Storage Boat Storage	6,020 7,357	*	\$ \$	0.43 0.30	\$ \$	2,587.60 2,200.00	\$ \$	31,051.20 26,400.00
Boat Storage	2,400	*	Ф \$	0.30	Ф \$	320.00	Ф \$	3,840.00
Boat Storage	2,600	*	\$	0.13	\$	750.00	\$	9,000.00
Boat Storage	1,600	*	\$	0.20	\$	325.00	\$	3,900.00
Boat Storage	1,200	*	\$	0.27	\$	325.00	\$	3,900.00
Boat Storage	1,500	*	\$	0.20	\$	300.00	\$	3,600.00
Boat Storage	600	*	\$	0.75	\$	450.00	\$	5,400.00
Boat Storage	5,040	*	\$	0.11	\$	550.00	\$	2,750.00
Boat Storage Boat Storage	5,040 720	*	\$ \$	0.11 0.21	\$ \$	550.00 150.00	\$ \$	1,650.00
Boat Storage	5,040		\$	0.21	\$	550.00	Ф \$	1,800.00 2,200.00
Boat Storage	1,800	*	\$	0.11	\$	375.00	\$	4,500.00
3-	.,550		+	V I	7	2.0.00	-	.,500.00

Texas Parks and Wildlife Department (802)

Location	Address	Logor	Lease
Location	Address	Lessor C & C Asset Management I I C	No.
Port Aransas	PO Box 470667	C & C Asset Management LLC	2622
Port Arthur	520 Pleasure Pier Blvd	Pleasure Island Commission	532992
Port Arthur Port Isabel	1520 Woodworth Blvd PO Box 2910	Eagle Warehousing LLC	534244 515083
Port Isabel		LJH LTD dba South Point Marina	
	PO Box 2910	LJH LLC dba Sea Ranch Marina II	4030
Port Lavaca	1728 W Main St	Howlett's Inc.	2922
Port Mansfield	818 Mansfield Dr Unit 222	Charles Ralston	2233
Powderly	68 County Road 35725	Donald Farmer	534267
Riviera	663 South 1546 FM	Steve Unterbrink	2720
Rockwall	2740 State Highway 276	Colin-G Properties dba Hwy 273 Self Storage	2881
Sabine Pass	5960 South 1st Ave	Sabine Pass Port Authority	522105
Salado	PO Box 2469	Sundown Properties	527939
San Angelo	6222 US Hwy 67 S	Arthur R Baker Enterprises dba Baker Enterprises	519994
San Angelo	5973 Kickerbocker Rd	Bryan Barrows dba Red Bluff Storage	2851
San Antonio	14156 East Loop 1604 South	FWI SSF TX-001 LLC	1073
Sargent	12825 FM 457	Kyle Hodgins dba Bayside Boat Barns	992
Seabrook	1900 Shipyard Drive	Seabrook Marina	963
Seabrook	1900 Shipyard Drive	Seabrook Marina	3285
Seguin	12100 FM 725	Ed Woehler dba Woehler Storage	4176
Silverton	141 South Mackenzie Road	MacKenzie Municipal Water Authority	530062
Somerville	5931 Hillside Ln	David Hughes dba Allsports Boat & RV	535371
Tarrant	PO Box 1944	Tarrant Regional Water District	535789
Temple	4804 Lakesire Circle	Elmer C Arldt dba Hwy 36 Moffat Rd	528145
Texarkana	107 Chapel Ln	Texamericas Center	2809
Texas City	4028 Texas Avenue	James Terry & Douglas Terry dba Twin City	527679
Trinity	FM 3188 at Post Oak Lane	Mickey Culpepper	533357
Uvalde	1984 FM 1052	Janice W Robertson	4072
Victoria	435 Schell Rd	Lorinda Beal dba American Boat and RV	887
Wylie	8318 E Parker Rd	GSI Dallas Parker Road dba Go Store It	970
Zapata	3rd and Lincoln St	F & M Ramirez LTD	4214
Port Aransas	543 Aransas Channel	Lewis Vincent Vanorman	2884
Port Aransas	543 Aransas Channel	Frank W Coletta Jr	520036
Crockett	1991 SE Loop 304	Jane W. Harkins	426131
Floresville	RR4 250A	Rudolph E Schiefelbein IV	451751
Hebbronville	715 South Upper Broadway	Mary C Holbein	2336
Henderson	Po Box 1721	Glenn W Holladay Jr	2542
Rockport	Rockport Harbor	Aransas County Navigation	1283
San Angelo	P O Box 187	Joe Tammen J&S Enterprises	2605
Tolendo Bend	Toledo Bend Water Fowl Area	·	120600
		Sabine River Authority	5083
Weslaco	7555 E Windlawn Way	Ballard Family Trust (C. B. Ballard, Jr.)	
Weslaco	7555 E Windlawn Way	Ballard Family Trust (Gene B. Meadow)	409747
Abilene	281 N Willis	Boykin Investments	1128
Abilene	5325 N. 3rd	Scott Family Enterprises, LLC	436103
Alpine	109 S Cockrell	Sally Johnson	524194
Amarillo	203 W 8th St	TNT Properties Inc.	1131
Austin	1340 Airport Commerce Drive	Kansas City Life Insurance Company	463717
Bastrop	Bastrop	R.A. Green Mercantile, LLC	7672
Bay City	2200 7th St 3rd Floor	Matagorda County	506267
Beaumont	5655 Eastex Freeway	Synergy RPC LLC	435168
Boerne	140 City Park Rd	Friends of Cibolo Nature Center	534858
Brownsville	5460 Paredes Line Road	FDD Holding Company LLC	1139
Brownwood	301 Main St	Texas State Technical College	217197
Brownwood	114 Center Ave	Brownwood Enterprises LLC	197321
Buffalo	1400 W Commerce Street	Parthena Moore	534100
Canvon	400 Hwy 60	Paul Blake Enterprises Inc	43019
Canyon	17724 Southpoint	West Texas A & M University - Canyon	1255
College Station	12815 FM 2154	Didomi LP C/O LKG Realty Advisors	196756
College Station	12845 Wellborne Rd	Southwood West A General Partnership	196756
Corpus Christi	5541 Bear Lane	5541 Bear Lane LC	1021
Corpus Christi	502 Graham Rd	Boat Storage Properties DBA Boat Stop	2844
Corpus Christi	5411 Williams Dr Ste 303	Graham Office LLC	2844
Garland	346 Oaks Trail	Jonathan Jeremiah Enterprises	534769
Haltom City	5400 Airport Freeway	JaGee Properties Inc.	127587
· ·	, ,	·	
Houston	10101 Southwest Freeway Ste.206	Tristar Alliance Properties LLC	532807
Houston	350 N Sam Houston	340 North Belt C/O Boxer Property	185835
La Grange	111 E Travis St	Fayette Savings Association	80363
La Marque	14037 Delaney Road	La Marque Outlet Development	116315
Laredo	1110 Washington St. Ste 201	Webb County	404282
Lufkin	4100 South Medford Dr	Old Texas Plaza	487758
Lufkin	4100 S Meadford Dr. Ste. 204B	John Felt	487758
Lufkin	1805 E Lufkin Ave	Maria Carmen Ibara dba U & N Doors	528772
Marshall	3802 E End Blvd South	Pete McCarty	1043
Mathis	9892 FM 3377	R&R Commodities LLC	1048
Midland	4500 W Illinois	One Double Barrel LLC	479921

Texas Parks and Wildlife Department (802)

		Usable			Pontal	Dor	Month		2022
Type Feet			FTEs			rei			
Boat Storage	Туре	•	5	S					
Boat Storage	Boat Storage	792			0.68		541.67	\$	6,333.36
Data Storage	•								
Dash Storage	•								
Boat Storage	•	100	*	ф	7.88				
Boat Storage	•	3 600	*	\$	0.36				
Boat Storage	•	,	*						
Boat Storage	•		*						
Baat Storage	Boat Storage	3,200	*		0.56		1,800.00		19,725.00
Boat Storage			*						
Boat Storage	•								
Boat Storage	_		*						
Boat Storage	•		*						
Boat Storage	•		*						,
Beat Storage	Boat Storage	480	*	\$	0.20	\$	95.00	\$	
Boat Storage	Boat Storage	1,501			0.45		668.15		8,017.80
Sand Storage	•								
Boat Storage	•		*						
Boat Storage	•		*						
Boat Storage	•		*	φ		φ			
Boat Storage	•		*	\$	0.20	\$	•		
Boat Storage	•		*						
Boat Storage 1,080 * \$ 0,93 \$ 1,000.00 \$ 12,000.00 Boat Storage 1,080 * \$ 0,58 \$ 22.00 \$ 7,54.00 Boat Storage 6,250 * \$ 0,36 \$ 2,248.00 \$ 23,600.00 House * * * \$ 3,000.00 \$ 15,000.00 House * * * \$ 2,000.00 \$ 17,500.00 Land * * * * * \$ 3,000.00 \$ 17,500.00 Land * <	•	5,160	*		0.32	\$	1,650.00		
Boat Storage 456 \$ 0.16 \$ 75.00 \$ 900.00 Boat Storage 1,080 \$ 0.368 822.00 \$ 5,754.00 Boat Storage 6,250 \$ 0.366 \$ 2,248.00 \$ 23,000.00 House \$ \$ \$ \$ 3,000.00 \$ 15,000.00 Land \$ \$ \$ \$ \$ 2,000.00 \$ 1,650.00 Land \$		1,512			0.43		650.00		7,800.00
Boat Storage	•		*						
Boat Storage	-		*						
House	•		*						
House	•	6,25U *	*	Ф	0.36				
Land * * * Annual Pymt \$ 1,650.00 Land * * * Annual Pymt \$ 6,000.00 Land * * * * 50.00 \$ 600.00 Land * * * Annual Pymt \$ 3,419.00 Land * * * Annual Pymt \$ 1,500.00 Land * * * Annual Pymt \$ 1,500.00 Land * * * Annual Pymt \$ 375.00 Land * * * Annual Pymt \$ 375.00 Land * * * Annual Pymt \$ 375.00 Land *		*	*		*				
Land * * * * Annual Pymt \$ 6,000.00 Land * * * * * 50.00 \$ 6000.00 Land *		*	*		*	*			
Land		*	*		*		•		
Land * * * * Annual Pymt \$ 3,419.00 Land * * * * Annual Pymt \$ 1,500.00 Land * * * * Annual Pymt \$ 1,500.00 Land * * * * Annual Pymt \$ 1,500.00 Land * * * * Annual Pymt \$ 375.00 Office Space 1,141 15 \$ 0.64 \$ 727.58 \$ 8,730.96 Office Space 1,141 15 \$ 0.64 \$ 727.58 \$ 26,143.08 Office Space 6,050 17 \$ 0.33 \$ 2,000.00 \$ 24,000.00 Office Space 4,000 15 \$ 0.58 \$ 2,306.83 \$ 27,351.46 Office Space 4,000 15 \$ 0.58 \$ 2,306.83 \$ 27,351.46 Office Space 4,000 15 \$ 0.58 \$ 2,306.83 \$ 27,351.46 Office Space 4,000 15 \$ 0.58 \$ 2,306.83 \$ 27,351.46 Office Space 138 * \$ 2.75 \$ 380.00 \$ 4,560.00 Office Space 138 * \$ 2.275 \$ 380.00 \$ 4,560.00 Office Space 2,625 19 \$ 1.36 \$ 3,568.46 \$ 42,821.52 Office Space 1,380 19 \$ 1.73 \$ 2,392.39 \$ 28,708.68 Office Space 1,380 19 \$ 1.73 \$ 2,392.39 \$ 28,708.68 Office Space 2,265 18 \$ 0.63 \$ 1,415.63 \$ 16,897.56 Office Space 2,265 18 \$ 0.63 \$ 1,415.63 \$ 16,897.56 Office Space 2,265 18 \$ 0.63 \$ 1,415.63 \$ 16,897.58 Office Space 2,265 18 \$ 0.63 \$ 1,415.63 \$ 16,897.56 Office Space 2,265 18 \$ 0.63 \$ 1,415.63 \$ 16,897.56 Office Space 2,265 18 \$ 0.63 \$ 1,415.63 \$ 16,897.56 Office Space 2,265 18 \$ 0.63 \$ 1,415.63 \$ 16,897.56 Office Space 2,265 18 \$ 0.63 \$ 1,415.63 \$ 16,897.56 Office Space 2,265 18 \$ 0.63 \$ 1,415.63 \$ 16,897.56 Office Space 2,265 18 \$ 0.63 \$ 1,415.63 \$ 16,897.56 Office Space 2,265 18 \$ 0.63 \$ 1,415.63 \$ 16,897.56 Office Space 2,265 18 \$ 0.63 \$ 1,415.63 \$ 16,897.56 Office Space 2,265 18 \$ 0.63 \$ 1,415.63 \$ 16,897.56 Office Space 2,265 18 \$ 0.63 \$ 1,415.63 \$ 16,897.56 Office Space 2,265 18 \$ 0.63 \$ 1,415.63 \$ 16,897.56 Office Space 2,265 18 \$ 0.63 \$ 1,415.63 \$ 16,897.56 Office Space 2,265 18 \$ 0.63 \$ 1,415.63 \$ 16,897.56 Office Space 2,265 18 \$ 0.63 \$ 1,415.63 \$ 16,897.56 Office Space 2,265 18 \$ 0.63 \$ 1,415.63 \$ 16,897.56 Office Space 2,267 18 \$ 0.63 \$ 1,415.63 \$ 16,897.56 Office Space 2,267 18 \$ 0.63 \$ 1,415.63 \$ 1,415.63 Office Space 2,267 18 \$ 0.63 \$ 1,415.63 Office Space 2,267 18 \$ 0.63 \$ 1,415.63 Office Space 2,267 18 \$ 0.63 \$ 1,415.63 Office S	Land	*	*				Annual Pymt	\$	1,700.00
Land		*				\$			
Land		*					•		
Land		*					•		
Land * * * * Annual Pymt \$ 375.00 Office Space 1,141 15 \$ 0.64 \$ 727.58 \$ 8,730.96 Office Space 6,050 17 \$ 0.33 \$ 2,000.00 \$ 24,000.00 Office Space 4,000 15 \$ 0.58 \$ 2,306.83 \$ 27,351.46 Office Space 40,304 109 \$ 1.52 \$ 61,453.56 \$ 726,703.26 Office Space 809 12 \$ 1.24 \$ 1,000.00 \$ 4,560.00 Office Space 809 12 \$ 1.24 \$ 1,000.00 \$ 12,000.00 Office Space 2,625 19 \$ 1.36 \$ 3,568.46 \$ 42,821.52 Office Space 1,380 19 \$ 1.73 \$ 300.00 \$ 3600.00 Office Space 1,380 19 \$ 1.73 \$ 2,392.39 \$ 28,708.68 Office Space 2,265 18 \$ 0.63 \$ 1,415.63 \$ 16,987.56 Office Space 2,21 * \$ 2.04 \$ 450.00 \$ 14,000.00 <td></td> <td>*</td> <td></td> <td></td> <td>*</td> <td></td> <td>•</td> <td></td> <td></td>		*			*		•		
Office Space 1,141 15 \$ 0.64 \$ 727.58 \$ 8,730.96 Office Space 5,160 4 \$ 0.42 \$ 2,178.59 \$ 26,143.08 Office Space 4,000 15 \$ 0.58 \$ 2,306.83 \$ 27,351.46 Office Space 40,304 109 \$ 1.52 \$ 61,453.56 \$ 726,703.26 Office Space 138 * \$ 2.75 \$ 380.00 \$ 4,560.00 Office Space 809 12 \$ 1.36 \$ 3,588.46 \$ 42,821.52 Office Space 130 * \$ 2.31 \$ 300.00 \$ 3,600.00 Office Space 1,380 19 \$ 1.73 \$ 2,392.39 \$ 28,708.68 Office Space 2,265 18 \$ 0.63 \$ 1,415.63 \$ 16,987.65 Office Space		*	*		*		•		
Office Space 5,160 4 \$ 0.42 \$ 2,178.59 \$ 26,143.08 Office Space 6,050 17 \$ 0.33 \$ 2,000.00 \$ 24,000.00 Office Space 40,000 15 \$ 0.58 \$ 2,306.83 \$ 27,351.46 Office Space 40,304 109 \$ 1.52 \$ 61,453.56 \$ 726,703.26 Office Space 138 * \$ 2.75 \$ 380.00 \$ 4,560.00 Office Space 809 12 \$ 1.24 \$ 1,000.00 \$ 12,000.00 Office Space 2,625 19 \$ 1.36 \$ 3,568.46 \$ 42,821.52 Office Space 1,380 19 \$ 1.73 \$ 2,392.39 \$ 28,708.68 Office Space 2,265 18 \$ 0.63 \$ 1,415.63 \$ 16,977.64 \$ 11,723.64 </td <td></td> <td>1.141</td> <td>15</td> <td>\$</td> <td>0.64</td> <td>\$</td> <td>•</td> <td></td> <td></td>		1.141	15	\$	0.64	\$	•		
Office Space 4,000 15 \$ 0.58 \$ 2,306.83 \$ 27,351.46 Office Space 40,304 109 \$ 1.52 \$ 61,453.56 \$ 726,703.26 Office Space 138 * \$ 2.75 \$ 380.00 \$ 4,560.00 Office Space 2,625 19 \$ 1.36 \$ 3,558.46 \$ 42,821.52 Office Space 130 * \$ 2.31 \$ 300.00 \$ 3,600.00 Office Space 1,380 19 \$ 1.73 \$ 2,392.39 \$ 28,708.68 Office Space 2,265 18 \$ 0.63 \$ 1,415.63 \$ 16,987.56 Office Space 2,265 18 \$ 0.63 \$ 1,415.63 \$ 11,723.64 Office Space 2,265 18 \$ 0.63 \$ 1,415.63 \$ 11,736.4 Office Space <td>•</td> <td></td> <td></td> <td></td> <td></td> <td></td> <td></td> <td></td> <td></td>	•								
Office Space 40,304 109 \$ 1.52 \$ 61,453.56 \$ 726,703.26 Office Space 138 * \$ 2.75 \$ 380.00 \$ 4,560.00 Office Space 809 12 \$ 1.24 \$ 1,000.00 \$ 12,000.00 Office Space 2,625 19 \$ 1.36 \$ 3,568.46 \$ 42,821.52 Office Space 1380 19 \$ 1.73 \$ 2,392.39 \$ 28,708.68 Office Space 1,380 19 \$ 1.73 \$ 2,392.39 \$ 28,708.68 Office Space 2,265 18 \$ 0.63 \$ 1,415.63 \$ 16,987.56 Office Space 724 4 \$ 1.35 \$ 976.94 \$ 11,723.64 Office Space 221 * \$ 2.04 \$ 450.00 \$ 24,802.08 Office Space	Office Space	6,050	17	\$	0.33	\$	2,000.00	\$	24,000.00
Office Space 138 * \$ 2.75 \$ 380.00 \$ 4,560.00 Office Space 809 12 \$ 1,24 \$ 1,000.00 \$ 12,000.00 Office Space 2,625 19 \$ 1,36 \$ 3,568.46 \$ 42,821.52 Office Space 130 * \$ 2,31 \$ 300.00 \$ 3,600.00 Office Space 1,380 19 \$ 1,73 \$ 2,392.39 \$ 28,708.68 Office Space 2,265 18 \$ 0.63 \$ 1,415.63 \$ 16,987.56 Office Space 724 4 \$ 1,35 \$ 976.94 \$ 11,723.64 Office Space 221 * \$ 2,04 \$ 450.00 \$ 5,400.00 Office Space 1,041 15 \$ 0.67 \$ 697.47 \$ 8,369.64 Office Space 2,090	Office Space	4,000	15		0.58		2,306.83		27,351.46
Office Space 809 12 \$ 1.24 \$ 1,000.00 \$ 12,000.00 Office Space 2,625 19 \$ 1.36 \$ 3,568.46 \$ 42,821.52 Office Space 130 * \$ 2.31 \$ 300.00 \$ 3,600.00 Office Space 1,380 19 \$ 1.73 \$ 2,392.39 \$ 28,708.68 Office Space 2,265 18 \$ 0.63 \$ 1,415.63 \$ 16,987.56 Office Space 724 4 \$ 1.35 \$ 976.94 \$ 11,723.64 Office Space 221 * \$ 2.04 \$ 450.00 \$ 5,400.00 Office Space 4,080 4 \$ 0.50 \$ 2,027.64 \$ 24,802.08 Office Space 1,041 15 \$ 0.67 \$ 697.47 \$ 8,369.64 Office Space 2,090 18 1.89 \$ 3,948.00 \$ 23,688.00 Office Space 2,090 16 1.89 \$ 3,948.00 \$ 23,688.00 Office Space 4,859 38 0.86 \$ 4,186.00 \$ 50,232.00 Office Spa									
Office Space 2,625 19 \$ 1.36 \$ 3,568.46 \$ 42,821.52 Office Space 130 * \$ 2.31 \$ 300.00 \$ 3,600.00 Office Space 1,380 19 \$ 1.73 \$ 2,392.39 \$ 28,708.68 Office Space 2,265 18 \$ 0.63 \$ 1,415.63 \$ 16,987.56 Office Space 724 4 \$ 1.35 \$ 976.94 \$ 11,723.64 Office Space 221 * \$ 2.04 \$ 450.00 \$ 5,400.00 Office Space 4,080 4 \$ 0.50 \$ 2,027.64 \$ 24,802.08 Office Space 1,041 15 \$ 0.67 \$ 697.47 \$ 8,369.64 Office Space 2,090 18 \$ 1.89 \$ 3,948.00 \$ 23,688.00 Office Space <t< td=""><td>-</td><td></td><td></td><td></td><td></td><td></td><td></td><td></td><td></td></t<>	-								
Office Space 130 * \$ 2.31 \$ 300.00 \$ 3,600.00 Office Space 1,380 19 \$ 1.73 \$ 2,392.39 \$ 28,708.68 Office Space 2,265 18 \$ 0.63 \$ 1,415.63 \$ 16,987.56 Office Space 724 4 \$ 1.35 \$ 976.94 \$ 11,723.64 Office Space 221 * \$ 2.04 \$ 450.00 \$ 5,400.00 Office Space 4,080 4 \$ 0.50 \$ 2,027.64 \$ 24,802.08 Office Space 1,041 15 \$ 0.67 \$ 697.47 \$ 8,369.64 Office Space 2,090 18 \$ 1.89 \$ 3,948.00 \$ 23,688.00 Office Space 4,859 38 \$ 0.86 \$ 4,186.00 \$ 50,232.00 Office Space <t< td=""><td></td><td></td><td></td><td></td><td></td><td></td><td></td><td></td><td></td></t<>									
Office Space 1,380 19 \$ 1.73 \$ 2,392.39 \$ 28,708.68 Office Space 2,265 18 \$ 0.63 \$ 1,415.63 \$ 16,987.56 Office Space 724 4 \$ 1.35 \$ 976.94 \$ 11,723.64 Office Space 221 * \$ 2.04 \$ 450.00 \$ 5,400.00 Office Space 1,041 15 \$ 0.67 \$ 697.47 \$ 8,369.64 Office Space 2,090 18 \$ 1.89 \$ 3,948.00 \$ 23,688.00 Office Space 2,090 16 \$ 1.89 \$ 3,948.00 \$ 23,688.00 Office Space 4,859 38 \$ 0.86 \$ 4,186.00 \$ 50,232.00 Office Space 11,896 * \$ 2.75 \$ 32,714.00 \$ 98,142.00 Office Space	•								
Office Space 2,265 18 \$ 0.63 \$ 1,415.63 \$ 16,987.56 Office Space 724 4 \$ 1.35 \$ 976.94 \$ 11,723.64 Office Space 221 * \$ 2.04 \$ 450.00 \$ 5,400.00 Office Space 4,080 4 \$ 0.50 \$ 2,027.64 \$ 24,802.08 Office Space 1,041 15 \$ 0.67 \$ 697.47 \$ 8,369.64 Office Space 2,090 18 \$ 1.89 \$ 3,948.00 \$ 23,688.00 Office Space 2,090 16 \$ 1.89 \$ 3,948.00 \$ 23,688.00 Office Space 4,859 38 \$ 0.86 \$ 4,186.00 \$ 50,232.00 Office Space 11,896 * \$ 2.75 \$ 32,714.00 \$ 98,142.00 Office Space	-		19						
Office Space 724 4 \$ 1.35 \$ 976.94 \$ 11,723.64 Office Space 221 * \$ 2.04 \$ 450.00 \$ 5,400.00 Office Space 4,080 4 \$ 0.50 \$ 2,027.64 \$ 24,802.08 Office Space 1,041 15 \$ 0.67 \$ 697.47 \$ 8,369.64 Office Space 2,090 16 \$ 1.89 \$ 3,948.00 \$ 23,688.00 Office Space 2,090 16 \$ 1.89 \$ 3,948.00 \$ 23,688.00 Office Space 4,859 38 \$ 0.86 \$ 4,186.00 \$ 50,232.00 Office Space 11,896 * \$ 2.75 \$ 32,714.00 \$ 98,142.00 Office Space 4,269 17 \$ 1.30 \$ 5,528.36 \$ 66,340.32 Office Space									
Office Space 4,080 4 \$ 0.50 \$ 2,027.64 \$ 24,802.08 Office Space 1,041 15 \$ 0.67 \$ 697.47 \$ 8,369.64 Office Space 2,090 18 \$ 1.89 \$ 3,948.00 \$ 23,688.00 Office Space 2,090 16 \$ 1.89 \$ 3,948.00 \$ 23,688.00 Office Space 4,859 38 0.86 \$ 4,186.00 \$ 50,232.00 Office Space 11,896 * \$ 2.75 \$ 32,714.00 \$ 98,142.00 Office Space 11,896 * \$ 2.75 \$ 32,714.00 \$ 98,142.00 Office Space 4,269 17 \$ 1.30 \$ 5,528.36 \$ 66,340.32 Office Space 6,710 19 \$ 1.04 \$ 7,000.00 \$ 82,200.00 Office Space <t< td=""><td>•</td><td></td><td></td><td></td><td></td><td></td><td></td><td></td><td></td></t<>	•								
Office Space 1,041 15 \$ 0.67 \$ 697.47 \$ 8,369.64 Office Space 2,090 18 \$ 1.89 \$ 3,948.00 \$ 23,688.00 Office Space 2,090 16 \$ 1.89 \$ 3,948.00 \$ 23,688.00 Office Space 4,859 38 \$ 0.86 \$ 4,186.00 \$ 50,232.00 Office Space 11,896 * \$ 2.75 \$ 32,714.00 \$ 98,142.00 Office Space 11,896 * \$ 2.75 \$ 32,714.00 \$ 98,142.00 Office Space 4,269 17 \$ 1.30 \$ 5,528.36 \$ 66,340.32 Office Space 6,710 19 \$ 1.04 \$ 7,000.00 \$ 82,200.00 Office Space 1,808 15 \$ 1.90 \$ 3,417.50 \$ 38,610.00 Office S	Office Space	221	*	\$	2.04	\$	450.00	\$	5,400.00
Office Space 2,090 18 \$ 1.89 \$ 3,948.00 \$ 23,688.00 Office Space 2,090 16 \$ 1.89 \$ 3,948.00 \$ 23,688.00 Office Space 4,859 38 \$ 0.86 \$ 4,186.00 \$ 50,232.00 Office Space 11,896 * \$ 2.75 \$ 32,714.00 \$ 98,142.00 Office Space 11,896 * \$ 2.75 \$ 32,714.00 \$ 98,142.00 Office Space 4,269 17 \$ 1.30 \$ 5,528.36 \$ 66,340.32 Office Space 6,710 19 \$ 1.04 \$ 7,000.00 \$ 82,200.00 Office Space 1,808 15 \$ 1.90 \$ 3,441.44 \$ 41,253.72 Office Space 2,970 8 \$ 1.08 \$ 3,217.50 \$ 38,610.00 Office									
Office Space 2,090 16 \$ 1.89 \$ 3,948.00 \$ 23,688.00 Office Space 4,859 38 \$ 0.86 \$ 4,186.00 \$ 50,232.00 Office Space 11,896 * \$ 2.75 \$ 32,714.00 \$ 98,142.00 Office Space 11,896 * \$ 2.75 \$ 32,714.00 \$ 98,142.00 Office Space 4,269 17 \$ 1.30 \$ 5,528.36 \$ 66,340.32 Office Space 6,710 19 \$ 1.04 \$ 7,000.00 \$ 82,200.00 Office Space 1,808 15 \$ 1.90 \$ 3,441.44 \$ 41,253.72 Office Space 2,970 8 \$ 1.08 \$ 3,217.50 \$ 38,610.00 Office Space 1,600 15 \$ 1.00 \$ 1,600.00 \$ 19,200.00 Office									
Office Space 4,859 38 \$ 0.86 \$ 4,186.00 \$ 50,232.00 Office Space 11,896 * \$ 2.75 \$ 32,714.00 \$ 98,142.00 Office Space 11,896 * \$ 2.75 \$ 32,714.00 \$ 98,142.00 Office Space 4,269 17 \$ 1.30 \$ 5,528.36 \$ 66,340.32 Office Space 6,710 19 \$ 1.04 \$ 7,000.00 \$ 82,200.00 Office Space 1,808 15 \$ 1.90 \$ 3,441.44 \$ 41,253.72 Office Space 2,970 8 \$ 1.08 \$ 3,217.50 \$ 38,610.00 Office Space 1,600 15 \$ 1.00 \$ 1,600.00 \$ 19,200.00 Office Space 3,272 22 \$ 1.58 \$ 5,171.53 \$ 60,371.75 Office									
Office Space 11,896 * \$ 2.75 \$ 32,714.00 \$ 98,142.00 Office Space 11,896 * \$ 2.75 \$ 32,714.00 \$ 98,142.00 Office Space 4,269 17 \$ 1.30 \$ 5,528.36 \$ 66,340.32 Office Space 6,710 19 \$ 1.04 \$ 7,000.00 \$ 82,200.00 Office Space 1,808 15 \$ 1.99 \$ 3,441.44 \$ 41,253.72 Office Space 2,970 8 \$ 1.08 3,217.50 \$ 38,610.00 Office Space 1,600 15 \$ 1.00 \$ 1,600.00 \$ 19,200.00 Office Space 3,272 22 \$ 1.58 \$ 5,171.53 \$ 60,371.75 Office Space 1,980 16 \$ 1.43 \$ 2,657.61 \$ 31,891.32 Office Space									
Office Space 11,896 * \$ 2.75 \$ 32,714.00 \$ 98,142.00 Office Space 4,269 17 \$ 1.30 \$ 5,528.36 \$ 66,340.32 Office Space 6,710 19 \$ 1.04 \$ 7,000.00 \$ 82,200.00 Office Space 1,808 15 \$ 1.90 \$ 3,441.44 \$ 41,253.72 Office Space 2,970 8 \$ 1.08 \$ 3,217.50 \$ 38,610.00 Office Space 1,600 15 \$ 1.00 \$ 1,600.00 \$ 19,200.00 Office Space 3,272 22 \$ 1.58 \$ 5,171.53 \$ 60,371.75 Office Space 3,281 13 \$ 0.81 \$ 2,657.61 \$ 31,891.32 Office Space 1,980 16 \$ 1.43 \$ 2,835.21 \$ 22,681.68 Office									
Office Space 4,269 17 \$ 1.30 \$ 5,528.36 \$ 66,340.32 Office Space 6,710 19 \$ 1.04 \$ 7,000.00 \$ 82,200.00 Office Space 1,808 15 \$ 1.90 \$ 3,441.44 \$ 41,253.72 Office Space 2,970 8 \$ 1.08 \$ 3,217.50 \$ 38,610.00 Office Space 1,600 15 \$ 1.00 \$ 1,600.00 \$ 19,200.00 Office Space 3,272 22 \$ 1.58 \$ 5,171.53 \$ 60,371.75 Office Space 3,281 13 \$ 0.81 \$ 2,657.61 \$ 31,891.32 Office Space 1,980 16 \$ 1.43 \$ 2,835.21 \$ 22,681.68 Office Space 1,980 16 \$ 1.43 \$ 2,835.21 \$ 11,340.84 Office S		,	*						
Office Space 1,808 15 \$ 1,90 \$ 3,441.44 \$ 41,253.72 Office Space 2,970 8 \$ 1,08 \$ 3,217.50 \$ 38,610.00 Office Space 1,600 15 \$ 1,00 \$ 1,600.00 \$ 19,200.00 Office Space 3,272 22 \$ 1,58 \$ 5,171.53 \$ 60,371.75 Office Space 3,281 13 \$ 0.81 \$ 2,657.61 \$ 31,891.32 Office Space 1,980 16 \$ 1,43 \$ 2,835.21 \$ 22,681.68 Office Space 1,980 16 \$ 1,43 \$ 2,835.21 \$ 11,340.84 Office Space 12,555 * \$ 0.04 \$ 500.00 \$ 6,000.00 Office Space 2,610 4 \$ 0.46 \$ 1,200.00 \$ 14,400.00 Office Space	Office Space	4,269	17	\$	1.30	\$	5,528.36	\$	66,340.32
Office Space 2,970 8 \$ 1.08 \$ 3,217.50 \$ 38,610.00 Office Space 1,600 15 \$ 1.00 \$ 1,600.00 \$ 19,200.00 Office Space 3,272 22 \$ 1.58 \$ 5,171.53 \$ 60,371.75 Office Space 3,281 13 \$ 0.81 \$ 2,657.61 \$ 31,891.32 Office Space 1,980 16 \$ 1.43 \$ 2,835.21 \$ 22,681.68 Office Space 1,980 16 \$ 1.43 \$ 2,835.21 \$ 11,340.84 Office Space 12,555 * \$ 0.04 \$ 500.00 \$ 6,000.00 Office Space 2,610 4 \$ 0.46 \$ 1,200.00 \$ 14,400.00 Office Space 4,350 4 \$ 0.26 \$ 1,114.41 \$ 13,372.92	· ·								
Office Space 1,600 15 \$ 1.00 \$ 1,600.00 \$ 19,200.00 Office Space 3,272 22 \$ 1,58 \$ 5,171.53 \$ 60,371.75 Office Space 3,281 13 \$ 0.81 \$ 2,657.61 \$ 31,891.32 Office Space 1,980 16 \$ 1.43 \$ 2,835.21 \$ 22,681.68 Office Space 1,980 16 \$ 1.43 \$ 2,835.21 \$ 11,340.84 Office Space 12,555 * \$ 0.04 \$ 500.00 \$ 6,000.00 Office Space 2,610 4 \$ 0.46 \$ 1,200.00 \$ 14,400.00 Office Space 4,350 4 \$ 0.26 \$ 1,114.41 \$ 13,372.92	· ·								
Office Space 3,272 22 \$ 1.58 \$ 5,171.53 \$ 60,371.75 Office Space 3,281 13 \$ 0.81 \$ 2,657.61 \$ 31,891.32 Office Space 1,980 16 \$ 1.43 \$ 2,835.21 \$ 22,681.68 Office Space 1,980 16 \$ 1.43 \$ 2,835.21 \$ 11,340.84 Office Space 12,555 * \$ 0.04 \$ 500.00 \$ 6,000.00 Office Space 2,610 4 \$ 0.46 \$ 1,200.00 \$ 14,400.00 Office Space 4,350 4 \$ 0.26 \$ 1,114.41 \$ 13,372.92									
Office Space 3,281 13 \$ 0.81 \$ 2,657.61 \$ 31,891.32 Office Space 1,980 16 \$ 1.43 \$ 2,835.21 \$ 22,681.68 Office Space 1,980 16 \$ 1.43 \$ 2,835.21 \$ 11,340.84 Office Space 12,555 * \$ 0.04 \$ 500.00 \$ 6,000.00 Office Space 2,610 4 \$ 0.46 \$ 1,200.00 \$ 14,400.00 Office Space 4,350 4 \$ 0.26 \$ 1,114.41 \$ 13,372.92	· ·								
Office Space 1,980 16 \$ 1,43 \$ 2,835.21 \$ 22,681.68 Office Space 1,980 16 \$ 1,43 \$ 2,835.21 \$ 11,340.84 Office Space 12,555 * \$ 0.04 \$ 500.00 \$ 6,000.00 Office Space 2,610 4 \$ 0.46 \$ 1,200.00 \$ 14,400.00 Office Space 4,350 4 \$ 0.26 \$ 1,114.41 \$ 13,372.92	-								
Office Space 1,980 16 \$ 1.43 \$ 2,835.21 \$ 11,340.84 Office Space 12,555 * \$ 0.04 \$ 500.00 \$ 6,000.00 Office Space 2,610 4 \$ 0.46 \$ 1,200.00 \$ 14,400.00 Office Space 4,350 4 \$ 0.26 \$ 1,114.41 \$ 13,372.92	-								
Office Space 12,555 * \$ 0.04 \$ 500.00 \$ 6,000.00 Office Space 2,610 4 \$ 0.46 \$ 1,200.00 \$ 14,400.00 Office Space 4,350 4 \$ 0.26 \$ 1,114.41 \$ 13,372.92	· ·								
Office Space 2,610 4 \$ 0.46 \$ 1,200.00 \$ 14,400.00 Office Space 4,350 4 \$ 0.26 \$ 1,114.41 \$ 13,372.92	-								
Unice Space 1,326 16 \$ 1.26 \$ 1,664.29 \$ 19,689.38									
	Onice Space	1,326	16	\$	1.26	Ф	1,004.29	ф	19,689.38

Texas Parks and Wildlife Department (802)

SCHEDULE OF SPACE OCCUPIED (Continued)

For the fiscal year ended August 31, 2022

			Lease
Location	Address	Lessor	No.
Mt. Pleasant	212 S Johnson	Strube Properties	479734
Nacogdoches	2221 N Raguet St	USDA Forest Service	516417
Paducah	3036 FM 3256	Cottle County	2413
Palacios	2200 Harrison	Kana Rental Properties	185493
Port Arthur	601 Channel View	City of Port Arthur	497644
Rusk	580 W. 6th Street	TP&W Rusk 2020 LLC	1082
San Antonio	2391 NE Loop 410	SA Marymont Park LLC	1138
Strawn	P O Box 98	Sizemore Group Investments LLC	8100
Temple	3615 S General Bruce Dr.	RMSJ Investments LTD	161603
Tyler	2122 Old Henderson Hwy	Helon Clayton and Stephanie Clayton	1851
Tyler	3330 S Southwest Loop 323	Commerce Square Corporation	137805
Victoria	2805 N Navarro	Victoria County	90114
Waco	8684 LaVillage Ave	Hoppenstein Properties Inc.	1123
Wichita Falls	4822 Kemp Boulevard, Ste. 130	WF Retails Investments	420421
Wichita Falls	409 Chester Ave.	Vernal L. Huffines	1125
Burnet	506 Hayter St	Burnet County	516816
Carrizo Springs	103 N 5th St	Dimmit County	822
Cedar Hill	PO Box 15445	Clark-Parkerville LP	535049
Clarendon	Clarendon Hwy 70	Greenbelt Electric Coop	451344
Fluvanna	5811 34th St	JP Jenkins Inc dba South Plains Com	469799
Fritch	P O Box 9	Canadian River Municipal Water	708
Greenville	FM 499 Hwy I-30	Crossroads Communication Inc	533319
Hunt	PO Box 974361	Enterprise Texas Pipeline LLC	2510
Livingston	770 Baxter Road	Sam Houston Electric	1169
Mount Pleasant	P O Box 990	East Texas Broadcasting Inc.	533346
Rock Springs	P O Box 193	Edwards County	176980
Spearman	22777 Springwoods Village Parkway	XTO Energy	790
Sweetwater	100 E 3rd St	County of Nolan	932
Amarillo	10800 W IH 40	Gary O Land dba Westgate Self Storage	500080
Amarillo	614 North Shore Drive	MES Capital LLC	728
Brownwood	303 Water St	Edwin Watson dba AAA Storage	3084
Canyon	1205 23rd St	Rockin R II Self Storage	523617
College Station	1555 Arrington Rd	Arrington Road Storage LLC	1151
Fate	159 Riding Club	Amsdell Storage Venture	522733
Galveston	2125 Church Street	Galveston Storage LLC	527799
La Porte	2619 Underwood Road	Securcare Value Properties LLC	526883
La Porte	3523 Independence Pkwy South	Texas Historical Commission	735
Monahans	P O Box 124	B & C Self Storage LLC	988
Oakwood/Buffalo	10226 Hwy 79 East	Bedford Brothers	871
Pleasanton	1222 W. Oaklawn	Brooklyn Dicaro LLC	529120
San Angelo	6182 Brodnax	R.E.H Properties	516172
Tyler	13198 State Hwy 110 S	Rose City Storage	846
Van Horn	300 Cedar Street	AA Storage LLC	529327
vaniioni	JUU Cedai Sileei	AN Oldrage LLO	528521

Note: Texas Parks and Wildlife is striving to comply with Texas Government Code, Title 10, Subtitle D, Chapter 2165, Subchapter A, Section 2165.104, relating to achieving an overall space use efficiency of 135 square feet per employee per office location.

laboratory space, storage space greater than 1,000 square feet, and client waiting areas. Most park facilities have fewer than 1,000 square feet.

The following items are excluded from usable space: boat storage, radio towers, warehouse space,

Texas Parks and Wildlife Department (802)

	Usable			Rental	Per	Month		2022
	Square	FTEs		Cost Per		Cost Per		Actual Annual
Type	Feet		s	quare Foot		Month		Cost
Office Space	3,920	18	\$	0.52	\$	2,044.00	\$	24,528.00
Office Space	377	*		*		Annual Pymt	\$	5,428.80
Office Space	324	10	\$	0.93	\$	300.00	\$	3,600.00
Office Space	4,300	9	\$	0.34	\$	1,444.00	\$	17,328.00
Office Space	2,330	11	\$	0.39	\$	900.00	\$	10,800.00
Office Space	4,552	31	\$	0.35	\$	1,607.28	\$	19,287.36
Office Space	4,105	45	\$	1.30	\$	5,344.58	\$	63,112.66
Office Space	*	3		*	\$	850.00	\$	10,200.00
Office Space	8,726	35	\$	0.51	\$	4,428.02	\$	52,390.64
Office Space	2,430	4	\$	0.14	\$	344.35	\$	4,132.20
Office Space	1,675	19	\$	0.67	\$	1,116.66	\$	8,933.28
Office Space	2,500	15	\$	1.30	\$	3,250.00	\$	39,000.00
Office Space	3,000	4	\$	0.34	\$	1,034.56	\$	12,414.72
Office Space	2,179	18	\$	1.05	\$	2,287.95	\$	27,455.40
Office Space	3,972	3	\$	0.34	\$	1,346.30	\$	14,497.56
Radio Tower	206	*	•	*	*	Annual Pymt	\$	200.00
Radio Tower	16	*	\$	7.00	\$	112.00	\$	1,344.00
Radio Tower	16	*	\$	37.50	\$	600.00	\$	7,200.00
Radio Tower	*	*	•	*	\$	125.00	\$	1,500.00
Radio Tower	6	*	\$	41.67	\$	250.00	\$	3,000.00
Radio Tower	*	*	•	*	*	Annual Pymt	\$	120.00
Radio Tower	3	*	\$	83.33	\$	250.00	\$	2,000.00
Radio Tower	10	*	\$	26.54	\$	265.44	\$	1,327.20
Radio Tower	100	*	\$	1.00	\$	100.00	\$	1,200.00
Radio Tower	10	*	\$	18.50	\$	185.00	\$	1,480.00
Radio Tower	6	*	\$	8.33	\$	50.00	\$	600.00
Radio Tower	*	*	Ψ	*	Ψ	Annual Pymt	\$	60.00
Radio Tower	*	*		*	\$	35.00	\$	420.00
Storage Space	1,440	*		*	Ψ	Annual Pymt	\$	8,509.43
Storage Space	1,200	*	\$	0.27	\$	318.00	\$	4,770.00
Storage Space	110	*	\$	0.59	\$	65.00	\$	680.00
Storage Space	500	*	\$	0.42	\$	210.00	\$	2,520.00
Storage Space	100	*	\$	0.80	\$	80.00	\$	960.00
Storage Space	*	*	Ψ	*	\$	297.00	\$	3,556.50
Storage Space	100	*	\$	1.50	\$	150.00	\$	300.00
Storage Space	800	*	\$	0.78	\$	627.00	\$	7,524.00
Storage Space	*	*	Ψ	*	Ψ	Annual Pymt	\$	24,000.00
Storage Space	400	*	\$	0.50	\$	200.00	\$	2,400.00
Storage Space	100	*	\$	0.45	\$	45.00	\$	360.00
Storage Space	50	*	\$	1.00	\$	50.00	\$	200.00
Storage Space	200	*	\$	0.25	\$	50.00	\$	600.00
Storage Space	100	*	\$	1.40	\$	140.00	\$	420.00
Storage Space	200	*	\$	0.43	\$	85.00	\$	1,000.00
LEASED TOTALS	398,960	713	Ψ \$	324.72	\$	300,197.75	\$	2,792,828.79
	230,000		*	<u></u>			_	_,,
OWNED TOTALS	2,612,565	713	\$	324.72	\$	300,197.75	\$	2,792,828.79

Texas Parks and Wildlife Department (802) Schedule of Professional/Consulting Fees and Legal Service Fees For the fiscal year ended August 31, 2022

NAME	TYPE OF SERVICES RENDERED	AMOUNT
PROFESSIONAL/CONSULTING FEES		
22ND CENTURY TECHNOLOGIES INC	INFORMATION TECHNOLOGY SERVICES	\$ 152,064.00
360TRAINING COM INC	EDUCATIONAL/TRAINING SERVICES	107.00
ABDUL BERRY	EDUCATIONAL/TRAINING SERVICES	342.72
ALLIED CONSULTANTS	INFORMATION TECHNOLOGY SERVICES	170,068.60
ALPHA TESTING INC	ARCHITECTURAL/ENGINEERING SERVICES	13,152.48
AMARILLO JUNIOR COLLEGE DISTRICT	EDUCATIONAL/TRAINING SERVICES	245.00
AMARILLO OUTDOOR POWER EQUIPMENT INC	OTHER PROFESSIONAL SERVICES	598.00
AMERICAN FISHERIES SOCIETY	EDUCATIONAL/TRAINING SERVICES	395.00
AMERICAN THERAPEUTIC RECREATION ASSOCIATION - ATRA	OTHER PROFESSIONAL SERVICES	399.00
AMG ELECTRIC LLC	OTHER PROFESSIONAL SERVICES	750.00
ANCHOR COMPUTER INC	DATA PROCESSING SERVICES	446.79
APEX SYSTEMS INC	INFORMATION TECHNOLOGY SERVICES	286,410.92
APPLIED IMAGERY LLC	INFORMATION TECHNOLOGY SERVICES	637.50
ARCHITECTURAL ENGINEERS COLLABORATIVE LLC	ARCHITECTURAL/ENGINEERING SERVICES	8,342.50
ARCHITEXAS	ARCHITECTURAL/ENGINEERING SERVICES	335,250.06
ASSOCIATION OF MIDWEST FISH AND GAME LAW	EDUCATIONAL/TRAINING SERVICES	1,200.00
ASSURED ELECTRICAL LLC	OTHER PROFESSIONAL SERVICES	825.00
AUSTIN ARMATURE WORKS	OTHER PROFESSIONAL SERVICES	550.00
B&H FOTO & ELECTRONICS CORP	COMPUTER SERVICES-STATEWIDE TECHNOLOGY CENTER	41.36
BADGER DAYLIGHTING CORP	OTHER PROFESSIONAL SERVICES	5,219.81
BAKERS SAFE & LOCK CO INC	OTHER PROFESSIONAL SERVICES	212.50
BANSAR TECHNOLOGIES INC	INFORMATION TECHNOLOGY SERVICES	157,575.00
BENNETT BENNER PARTNERS INC	ARCHITECTURAL/ENGINEERING SERVICES	341,645.19
BGE INC	ARCHITECTURAL/ENGINEERING SERVICES	71,854.67
BILL'S LOCK & KEY	OTHER PROFESSIONAL SERVICES	411.00
BIRDABILITY PLACK BLUMPING COUNC	EDUCATIONAL/TRAINING SERVICES	200.00
BLACK PLUMBING CO INC	OTHER PROFESSIONAL SERVICES	1,485.00
BOURG CONSTRUCTION LLC BRAVE ARCHITECTURE INC	OTHER PROFESSIONAL SERVICES	1,500.00 17,919.17
BRAZOSPORT FINE ARTS COUNCIL INC	ARCHITECTURAL/ENGINEERING SERVICES INFORMATION TECHNOLOGY SERVICES	66.25
BRENDA SHAVER	EDUCATIONAL/TRAINING SERVICES	327.12
BUCKSTOP ACQUISITION COMPANY LLC	ARCHITECTURAL/ENGINEERING SERVICES	465.00
BUTLER-COHEN LLC	ARCHITECTURAL/ENGINEERING SERVICES	47,693.93
BUZZCLAN LLC	INFORMATION TECHNOLOGY SERVICES	10,400.00
CAPITAL AREA OCCUPATIONAL MEDICINE PLLC	MEDICAL SERVICES	4,457.30
CAPITOL SYSTEMS INC	INFORMATION TECHNOLOGY SERVICES	17,089.60
CAPTAIN CONSTRUCTION COMPANY LLC	ARCHITECTURAL/ENGINEERING SERVICES	78,000.00
CASABELLA ARCHITECTS INC	ARCHITECTURAL/ENGINEERING SERVICES	17,241.83
CECILIA R MAURICIO	OTHER PROFESSIONAL SERVICES	51.00
CENTRAL TEXAS TRUCK & TRAILER REPAIR	OTHER PROFESSIONAL SERVICES	+ +
		40.00
CHAD TIMMON	EDUCATIONAL/TRAINING SERVICES	40.00 15.00
		+ +
CHAD TIMMON	EDUCATIONAL/TRAINING SERVICES	15.00
CHAD TIMMON CHAD W ETHRIDGE	EDUCATIONAL/TRAINING SERVICES EDUCATIONAL/TRAINING SERVICES	15.00 342.72
CHAD TIMMON CHAD W ETHRIDGE CHRISTINA WHITING O'REAR	EDUCATIONAL/TRAINING SERVICES EDUCATIONAL/TRAINING SERVICES EDUCATIONAL/TRAINING SERVICES	15.00 342.72 450.00
CHAD TIMMON CHAD W ETHRIDGE CHRISTINA WHITING O'REAR CHRISTOPHER SCOTT LIGHTLE	EDUCATIONAL/TRAINING SERVICES EDUCATIONAL/TRAINING SERVICES EDUCATIONAL/TRAINING SERVICES EDUCATIONAL/TRAINING SERVICES	15.00 342.72 450.00 309.12
CHAD TIMMON CHAD W ETHRIDGE CHRISTINA WHITING O'REAR CHRISTOPHER SCOTT LIGHTLE CIRCLE INDUSTRIES INC	EDUCATIONAL/TRAINING SERVICES EDUCATIONAL/TRAINING SERVICES EDUCATIONAL/TRAINING SERVICES EDUCATIONAL/TRAINING SERVICES INFORMATION TECHNOLOGY SERVICES	15.00 342.72 450.00 309.12 1,083.83
CHAD TIMMON CHAD W ETHRIDGE CHRISTINA WHITING O'REAR CHRISTOPHER SCOTT LIGHTLE CIRCLE INDUSTRIES INC CITY OF AMARILLO	EDUCATIONAL/TRAINING SERVICES EDUCATIONAL/TRAINING SERVICES EDUCATIONAL/TRAINING SERVICES EDUCATIONAL/TRAINING SERVICES INFORMATION TECHNOLOGY SERVICES OTHER PROFESSIONAL SERVICES	15.00 342.72 450.00 309.12 1,083.83 60.00
CHAD TIMMON CHAD W ETHRIDGE CHRISTINA WHITING O'REAR CHRISTOPHER SCOTT LIGHTLE CIRCLE INDUSTRIES INC CITY OF AMARILLO CITY OF BAYTOWN	EDUCATIONAL/TRAINING SERVICES EDUCATIONAL/TRAINING SERVICES EDUCATIONAL/TRAINING SERVICES EDUCATIONAL/TRAINING SERVICES INFORMATION TECHNOLOGY SERVICES OTHER PROFESSIONAL SERVICES EDUCATIONAL/TRAINING SERVICES	15.00 342.72 450.00 309.12 1,083.83 60.00 13,950.00
CHAD TIMMON CHAD W ETHRIDGE CHRISTINA WHITING O'REAR CHRISTOPHER SCOTT LIGHTLE CIRCLE INDUSTRIES INC CITY OF AMARILLO CITY OF BAYTOWN CLASSMARKET PTY LTD	EDUCATIONAL/TRAINING SERVICES EDUCATIONAL/TRAINING SERVICES EDUCATIONAL/TRAINING SERVICES EDUCATIONAL/TRAINING SERVICES INFORMATION TECHNOLOGY SERVICES OTHER PROFESSIONAL SERVICES EDUCATIONAL/TRAINING SERVICES EDUCATIONAL/TRAINING SERVICES	15.00 342.72 450.00 309.12 1,083.83 60.00 13,950.00
CHAD TIMMON CHAD W ETHRIDGE CHRISTINA WHITING O'REAR CHRISTOPHER SCOTT LIGHTLE CIRCLE INDUSTRIES INC CITY OF AMARILLO CITY OF BAYTOWN CLASSMARKET PTY LTD CONTOUR COLLECTIVE LLC	EDUCATIONAL/TRAINING SERVICES EDUCATIONAL/TRAINING SERVICES EDUCATIONAL/TRAINING SERVICES EDUCATIONAL/TRAINING SERVICES INFORMATION TECHNOLOGY SERVICES OTHER PROFESSIONAL SERVICES EDUCATIONAL/TRAINING SERVICES EDUCATIONAL/TRAINING SERVICES OTHER PROFESSIONAL SERVICES	15.00 342.72 450.00 309.12 1,083.83 60.00 13,950.00 25.00 900.00
CHAD TIMMON CHAD W ETHRIDGE CHRISTINA WHITING O'REAR CHRISTOPHER SCOTT LIGHTLE CIRCLE INDUSTRIES INC CITY OF AMARILLO CITY OF BAYTOWN CLASSMARKET PTY LTD CONTOUR COLLECTIVE LLC CORINTH VETERINARY CLINIC PC	EDUCATIONAL/TRAINING SERVICES EDUCATIONAL/TRAINING SERVICES EDUCATIONAL/TRAINING SERVICES EDUCATIONAL/TRAINING SERVICES INFORMATION TECHNOLOGY SERVICES OTHER PROFESSIONAL SERVICES EDUCATIONAL/TRAINING SERVICES EDUCATIONAL/TRAINING SERVICES OTHER PROFESSIONAL SERVICES OTHER PROFESSIONAL SERVICES VETERINARY SERVICES	15.00 342.72 450.00 309.12 1,083.83 60.00 13,950.00 25.00 900.00 148.32
CHAD TIMMON CHAD W ETHRIDGE CHRISTINA WHITING O'REAR CHRISTOPHER SCOTT LIGHTLE CIRCLE INDUSTRIES INC CITY OF AMARILLO CITY OF BAYTOWN CLASSMARKET PTY LTD CONTOUR COLLECTIVE LLC CORINTH VETERINARY CLINIC PC CP&Y INC	EDUCATIONAL/TRAINING SERVICES EDUCATIONAL/TRAINING SERVICES EDUCATIONAL/TRAINING SERVICES EDUCATIONAL/TRAINING SERVICES EDUCATIONAL/TRAINING SERVICES INFORMATION TECHNOLOGY SERVICES OTHER PROFESSIONAL SERVICES EDUCATIONAL/TRAINING SERVICES EDUCATIONAL/TRAINING SERVICES OTHER PROFESSIONAL SERVICES VETERINARY SERVICES OTHER PROFESSIONAL SERVICES	15.00 342.72 450.00 309.12 1,083.83 60.00 13,950.00 25.00 900.00 148.32 9,619.62
CHAD TIMMON CHAD W ETHRIDGE CHRISTINA WHITING O'REAR CHRISTOPHER SCOTT LIGHTLE CIRCLE INDUSTRIES INC CITY OF AMARILLO CITY OF BAYTOWN CLASSMARKET PTY LTD CONTOUR COLLECTIVE LLC CORINTH VETERINARY CLINIC PC CP&Y INC CP&Y INC	EDUCATIONAL/TRAINING SERVICES EDUCATIONAL/TRAINING SERVICES EDUCATIONAL/TRAINING SERVICES EDUCATIONAL/TRAINING SERVICES EDUCATIONAL/TRAINING SERVICES INFORMATION TECHNOLOGY SERVICES OTHER PROFESSIONAL SERVICES EDUCATIONAL/TRAINING SERVICES EDUCATIONAL/TRAINING SERVICES OTHER PROFESSIONAL SERVICES VETERINARY SERVICES OTHER PROFESSIONAL SERVICES ARCHITECTURAL/ENGINEERING SERVICES	15.00 342.72 450.00 309.12 1,083.83 60.00 13,950.00 25.00 900.00 148.32 9,619.62 270,517.26 410.00 10,800.00
CHAD TIMMON CHAD W ETHRIDGE CHRISTINA WHITING O'REAR CHRISTOPHER SCOTT LIGHTLE CIRCLE INDUSTRIES INC CITY OF AMARILLO CITY OF BAYTOWN CLASSMARKET PTY LTD CONTOUR COLLECTIVE LLC CORINTH VETERINARY CLINIC PC CP&Y INC CP&Y INC CTN EDUCATIONAL SERVICES INC	EDUCATIONAL/TRAINING SERVICES EDUCATIONAL/TRAINING SERVICES EDUCATIONAL/TRAINING SERVICES EDUCATIONAL/TRAINING SERVICES EDUCATIONAL/TRAINING SERVICES INFORMATION TECHNOLOGY SERVICES OTHER PROFESSIONAL SERVICES EDUCATIONAL/TRAINING SERVICES EDUCATIONAL/TRAINING SERVICES OTHER PROFESSIONAL SERVICES VETERINARY SERVICES OTHER PROFESSIONAL SERVICES ARCHITECTURAL/ENGINEERING SERVICES EDUCATIONAL/TRAINING SERVICES	15.00 342.72 450.00 309.12 1,083.83 60.00 13,950.00 25.00 900.00 148.32 9,619.62 270,517.26 410.00 10,800.00 6,960.20
CHAD TIMMON CHAD W ETHRIDGE CHRISTINA WHITING O'REAR CHRISTOPHER SCOTT LIGHTLE CIRCLE INDUSTRIES INC CITY OF AMARILLO CITY OF BAYTOWN CLASSMARKET PTY LTD CONTOUR COLLECTIVE LLC CORINTH VETERINARY CLINIC PC CP&Y INC CP&Y INC CTN EDUCATIONAL SERVICES INC DARREL L RHYNE	EDUCATIONAL/TRAINING SERVICES EDUCATIONAL/TRAINING SERVICES EDUCATIONAL/TRAINING SERVICES EDUCATIONAL/TRAINING SERVICES INFORMATION TECHNOLOGY SERVICES OTHER PROFESSIONAL SERVICES EDUCATIONAL/TRAINING SERVICES EDUCATIONAL/TRAINING SERVICES OTHER PROFESSIONAL SERVICES OTHER PROFESSIONAL SERVICES VETERINARY SERVICES OTHER PROFESSIONAL SERVICES ARCHITECTURAL/ENGINEERING SERVICES EDUCATIONAL/TRAINING SERVICES ARCHITECTURAL/ENGINEERING SERVICES	15.00 342.72 450.00 309.12 1,083.83 60.00 13,950.00 25.00 900.00 148.32 9,619.62 270,517.26 410.00 10,800.00 6,960.20
CHAD TIMMON CHAD W ETHRIDGE CHRISTINA WHITING O'REAR CHRISTOPHER SCOTT LIGHTLE CIRCLE INDUSTRIES INC CITY OF AMARILLO CITY OF BAYTOWN CLASSMARKET PTY LTD CONTOUR COLLECTIVE LLC CORINTH VETERINARY CLINIC PC CP&Y INC CTY EDUCATIONAL SERVICES INC DARREL L RHYNE DARRELL L OWENS	EDUCATIONAL/TRAINING SERVICES EDUCATIONAL/TRAINING SERVICES EDUCATIONAL/TRAINING SERVICES EDUCATIONAL/TRAINING SERVICES INFORMATION TECHNOLOGY SERVICES OTHER PROFESSIONAL SERVICES EDUCATIONAL/TRAINING SERVICES EDUCATIONAL/TRAINING SERVICES OTHER PROFESSIONAL SERVICES VETERINARY SERVICES OTHER PROFESSIONAL SERVICES ARCHITECTURAL/ENGINEERING SERVICES EDUCATIONAL/TRAINING SERVICES ARCHITECTURAL/ENGINEERING SERVICES ERUCATIONAL/TRAINING SERVICES ARCHITECTURAL/ENGINEERING SERVICES FINANCIAL AND ACCOUNTING SERVICES	15.00 342.72 450.00 309.12 1,083.83 60.00 13,950.00 25.00 900.00 148.32 9,619.62 270,517.26 410.00 10,800.00 6,960.20 29,710.81
CHAD TIMMON CHAD W ETHRIDGE CHRISTINA WHITING O'REAR CHRISTOPHER SCOTT LIGHTLE CIRCLE INDUSTRIES INC CITY OF AMARILLO CITY OF BAYTOWN CLASSMARKET PTY LTD CONTOUR COLLECTIVE LLC CORINTH VETERINARY CLINIC PC CP&Y INC CP&Y INC CTN EDUCATIONAL SERVICES INC DARREL L RHYNE DARRELL L OWENS DATA BANK IMX LLC	EDUCATIONAL/TRAINING SERVICES EDUCATIONAL/TRAINING SERVICES EDUCATIONAL/TRAINING SERVICES EDUCATIONAL/TRAINING SERVICES INFORMATION TECHNOLOGY SERVICES OTHER PROFESSIONAL SERVICES EDUCATIONAL/TRAINING SERVICES EDUCATIONAL/TRAINING SERVICES OTHER PROFESSIONAL SERVICES OTHER PROFESSIONAL SERVICES VETERINARY SERVICES OTHER PROFESSIONAL SERVICES ARCHITECTURAL/ENGINEERING SERVICES EDUCATIONAL/TRAINING SERVICES ARCHITECTURAL/ENGINEERING SERVICES FINANCIAL AND ACCOUNTING SERVICES INFORMATION TECHNOLOGY SERVICES	15.00 342.72 450.00 309.12 1,083.83 60.00 13,950.00 25.00 900.00 148.32 9,619.62 270,517.26 410.00 10,800.00 6,960.20 29,710.81
CHAD TIMMON CHAD W ETHRIDGE CHRISTINA WHITING O'REAR CHRISTOPHER SCOTT LIGHTLE CIRCLE INDUSTRIES INC CITY OF AMARILLO CITY OF BAYTOWN CLASSMARKET PTY LTD CONTOUR COLLECTIVE LLC CORINTH VETERINARY CLINIC PC CP&Y INC CTN EDUCATIONAL SERVICES INC DARREL L RHYNE DARRELL L OWENS DATA BANK IMX LLC DAVID C MATLOCK	EDUCATIONAL/TRAINING SERVICES EDUCATIONAL/TRAINING SERVICES EDUCATIONAL/TRAINING SERVICES EDUCATIONAL/TRAINING SERVICES INFORMATION TECHNOLOGY SERVICES OTHER PROFESSIONAL SERVICES EDUCATIONAL/TRAINING SERVICES EDUCATIONAL/TRAINING SERVICES OTHER PROFESSIONAL SERVICES OTHER PROFESSIONAL SERVICES VETERINARY SERVICES OTHER PROFESSIONAL SERVICES ARCHITECTURAL/ENGINEERING SERVICES EDUCATIONAL/TRAINING SERVICES ARCHITECTURAL/ENGINEERING SERVICES EDUCATIONAL/TRAINING SERVICES ARCHITECTURAL/ENGINEERING SERVICES FINANCIAL AND ACCOUNTING SERVICES INFORMATION TECHNOLOGY SERVICES OTHER PROFESSIONAL SERVICES	15.00 342.72 450.00 309.12 1,083.83 60.00 13,950.00 25.00 900.00 148.32 9,619.62 270,517.26 410.00 10,800.00 6,960.20 29,710.81 10.00 550.00 1,539.51
CHAD TIMMON CHAD W ETHRIDGE CHRISTINA WHITING O'REAR CHRISTOPHER SCOTT LIGHTLE CIRCLE INDUSTRIES INC CITY OF AMARILLO CITY OF BAYTOWN CLASSMARKET PTY LTD CONTOUR COLLECTIVE LLC CORINTH VETERINARY CLINIC PC CP&Y INC CTN EDUCATIONAL SERVICES INC DARREL L RHYNE DARRELL L OWENS DATA BANK IMX LLC DAVID CERR	EDUCATIONAL/TRAINING SERVICES EDUCATIONAL/TRAINING SERVICES EDUCATIONAL/TRAINING SERVICES EDUCATIONAL/TRAINING SERVICES EDUCATIONAL/TRAINING SERVICES INFORMATION TECHNOLOGY SERVICES OTHER PROFESSIONAL SERVICES EDUCATIONAL/TRAINING SERVICES EDUCATIONAL/TRAINING SERVICES OTHER PROFESSIONAL SERVICES OTHER PROFESSIONAL SERVICES OTHER PROFESSIONAL SERVICES ARCHITECTURAL/ENGINEERING SERVICES EDUCATIONAL/TRAINING SERVICES ARCHITECTURAL/ENGINEERING SERVICES FINANCIAL AND ACCOUNTING SERVICES INFORMATION TECHNOLOGY SERVICES OTHER PROFESSIONAL SERVICES MEDICAL SERVICES VETERINARY SERVICES OTHER PROFESSIONAL SERVICES	15.00 342.72 450.00 309.12 1,083.83 60.00 13,950.00 25.00 900.00 148.32 9,619.62 270,517.26 410.00 10,800.00 6,960.20 29,710.81 10.00 550.00 1,539.51
CHAD TIMMON CHAD W ETHRIDGE CHRISTINA WHITING O'REAR CHRISTOPHER SCOTT LIGHTLE CIRCLE INDUSTRIES INC CITY OF AMARILLO CITY OF BAYTOWN CLASSMARKET PTY LTD CONTOUR COLLECTIVE LLC CORINTH VETERINARY CLINIC PC CP&Y INC CP&Y INC CTN EDUCATIONAL SERVICES INC DARREL L RHYNE DARRELL L OWENS DATA BANK IMX LLC DAVID C MATLOCK DAVID DERR DEARING VETERINARY CLINIC INC	EDUCATIONAL/TRAINING SERVICES EDUCATIONAL/TRAINING SERVICES EDUCATIONAL/TRAINING SERVICES EDUCATIONAL/TRAINING SERVICES EDUCATIONAL/TRAINING SERVICES INFORMATION TECHNOLOGY SERVICES OTHER PROFESSIONAL SERVICES EDUCATIONAL/TRAINING SERVICES EDUCATIONAL/TRAINING SERVICES OTHER PROFESSIONAL SERVICES OTHER PROFESSIONAL SERVICES OTHER PROFESSIONAL SERVICES ARCHITECTURAL/ENGINEERING SERVICES EDUCATIONAL/TRAINING SERVICES ARCHITECTURAL/ENGINEERING SERVICES FINANCIAL AND ACCOUNTING SERVICES INFORMATION TECHNOLOGY SERVICES OTHER PROFESSIONAL SERVICES MEDICAL SERVICES VETERINARY SERVICES OTHER PROFESSIONAL SERVICES OTHER PROFESSIONAL SERVICES	15.00 342.72 450.00 309.12 1,083.83 60.00 13,950.00 25.00 900.00 148.32 9,619.62 270,517.26 410.00 10,800.00 6,960.20 29,710.81 10.00
CHAD TIMMON CHAD W ETHRIDGE CHRISTINA WHITING O'REAR CHRISTOPHER SCOTT LIGHTLE CIRCLE INDUSTRIES INC CITY OF AMARILLO CITY OF BAYTOWN CLASSMARKET PTY LTD CONTOUR COLLECTIVE LLC CORINTH VETERINARY CLINIC PC CP&Y INC CTY OF DARREL L RHYNE DARREL L RHYNE DARRELL L OWENS DATA BANK IMX LLC DAVID C MATLOCK DAVID DERR DEARING VETERINARY CLINIC INC DEDICATED CONTROLS LLC	EDUCATIONAL/TRAINING SERVICES EDUCATIONAL/TRAINING SERVICES EDUCATIONAL/TRAINING SERVICES EDUCATIONAL/TRAINING SERVICES EDUCATIONAL/TRAINING SERVICES INFORMATION TECHNOLOGY SERVICES OTHER PROFESSIONAL SERVICES EDUCATIONAL/TRAINING SERVICES EDUCATIONAL/TRAINING SERVICES OTHER PROFESSIONAL SERVICES OTHER PROFESSIONAL SERVICES OTHER PROFESSIONAL SERVICES ARCHITECTURAL/ENGINEERING SERVICES EDUCATIONAL/TRAINING SERVICES ARCHITECTURAL/ENGINEERING SERVICES FINANCIAL AND ACCOUNTING SERVICES INFORMATION TECHNOLOGY SERVICES OTHER PROFESSIONAL SERVICES MEDICAL SERVICES VETERINARY SERVICES OTHER PROFESSIONAL SERVICES	15.00 342.72 450.00 309.12 1,083.83 60.00 13,950.00 25.00 900.00 148.32 9,619.62 270,517.26 410.00 10,800.00 6,960.20 29,710.81 10.00 550.00 1,539.51 3,775.00

Texas Parks and Wildlife Department (802) Schedule of Professional/Consulting Fees and Legal Service Fees (Continued) For the fiscal year ended August 31, 2022

NAME	TYPE OF SERVICES RENDERED	AMOUNT
PROFESSIONAL/CONSULTING FEES		
ELANEY MEETING AND EVENT MANAGEMENT	EDUCATIONAL/TRAINING SERVICES	400.00
ENNYS LOCK AND KEY INC	OTHER PROFESSIONAL SERVICES	266.51
IAMONDBACK AUTOMOTIVE ACCESSORIES INC	OTHER PROFESSIONAL SERVICES	30.00
ISCOVERY MEDICAL NETWORK MATAGORDA LLC	MEDICAL SERVICES	81.24
IVERS ALERT NETWORK INC	EDUCATIONAL/TRAINING SERVICES	10.00
NA SOLUTIONS INC	VETERINARY SERVICES	6,413.00
ON CARTER	EDUCATIONAL/TRAINING SERVICES	360.72
ON HODGES	OTHER PROFESSIONAL SERVICES	57.36
R GEORGE R MOUNT	MEDICAL SERVICES	1,000.00
UTCH BAUGHMAN	EDUCATIONAL/TRAINING SERVICES	311.52
AST TEXAS VETERINARY SERVICES PC	VETERINARY SERVICES	689.28
CS SOUTHWEST LPP	ARCHITECTURAL/ENGINEERING SERVICES	10,136.25
DWARD J PLANT	EDUCATIONAL/TRAINING SERVICES	311.52
KS ENTERPRISES INC DBA DIVERS DEPOT	EDUCATIONAL/TRAINING SERVICES	200.00
MT AGENCY LLC	EDUCATIONAL/TRAINING SERVICES	3,000.00
NERGY ENGINEERING	ARCHITECTURAL/ENGINEERING SERVICES	(6,155.54)
NERGY ENGINEERING ASSOCIATES INC	ARCHITECTURAL/ENGINEERING SERVICES	21,901.56
NPROTEC INC/HIBBS AND TODD INC	ARCHITECTURAL/ENGINEERING SERVICES	1,170.00
NPROTEC/HIBBS & TODD INC	ARCHITECTURAL/ENGINEERING SERVICES	106,439.95
URONFINS XENCO LLC	OTHER PROFESSIONAL SERVICES	122.50
XAMWORKS LLC	CONSULTANT SERVICES - OTHER	1,350.00
XPEDITION SCHOOL FUND	EDUCATIONAL/TRAINING SERVICES	2,700.00
ARMER ENVIRONMENTAL GROUP LLC	ARCHITECTURAL/ENGINEERING SERVICES	2,950.60
BI- LEEDA	EDUCATIONAL/TRAINING SERVICES	3,825.00
IN & FUR FILMS PRODUCTIONS LLC	EDUCATIONAL/TRAINING SERVICES	400.00
IN ADDICT ANGLER FOUNDATION	EDUCATIONAL/TRAINING SERVICES	311.52
IRESTONE COMPLETE AUTO CARE	OTHER PROFESSIONAL SERVICES	169.75
ORD POWELL & CARSON ARCH & PLAN INC	OTHER PROFESSIONAL SERVICES	1,567.90
ORD POWELL & CARSON ARCH & PLAN INC	ARCHITECTURAL/ENGINEERING SERVICES	149,028.09
ORT WORTH ANIMAL EMERGENCY CLINIC	VETERINARY SERVICES	572.99
REESE & NICHOLS INC	ARCHITECTURAL/ENGINEERING SERVICES	70,103.84
RIENDS OF BRAZORIA WILDLIFE REFUGES	EDUCATIONAL/TRAINING SERVICES	1,000.00
ARVER ENGINEERS LLC	ARCHITECTURAL/ENGINEERING SERVICES	194,301.14
ERALD R HAMON	EDUCATIONAL/TRAINING SERVICES	339.72
ILLESPIE VETERINARY CENTER	VETERINARY SERVICES	550.31
SLOBAL HEALTH CONSULTANTS PLLC	MEDICAL SERVICES	775.00
SLOCK PROFESSIONAL INC	EDUCATIONAL/TRAINING SERVICES	750.00
RAEBER SIMMONS & COWAN INC	ARCHITECTURAL/ENGINEERING SERVICES	1,728.92
ROUND PENETRATING RADAR SYSTEMS LLC	OTHER PROFESSIONAL SERVICES	11,300.00
SBS BATENHORST INC	ARCHITECTURAL/ENGINEERING SERVICES	28,894.72
UARDIAN ALLIANCE TECHNOLOGIES INC	MEDICAL SERVICES	100.00
ULF COAST HARDWARE LLC DBA ACE HARDWARE	OTHER PROFESSIONAL SERVICES	18.32
ALFF ASSOCAITES INC	ARCHITECTURAL/ENGINEERING SERVICES	657,211.57
ALFF ASSOCIATES INC	ARCHITECTURAL/ENGINEERING SERVICES	329,611.60
DR ENGINEERING INC	ARCHITECTURAL/ENGINEERING SERVICES	342,789.23
ENRY DUSEK	OTHER PROFESSIONAL SERVICES	1,685.00
IIP-O TAXIDERMY LLC	OTHER PROFESSIONAL SERVICES	598.98
OGEYE INC	CONSULTANT SERVICES - OTHER	136.00
UITT-ZOLLARS INC	ARCHITECTURAL/ENGINEERING SERVICES	317,370.13
UTSON GALLAGHER INC	ARCHITECTURAL/ENGINEERING SERVICES	50,691.43
NFOJINI INC	INFORMATION TECHNOLOGY SERVICES	179,620.00
NNOSOUL INC	INFORMATION TECHNOLOGY SERVICES	98,908.00
NTERNATIONAL DARK SKY ASSOCIATION INC	OTHER PROFESSIONAL SERVICES	250.00
NTERNATIONAL SOCIETY OF ARBORCULTURE	EDUCATIONAL/TRAINING SERVICES	295.00
NTERNATIONAL SOCIETY OF ARBORCULTURE	OTHER PROFESSIONAL SERVICES	285.00
& J OILFIELD ELECTRIC CO INC	OTHER PROFESSIONAL SERVICES	1,320.50
		275.52
ACK R GILLIS	EDUCATIONAL/TRAINING SERVICES	+ +
AMES MICHAEL MULLENWEG	EDUCATIONAL/TRAINING SERVICES	293.52
AMES MICHAEL MULLENWEG AY L GRUHLKEY MD PA	EDUCATIONAL/TRAINING SERVICES MEDICAL SERVICES	293.52 120.00
AMES MICHAEL MULLENWEG	EDUCATIONAL/TRAINING SERVICES	293.52

Texas Parks and Wildlife Department (802) Schedule of Professional/Consulting Fees and Legal Service Fees (Continued) For the fiscal year ended August 31, 2022

NAME	TYPE OF SERVICES RENDERED	AMOUNT
PROFESSIONAL/CONSULTING FEES		
JESUS ROSALES	OTHER PROFESSIONAL SERVICES	1,500.00
JLFIVE CORPORATION	VETERINARY SERVICES VETERINARY SERVICES	470.00
JODY HOLLAND INC	EDUCATIONAL/TRAINING SERVICES	3,000.00
JOHN E REID AND ASSOCIATES INC	EDUCATIONAL/TRAINING SERVICES	550.00
JONATHAN GAY	EDUCATIONAL/TRAINING SERVICES	371.82
JONES & CARTER INC	ARCHITECTURAL/ENGINEERING SERVICES	41,605.20
JQ ENGINEERING L L P	ARCHITECTURAL/ENGINEERING SERVICES	253.00
JUAN ANTONIO ZARZOZA	EDUCATIONAL/TRAINING SERVICES	800.00
KARA PITTMAN	VETERINARY SERVICES	10,012.50
KSA ENGINEERS	ARCHITECTURAL/ENGINEERING SERVICES	556,318.69
LEC ENGINEERING INC	ARCHITECTURAL/ENGINEERING SERVICES	6,790.00
LOCKWOOD ANDREWS & NEWNAM INC	ARCHITECTURAL/ENGINEERING SERVICES	5,980.00
LONNIE OMAR BROWN	EDUCATIONAL/TRAINING SERVICES	327.39
LOWER COLORADO RIVER AUTHORITY	OTHER PROFESSIONAL SERVICES	471.00
LUBBOCK MOTORS-F INC	OTHER PROFESSIONAL SERVICES	225.00
MARGARET HOOGSTRA	EDUCATIONAL/TRAINING SERVICES	500.00
MARGARET HOOGSTRA	EDUCATIONAL/TRAINING SERVICES EDUCATIONAL/TRAINING SERVICES	254.16
MARK LANGE	OTHER PROFESSIONAL SERVICES	20.00
MATSONS LABORATORY LLC	VETERINARY SERVICES VETERINARY SERVICES	2,354.46
MAURICIO GONZALEZ	EDUCATIONAL/TRAINING SERVICES	360.72
MCCOY COLLABORATIVE PRESERVATION ARCHITECTURE PLLC	ARCHITECTURAL/ENGINEERING SERVICES	20,233.39
MCKINNEY YORK ARCHITECTS	ARCHITECTURAL/ENGINEERING SERVICES ARCHITECTURAL/ENGINEERING SERVICES	110,046.39
MCNEASE DRUGS CO	MEDICAL SERVICES	1,140.00
		266.54
MEDIC FIRST AID INTERNATIONAL INC	EDUCATIONAL/TRAINING SERVICES	-
MICHAEL COPPIC	OTHER PROFESSIONAL SERVICES	8.10
MICHAEL G CORNETT	EDUCATIONAL/TRAINING SERVICES	236.16
MICHAEL G SABBETH	EDUCATIONAL/TRAINING SERVICES	600.00
MICHAEL ROBINSON	EDUCATIONAL/TRAINING SERVICES	360.72
MICHAEL SCHERER	EDUCATIONAL/TRAINING SERVICES	364.92
MICHAEL THOMAS	EDUCATIONAL/TRAINING SERVICES	360.72
MIDTOWN PERSONNEL INC	INFORMATION TECHNOLOGY SERVICES	24,503.67
MWM DESIGN GROUP INC	ARCHITECTURAL/ENGINEERING SERVICES	22,662.50
NATIONAL ASSOCIATION INTERPRETERS	EDUCATIONAL/TRAINING SERVICES	85.00
NATIONAL ASSOCIATION OF CONSERVATION LAW	EDUCATIONAL/TRAINING SERVICES	750.00
NATIONAL RECREATION AND PARK ASSOC	OTHER PROFESSIONAL SERVICES	244.00
NEGRETE & KOLAR ARCHITECTS	ARCHITECTURAL/ENGINEERING SERVICES	106,570.50
NEOS CONSULTING GROUP LLC	INFORMATION TECHNOLOGY SERVICES	200,000.00
NEUBUS INC	INFORMATION TECHNOLOGY SERVICES	24,960.81
NEWTRON BEAUMONT LLC	OTHER PROFESSIONAL SERVICES	5,500.00
NON TYPICAL	COMPUTER SERVICES-STATEWIDE TECHNOLOGY CENTER	15.00
NORMAN T MOORE	EDUCATIONAL/TRAINING SERVICES	324.72
OCCIPITAL INC	DATA PROCESSING SERVICES	293.10
OFFICE DEPOT	COMPUTER SERVICES-STATEWIDE TECHNOLOGY CENTER	49.99
ONLINE PEST CONTROL COURSES LLC	EDUCATIONAL/TRAINING SERVICES	65.00
OPERATIONAL SUPPORT SERVICES INC	EDUCATIONAL/TRAINING SERVICES	140.00
PARKER COUNTY	EDUCATIONAL/TRAINING SERVICES	101.99
PAUL LOCKLEAR	EDUCATIONAL/TRAINING SERVICES	360.72
PAUL WALKER	EDUCATIONAL/TRAINING SERVICES	342.72
PAYPAL	EDUCATIONAL/TRAINING SERVICES	87.50
PDG ARCHITECTS	ARCHITECTURAL/ENGINEERING SERVICES	87,838.95
PEDERNALES VETERINARY CENTER LLC	VETERINARY SERVICES	290.25
PILOT INSTITUTE LLC	EDUCATIONAL/TRAINING SERVICES	471.00
PRECISION TASK GROUP INC	INFORMATION TECHNOLOGY SERVICES	7,995.00
PREFERRED HOSPITAL LEASING ELDORADO INC	MEDICAL SERVICES	138.00
PREMIER RECREATION MANAGEMENT SERVICES LLC	EDUCATIONAL/TRAINING SERVICES	3,815.00
PROCESS ENGINEERED EQUIPMENT CORP	ARCHITECTURAL/ENGINEERING SERVICES	22,741.50
PROFESSIONAL SERVICE INDUSTRIES INC	OTHER PROFESSIONAL SERVICES	68,237.70
PROFESSIONAL SERVICE INDUSTRIES INC	ARCHITECTURAL/ENGINEERING SERVICES	95,470.86
PSD INK CO	OTHER PROFESSIONAL SERVICES	530.00
PSI SERVICES LLC	EDUCATIONAL/TRAINING SERVICES	350.00
QUIDDITY ENGINEERING LLC	ARCHITECTURAL/ENGINEERING SERVICES	12,240.54

Texas Parks and Wildlife Department (802) Schedule of Professional/Consulting Fees and Legal Service Fees (Continued) For the fiscal year ended August 31, 2022

NAME	TYPE OF SERVICES RENDERED	AMOUNT
PROFESSIONAL/CONSULTING FEES		
RABA-KISTNER CONSULTANTS INC	ARCHITECTURAL/ENGINEERING SERVICES	9,237.05
RANKIN VETERINARY CLINIC PLLC	VETERINARY SERVICES	344.30
REGENTS OF UNIV OF CALIFORNIA-DAVIS	VETERINARY SERVICES	2,273.00
REGION XI EDUCATION SERVICE CENTER	EDUCATIONAL/TRAINING SERVICES	4,000.00
RICHTER ASSOCIATES ARCHITECTS INC	ARCHITECTURAL/ENGINEERING SERVICES	13,896.90
ROBERT CAPPALLO	EDUCATIONAL/TRAINING SERVICES	342.72
ROBERT STEVEN MORSE	OTHER PROFESSIONAL SERVICES	374.80
ROBERT WALDRON PC	VETERINARY SERVICES	1,453.60
RPI ELECTRICAL SOLUTIONS LLC	ARCHITECTURAL/ENGINEERING SERVICES	5,399.81
SAFELITE	OTHER PROFESSIONAL SERVICES	89.98
SAN ANTONIO PET CARE NORTHWEST PC	VETERINARY SERVICES	244.85
SCHAUMBURG & POLK INC	ARCHITECTURAL/ENGINEERING SERVICES	170,190.91
SCIENCE TEACHERS ASSOCIATION OF TEXAS	EDUCATIONAL/TRAINING SERVICES	500.00
SHIPMAN COMMUNICATIONS INC	OTHER PROFESSIONAL SERVICES	285.00
SKINNY CAT SOFTWARE LLC	DATA PROCESSING SERVICES	123,120.00
SOUTH CENTRAL SUPPLY LLC	EDUCATIONAL/TRAINING SERVICES	256.56
SOUTHEASTERN ASSOC OF FISH AND WILDLIFE AGENCIES	CONSULTANT SERVICES - OTHER	5,000.00
SOUTHEASTERN ASSOC OF FISH AND WILDLIFE AGENCIES	EDUCATIONAL/TRAINING SERVICES	10,000.00
SPECIALIZED SAFETY TRAINING INC	EDUCATIONAL/TRAINING SERVICES EDUCATIONAL/TRAINING SERVICES	700.00
SPUR VETERINARY HOSPITAL	VETERINARY SERVICES VETERINARY SERVICES	3,210.20
STATE PARK SUPPLIES LLC	EDUCATIONAL/TRAINING SERVICES	279.29
STATE PARK SUPPLIES LLC	COMPUTER SERVICES-STATEWIDE TECHNOLOGY CENTER	53.65
STEPHEN A YELENOSKY	OTHER PROFESSIONAL SERVICES	800.00
STRIPES AND MORE LLC	OTHER PROFESSIONAL SERVICES OTHER PROFESSIONAL SERVICES	185.00
SUPERIOR ALARMS	OTHER PROFESSIONAL SERVICES OTHER PROFESSIONAL SERVICES	180.00
SURVEYING AND MAPPING LLC	OTHER PROFESSIONAL SERVICES OTHER PROFESSIONAL SERVICES	48,681.00
SURVEYING AND MAPPING LLC	ARCHITECTURAL/ENGINEERING SERVICES	
	OTHER PROFESSIONAL SERVICES	16,343.98 409.34
SURVEYMONKEY COM		++
SWA GROUP INC	ARCHITECTURAL/ENGINEERING SERVICES	104,952.57
SYDNEY D COMMANDER	OTHER PROFESSIONAL SERVICES	8,500.00
TERLINGUA FIRE & EMS INC	EDUCATIONAL/TRAINING SERVICES	120.00
TERRACON CONSULTANTS INC	OTHER PROFESSIONAL SERVICES ARCHITECTURAL/ENGINEERING SERVICES	3,272.36 102,709.04
TERRACON CONSULTANTS INC		
TEXAS A&M AGRILIFE EXTENSION SERVICE	EDUCATIONAL/TRAINING SERVICES	40.00
TEXAS A&M AGRILIFE EXTENSION SERVICE - ADMIN SERV	EDUCATIONAL/TRAINING SERVICES	35.00
TEXAS A&M ENGINEERING EXTENSION SERVICE	EDUCATIONAL/TRAINING SERVICES	9,381.40
TEXAS ASSOCIATION OF MUSEUMS	EDUCATIONAL/TRAINING SERVICES	50.00
TEXAS CHAPTER OF THE WILDLIFE SOCIETY	EDUCATIONAL/TRAINING SERVICES	775.00
TEXAS CHILDREN IN NATURE	FINANCIAL AND ACCOUNTING SERVICES	10,000.00
TEXAS COMMISSION ON ENVIRONMENTAL QUALITY	EDUCATIONAL/TRAINING SERVICES	111.00
TEXAS COMMISSION ON LAW ENFORCEMENT	EDUCATIONAL/TRAINING SERVICES	200.00
TEXAS COMPTROLLER OF PUBLIC ACCOUNTS	EDUCATIONAL/TRAINING SERVICES	75.00
TEXAS CREDIT CARD PROCUREMENT PROGRAM	EDUCATIONAL/TRAINING SERVICES	950.00
TEXAS CREDIT CARD PROCUREMENT PROGRAM	VETERINARY SERVICES	2,757.07
TEXAS DEPARTMENT OF PUBLIC SAFETY	OTHER PROFESSIONAL SERVICES	1,841.02
TEXAS DEPARTMENT OF TRANSPORTATION	ARCHITECTURAL/ENGINEERING SERVICES	553.79
TEXAS DEPT OF INFORMATION RESOURCES	COMPUTER SERVICES-STATEWIDE TECHNOLOGY CENTER	4,287,242.20
TEXAS DISPOSAL SYSTEMS	ARCHITECTURAL/ENGINEERING SERVICES	775.00
TEXAS ENVIRONMENTAL LAW ENFORCEMENT ASSOCIATION	EDUCATIONAL/TRAINING SERVICES	740.00
TEXAS FOREST SERVICE	EDUCATIONAL/TRAINING SERVICES	100.00
TEXAS MUNICIPAL POLICE ASSOCIATION	EDUCATIONAL/TRAINING SERVICES	125.00
TEXAS RURAL WATER ASSOCIATION	EDUCATIONAL/TRAINING SERVICES	750.00
TEXAS VETERINARY MEDICAL DIAGNOSTIC LABORATOR	VETERINARY SERVICES	388,334.38
TEXAS WATER UTILITIES ASSOCIATION	EDUCATIONAL/TRAINING SERVICES	475.00
THE WT GROUP LLC	CONSULTANT SERVICES - OTHER	173,222.01
THE WT GROUP LLC	ARCHITECTURAL/ENGINEERING SERVICES	216,422.94
THOMAS FITZGERALD	EDUCATIONAL/TRAINING SERVICES	306.72
TIM GEBAUER	EDUCATIONAL/TRAINING SERVICES	204.96
TOLUNAY-WONG ENGINEERS INC	ARCHITECTURAL/ENGINEERING SERVICES	13,344.63
TOM S TALBERT MD PLLC	MEDICAL SERVICES	154.50
TONY MIKE GAGE	CONSULTANT SERVICES - OTHER	250.00

Texas Parks and Wildlife Department (802) Schedule of Professional/Consulting Fees and Legal Service Fees (Concluded)

For the fiscal year ended August 31, 2022

NAME	TYPE OF SERVICES RENDERED	AMOU	NT
TRACEY L PROTHRO	EDUCATIONAL/TRAINING SERVICES		342.72
TREANOR ARCHITECTS	OTHER PROFESSIONAL SERVICES	16,	,100.15
TREANOR ARCHITECTS	ARCHITECTURAL/ENGINEERING SERVICES	153	,254.90
TRIAD MARINE & INDUSTRIAL SUPPLY	OTHER PROFESSIONAL SERVICES	1,	,395.62
UNDERCURRENT NEW LLC	OTHER PROFESSIONAL SERVICES		415.00
UNIVERSITY OF MISSOURI	EDUCATIONAL/TRAINING SERVICES		275.00
UNIVERSITY OF TEXAS AT AUSTIN	EDUCATIONAL/TRAINING SERVICES		,038.50
UNIVERSITY OF TEXAS HEALTH CENTER AT TYLER	MEDICAL SERVICES	1	,557.00
VENEGAS ENGINEERING MANAGEMENT	ARCHITECTURAL/ENGINEERING SERVICES		,156.30
VETERINARY SPECIALIST OF NA LLC	VETERINARY SERVICES		,702.41
W B PATTERSON IV DVM PC	VETERINARY SERVICES		,068.00
WASHINGTON GAME WARDEN ASSN	EDUCATIONAL/TRAINING SERVICES		,080.00
WASHINGTON STATE UNIVERSITY	VETERINARY SERVICES		,949.00
WHOOSTER INC	DATA PROCESSING SERVICES		,200.00
WHYCALL EXPERIANCE LLC	EDUCATIONAL/TRAINING SERVICES		,700.00
WILLIAM D O'HARA	WITNESS FEES - CIVIL PROCEEDINGS AND EXPERT WITNESSES		,303.56
WILLIAM S GORDON	OTHER PROFESSIONAL SERVICES		,900.00
WILLIAM SLAUGHTER	EDUCATIONAL/TRAINING SERVICES		342.99
WILSON ROBERTSON & CORNELIUS PC	OTHER PROFESSIONAL SERVICES	- 1 1	900.00
WINDING CREEK OUTFITTERS LLC	EDUCATIONAL/TRAINING SERVICES		,000.00
WISS JANNEY ELSTNER ASSOCIATES INC	ARCHITECTURAL/ENGINEERING SERVICES		,348.75
WISS JANNEY ELSTNER ASSOICIATES INC	ARCHITECTURAL/ENGINEERING SERVICES		,951.52
WORKQUEST-SERVICES	OTHER PROFESSIONAL SERVICES		,354.00
ZAKARIA SIHALLA	OTHER PROFESSIONAL SERVICES	1,	,550.00
	Total, Professional/Consulting Fees	\$ 12,232	970 22
LEGAL SERVICE FEES	iotai, riolessionai/Consulting rees	\$ 12,232	0/3.32
	LECAL SERVICES		154.03
KOWERT HOOD MUNYON RANKIN & GOETZEL P C	LEGAL SERVICES Total Legal Service Food	- 1 1	154.02
	Total, Legal Service Fees	, ş	154.02
1			
		<u> </u>	
	Total, Professional/Consulting Fees and Legal Service Fees	\$ 12,233	,033.34

 $Note: \ \ Negative \ amounts \ are \ a \ result \ of \ comptroller \ object \ corrections, \ warrant \ cancellations, \ credits \ and/or \ reversal \ of \ prior \ year \ accruals.$

Texas Parks and Wildlife Department (802) Schedule of Aircraft Operation

For the fiscal year ended August 31, 2022

AIRCRAFT COSTS

Year Model Serial Number FAA Registration Number	1984 CESSNA U206G U20606822 6610R	2009 CESSNA T206H T20608939 52854	2014 AIRBUS AS350B3 7823 350PW	TOTALS
Direct Operating Costs				
Fuels and Lubricants	-	18,643.13	66,512.35	85,155.48
Maintenance and Repair	-	24,778.97	111,206.32	135,985.29
Fixed Costs				
Insurance Premiums	-	1,743.00	53,684.00	55,427.00
Rental of Space	-	3,600.00	3,235.00	6,835.00
Miscellaneous Operating	-	-	-	=
Total Costs	-	48,765.10	234,637.67	283,402.77

MISCELLANEOUS COSTS

 Aircraft Rental or Lease
 670,828.50

 Salaries and Fringe Benefits
 611,667.05

 Subscriptions/Periodicals/Information Services
 110,689.87

 Registration Fees - Employee Training
 29,201.50

 Other Overhead Costs
 29,177.47

UNMANNED AIRCRAFT COSTS

Division	Make/Model	Serial Number	FAA Registration Number	Operating Costs
COASTAL FISHERIES	3D ROBOTICS SOLO	S111A5501851	270TX	-
COASTAL FISHERIES	DJI PHANTOM 3 ADVANCED	CH052327326497	778PT	315.00
COASTAL FISHERIES	TYPHOON Q500 4K	YU15230378B04B01	780CX	
WILDLIFE	DJI PHANTOM 3 PROFESSION	P76DCG20017176	731KT	DEACTIVATED
WILDLIFE	DJI PHANTOM 2	BE132153166888	769QT	DEACTIVATED
WILDLIFE	EBEE+	EP0112722	FA3MRXNTLW	
WILDLIFE	DJI MATRICE 200	0FZDF6M0P20169	FA3W39HKF3	1,073.00
STATE PARKS	ATLAS 1 QUADCOPTER	AA13100	763PT	-
INLAND FISHERIES	DJI PHANTOM 4 PRO+ V2.0	11UCF7X0A50023	UNREGISTERED	
INLAND FISHERIES	DJI PHANTOM 4 PRO+ V2.0	11UCF7P0A51120	UNREGISTERED	-
INLAND FISHERIES	SENSEFLY EBEE SQ	ES0108883	FA3K497Y39	-
COMMUNICATIONS	DJI PHANTOM 4 PRO	0AXCE6G0A31401	FA3XT3LF9R	-
COMMUNICATIONS	DJI PHANTOM 4	07DDD4N0B10526	FA3NRLECHN	=
COMMUNICATIONS	DJI PHANTOM 4	07DJE3F0C10198	FA3CTMTMRW	326.00
COMMUNICATIONS	DRONE UAV DJI MAVIC 2 PRO	163CG9HR0A1RYC	FA334F9NNE	•
COMMUNICATIONS	Autel EVO II Pro 6K Rugged Bun	HV9921231951	FA3F4YPW3F	0.00
COMMUNICATIONS	DJI Mini 2; MFR# CP.MA.0000031	3Q4CJ7C3A30P6E	EXEMPT N/A	615.00
COMMUNICATIONS	DRONE DJI MINI 2	3Q4CJ7C3A30PSY	EXEMPT N/A	0.00
COMMUNICATIONS	DJI MAVIC 3 Pro	1581F45TB21B61AE02DR	FA3TKXTAWW	4,059.00
STATE PARKS	MAVIC 2 ZOOM	0M6DF6T001KV2F	FA39YLYFEK	-
STATE PARKS	MAVIC 2 ZOOM ENTERPRISE	0M6DFAH001MPGW	FA3KA7XYKE	5.00
STATE PARKS	MAVIC 2 ZOOM ENTERPRISE	0M6DG48D0138V8	FA3NRXY3PN	5.00
STATE PARKS	DJI MAVIC 2 ZOOM	0M6DFAH001R190	FA3KA7W7FK	=
STATE PARKS	DJI MAVIC 2 ENTERPRISE ZOOM	2763G8P001V012	FA39EPY7WT	
STATE PARKS	MAVIC 2 ZOOM ENTERPRISE	276DFAJ0017VVP	FA37EKEFRE	5.00
STATE PARKS	MAVIC 2 ZOOM ENTERPRISE	276DFAJ001LH4N	FA37EK3WH9	=
STATE PARKS	MAVIC 2 ZOOM ENTERPRISE	276DFAK001FH8M	FA37EK7PLW	5.00

Texas Parks and Wildlife Department (802) Schedule of Aircraft Operation (Continued) For the fiscal year ended August 31, 2022

UNMANNED AIRCRAFT COSTS

Division	Make/Model	Serial Number	FAA Registration Number	Operating Costs
STATE PARKS	MAVIC 2 ZOOM ENTERPRISE	276DFAP001US01	FA37EKALNM	5.00
	MAVIC 2 ZOOM ENTERPRISE			3.00
STATE PARKS STATE PARKS		3N3BH4A00200HS AA13100	UNREGISTERED 763PT	-
	ATLAS 1 QUADCOPTER GOPRO KARMA	E5112324587498	FA34WEXHC9	-
STATE PARKS	UAV PHANTOM III	P76DCG18067438	UNREGISTERED	
STATE PARKS				
STATE PARKS	DJI DRONE, MAVIC 2 ENTERPRISE	4GCCJ58R0A09L6	UNREGISTERED	-
STATE PARKS	DJI DRONE, MAVIC 2 ENTERPRISE	4GCCJ5CR0A09R6	UNREGISTERED	
STATE PARKS	DJI DRONE, MAVIC 2 ENTERPRISE	4GCCJ5RR0A0C5X	UNREGISTERED	-
STATE PARKS	DJI DRONE, MAVIC 2 ENTERPRISE	4GCCJ5RR0A0C7K	UNREGISTERED	-
STATE PARKS	DJI DRONE, MAVIC 2 ENTERPRISE	4GCCJ5UR0A0CXB	UNREGISTERED	-
STATE PARKS	DJI DRONE, MAVIC 2 ENTERPRISE	4GCCJ5UR0A0CXR	UNREGISTERED	-
STATE PARKS	DJI MAVIC 2 ENTERPRISE ZOOM	2763G8P001V012	FA39EPY7WT	
STATE PARKS	DJI Drone, Mavic 2 Enterprise	4GCCJ58R0A09L6	FAA Registration In Process	2,221.99
STATE PARKS	DJI Drone, Mavic 2 Enterprise	4GCCJ5CR0A09R6	FAA Registration In Process	203.62
STATE PARKS	DJI Drone, Mavic 2 Enterprise	4GCCJ5RR0A0C5X	FAA Registration In Process	118.99
STATE PARKS	DJI Drone, Mavic 2 Enterprise	4GCCJ5RR0A0C7K	FAA Registration In Process	118.99
STATE PARKS	DJI Drone, Mavic 2 Enterprise	4GCCJ5UR0A0CXB	FAA Registration In Process	118.99
STATE PARKS	DJI Drone, Mavic 2 Enterprise	4GCCJ5UR0A0CXR	FAA Registration In Process	118.99
WILDLIFE	YUNEEC H520	YU17510011B11A01	FA394AFPMY	337.65
WILDLIFE	DJI MATRICE 600 PRO (WITH IGNIS)	M80DGAK00385E2	FA39NFMPAX	2,000.00
WILDLIFE	DJI PHANTOM 4 PRO 2	11UCF7N0A0472	FA3C9L9XLN	-
WILDLIFE	DJI MAVIC 2 PRO	163DF9W0011RB2	FA3ER3E93H	-
WILDLIFE	DJI MAVIC 2 ZOOM	0M6DF9D001Z380	FA3HRA4YAH	-
WILDLIFE	PARROT / ANAFI THERMAL	PS728120AC9J003251	FA3TC4ERCT	471.55
WILDLIFE	PARROT / ANAFI THERMAL	PS728120AC9J003108	FA3TC4HMFL	-
WILDLIFE	PARROT / ANAFI THERMAL	PS728120AC9J003088	FA3TC4LHKA	-
WILDLIFE	PARROT / ANAFI THERMAL	PS728120AC9J003113	FA3TC4NCMX	-
WILDLIFE	PARROT / ANAFI THERMAL	PS728120AC9J003114	FA3TC4R7PN	-
WILDLIFE	DJI MAVIC 2 ENTERPRISE DUAL	298DG4H001UDWK	FA3WLWYA37	-
WILDLIFE	DJI MAVIC 2 PRO	163DFB80016WJ3	FA3TKTLR9F	-
WILDLIFE	DJI Mavic 2 Enterprise Dual	298CH8KR0A0JPJ	FA39EFTLF3	-
WILDLIFE	DJI Mavic 2 Enterprise Dual	2983J5M001L014	FA3KPEXXMX	-
WILDLIFE	DJI Mavic 2 Pro	163DFBM001WN15	FA3FMWCRAY	-
LAW ENFORCEMENT	DJI MAVIC 2 ZOOM	0M6DF8G001N2SB	FA3MC99RCA	5.00
LAW ENFORCEMENT	DJI MAVIC 2 ZOOM	0M6DF8Q001B901	FA3MC9KCMF	5.00
LAW ENFORCEMENT	DJI MAVIC 2 ZOOM	0M6DF8U001083F	FA3MC9CMFY	5.00
LAW ENFORCEMENT	DJI MAVIC 2 ZOOM	0M6DF8Q001Y8U8	FA3MC9M7P4	383.00
LAW ENFORCEMENT	DJI MAVIC 2 ZOOM	0M6DF8Q0015E60	FA3MC9FHKP	5.00
LAW ENFORCEMENT	DJI MAVIC 2 ZOOM	0M6CGC4R0A134A	FA3T3NLCFL	-
LAW ENFORCEMENT	AUTEL EVO 2 DUAL	HV5920165242	FA3HYN7R7X	-
LAW ENFORCEMENT	AUTEL EVO 2 DUAL	HV5920361906	FA3HYNL7LR	-
LAW ENFORCEMENT	DJI MAVIC 2 ENTERPRISE ZOOM	276DFBC001M710	FA3NAKF7R9	-
LAW ENFORCEMENT	DJI MAVIC 2 ENTERPRISE ZOOM	276DFAK001ULB9	FA374WF77Y	-
LAW ENFORCEMENT	DJI MAVIC 2 ENTERPRISE ZOOM	276DFB5001ZLGH	FA3NAKHYW3	-
LAW ENFORCEMENT	DJI MAVIC 2 ENTERPRISE ZOOM	276DFAJ0019640	FA39L7R4NT	5.00
LAW ENFORCEMENT	DJI MAVIC 2 ENTERPRISE ZOOM	276DFAP001LKKX	FA39L7TXRN	-
LAW ENFORCEMENT	DJI MAVIC 2 ENTERPRISE DUAL	298DG2N001CNZC	FA39L7NAL4	5.00
LAW ENFORCEMENT	DJI MAVIC MINI	1SDLGCT204017S	FA3AFW93EE	488.00
LAW ENFORCEMENT	DJI MAVIC MINI	1SDLGCE2040159	FA33REKRLH	5.00
LAW ENFORCEMENT	DJI MAVIC 2 ENTERPRISE ZOOM	276DFBC001PZ40	FA3EHXKPTR	586.50
LAW ENFORCEMENT	DJI MAVIC 2 ENTERPRISE ZOOM	276DFAP00115P1	FA3EHXMLXH	5.00
LAW ENFORCEMENT	DJI MAVIC 2 ZOOM	0M6CG96R0A0DSA	FA33ATAR4M	-
LAW ENFORCEMENT	DJI PHANTOM 4 PRO V2	11VKF4K0020159	FA3K3H43RL	-
LAW ENFORCEMENT	DJI MAVIC 2 ZOOM	OM6DF9E00107FJ	FA33RC7X44	5.00
LAW ENFORCEMENT	DJI MAVIC AIR	OK1DF431AD1038	FA3ENCFNAF	5.00
LAW ENFORCEMENT	DJI MAVIC 2 ZOOM	OM6DF7300197C8	FA3KWAP7MX	-
LAW ENFORCEMENT	DJI ENTERPRISE 2 ZOOM	276DFBC0012EQ1	FA37A9H74E	5.00
LAW ENFORCEMENT	DJI ENTERPRISE 2 ZOOM	276DFAK001S41M	FA37A4K7YK	5.00
		,,	FA37AA73TK	5.00

Texas Parks and Wildlife Department (802) Schedule of Aircraft Operation (Concluded) For the fiscal year ended August 31, 2022

UNMANNED AIRCRAFT COSTS

Division	Make/Model	Serial Number	FAA Registration Number	Operating Costs
LAW ENFORCEMENT	DJI ENTERPRISE 2 ZOOM	276DFAP001P735	FA379FTYC9	5.00
LAW ENFORCEMENT	DJI ENTERPRISE 2 ZOOM	276DFAH001PRR0	FA3EY47MEE	- 0.00
LAW ENFORCEMENT	DJI ENTERPRISE 2 ZOOM	276DFAH001U0J3	FA3EY4AHH4	
LAW ENFORCEMENT	DJI ENTERPRISE 2 ZOOM	276DFAP001GB4X	FA3EY43RAM	_
LAW ENFORCEMENT	DJI MATRICE 210	0G0DFB20240130	FA3R4NMYCX	361.84
LAW ENFORCEMENT	AUTEL EVO 2 DUAL	HV5920301464	FA3REEMYL7	-
LAW ENFORCEMENT	DJI MAVIC 2 ZOOM	0M6DF73001L487	FA3ECCH4HA	5.00
LAW ENFORCEMENT	DJI MAVIC 2 ZOOM	0M6DF7D001GU14	FA3ECCEAEK	2,248.99
LAW ENFORCEMENT	DJI MAVIC 2 ZOOM	0M6DF79001F9LD	FA3ECCKXL3	5.00
LAW ENFORCEMENT	DJI MAVIC 2 ZOOM	0M6DG490016GXP	FA3TNTYWRW	5.00
LAW ENFORCEMENT	DJI MAVIC 2 ZOOM	0M6DG490011JJ8	FA3TNW4PWM	5.00
LAW ENFORCEMENT	DJI MAVIC 2 ZOOM	0M6DG4900167Z2	FA3TNTX3N3	5.00
LAW ENFORCEMENT	DJI MATRICE 210	095XF9R00200CT	FA3NHLCH9T	392.35
LAW ENFORCEMENT	DJI MAVIC 2 ZOOM	0M6DG3D00143PM	FA3EN7YHMR	5.00
LAW ENFORCEMENT	DJI MAVIC 2 ZOOM	0K1CFBE3AH72QN	FA3HM4RX3Y	5.00
LAW ENFORCEMENT	DJI MAVIC AIR	0K1CFAJ3AH6K71	FA3HM4WR7P	52.34
LAW ENFORCEMENT	DJI PHANTOM 4 PRO 2	11UCF570A30019	FA3P4RNWTR	5.00
LAW ENFORCEMENT	DJI MATRICE 210	0G0DF650230187	FA3KT7794F	252.00
LAW ENFORCEMENT	DJI MAVIC 2 ENTERPRISE ZOOM	276DFAJ00193LP	FA37PLYF4M	-
LAW ENFORCEMENT	AUTEL EVO 2 DUAL	HV5920261236	FA3HYNXKYT	-
	DJI MATRICE 210		FA3A3PRHRP	
LAW ENFORCEMENT LAW ENFORCEMENT	DJI MAVIC AIR	095XEC500200X6 0K1DF4H2ADTF91	FA34TCNCR3	
LAW ENFORCEMENT	DJI MAVIC AIR	0K1CF553AE0N4Y	FA34TCTYYM	
LAW ENFORCEMENT	DJI MAVIC AIR	0K1DF4H2BDQ299	FA34TCR7WR	-
LAW ENFORCEMENT	DJI MAVIC AIR	0K1DF4H2BDQ299 0K1DF4H2ADGM8L	FA34TCLHNC	-
LAW ENFORCEMENT	DJI INSPIRE 2	095XE5L002013W	FA34TAYLWY	613.10
LAW ENFORCEMENT	DJI MAVIC AIR	0K1DF2L3ADC5JT	FA3NRY3WTK	5.00
LAW ENFORCEMENT	DJI MAVIC AIK	0M6DF9H001NR9T	FA3KN7RYHW	48.00
LAW ENFORCEMENT	DJI MAVIC 2 ZOOM	0M6DF8N001X02D	FA3MWKAXK3	
LAW ENFORCEMENT	DJI MAVIC 2 ZOOM	0M6DF88001P2VN	FA3EMYRK7F	5.00
LAW ENFORCEMENT	DJI MAVIC 2 ENTERPRISE DUAL	298DG4U0010D33	FA3APTFCNE	5.00
LAW ENFORCEMENT	DJI MAVIC 2 ZOOM	0M6DF6T0015E4P	FA3EN4TCEW	5.00
LAW ENFORCEMENT	DJI MAVIC 2 ZOOM	0M6DF6U00189X8	FA3FH3HWFH	5.00
LAW ENFORCEMENT	DJI MAVIC 2 ZOOM	0M6DF6U001M57M	FA3EN3XNFA	5.00
LAW ENFORCEMENT	DJI MAVIC PRO PLATINUM	08Q3G2RP0SH027	FA3N4AY437	-
LAW ENFORCEMENT	DJI MAVIC 2 ENTERPRISE ZOOM	276DFAP001Q860	FA37X4NWCF	_
LAW ENFORCEMENT	AUTEL Evo 2 Dual	HV5920261340	FA39EEPFMY	1,703.91
LAW ENFORCEMENT	AUTEL Evo 2 Dual	HV5920165242	FA3HYN7R7X	438.00
LAW ENFORCEMENT	AUTEL Evo 2 Dual	HV5920361906	FA3HYNL7LR	-
LAW ENFORCEMENT	AUTEL Evo 2 Dual	HV5920301464	FA3REEMYL7	-
LAW ENFORCEMENT	AUTEL Evo 2 Dual	HV5920261236	FA3HYNXKYT	18.30
LAW ENFORCEMENT	AUTEL Evo 2 Enterprise Dual	HA2921491231	FA39M7XXCE	5.00
LAW ENFORCEMENT	AUTEL Evo 2 Enterprise Dual	HA2922071040	FA39MMCTE9	5.00
LAW ENFORCEMENT	AUTEL Evo 2 Enterprise Dual	HA2921511070	FA3L9LFFMF	5.00
LAW ENFORCEMENT	DJI Matrice 210	095XFBH00201LF	FA3YXEK9W7	2,001.00
LAW ENFORCEMENT	AUTEL Evo 2 Enterprise Dual	HA2922071185	FA3N3HKKFW	5.00
LAW ENFORCEMENT	AUTEL Evo 2 Enterprise Dual	HA2921451149	FA3MXXTHE4	5.00
LAW ENFORCEMENT	DJI Mavic 2 Enterprise Advanced	4GCCJAKR0A0SX7	FA3XERA7AW	5.00
STATE PARKS	DJI Mavic 2 Enterprise Advanced	4GCCJ5CR0A09R6	FA3FLXKMYA	123.99
STATE PARKS	DJI Mavic 2 Enterprise Advanced	4GCCJ5UR0A0CXB	FA3FMC7C7L	123.99
STATE PARKS	DJI Mavic 2 Enterprise Advanced	4GCCJ5UR0A0CXR	FA3NCCR4NR	123.99
STATE PARKS	DJI Mavic 2 Enterprise Advanced	4GCCJ5RR0A0C5X	FA3CKP9HMA	123.99
STATE PARKS	DJI Mavic 2 Enterprise Advanced	4GCCJ5RR0A0C7K	FA3FFH9L9F	208.62
STATE PARKS	DJI Mavic 2 Enterprise Advanced	4GCCJ5RR0A0C7R	FA3MXN3MKK	123.99
LAW ENFORCEMENT	SUBSCRIPTIONS/PERIODICALS/INFO S		I AGWANGWINN	120.99
LAW ENFORCEMENT	REGISTRATION FEES - EMPLOYEE TRA			_
	OTHER OVERHEAD COSTS	111110		
LAW ENFORCEMENT	OTTEN OVERTIEAD COSTS		Total Costs	22,709.67
	1	- I	i otal ousts	44,103.01

Texas Parks and Wildlife Department (802) Schedule of Itemized Purchases

For the fiscal year ended August 31, 2022

PURCHASE DESCRIPTION	П	PURCHASE AMOUNT	VENDOR NAME	JUSTIFICATION FOR PROPRIETARY PURCHASE
Web-based Advertising		\$7,911.00	AJR MEDIA GROUP LLC DBA TOURTEXAS.COM	AJR media group is the sole owner of the www.TourTexas.com website and as such is the sole entity capable of creating and/or hosting pages on this web domain. TourTexas.com is the #1 ranked independent Texas travel site. Due to its web presence longevity (having been around for more than two decades) it appears near the top of relevant Texas travel related searches due to keenly developed search engine optimization techniques. TourTexas.com has more than one million users and 6.8 million page views annually more than any strictly Texas travel focused, paid content website. No other Texas travel information site has these promotional impressions.
Maintenance agreement for the 3500 Genetic Analyzer- AB Assurance renewal		\$11,109.96	LIFE TECHNOLOGIES CORPORATION	Life Technologies is used by the genetics staff to generate DNA sequences for multiple projects in our genetics lab using our DNA sequencer. Because of the unique chemistry involved in the sequencing reaction that is designed for our specific sequencer, no other company is able to provide a service contract to maintain and repair equipment provided by Life Technologies (same entity as Applied Biosystems/ThermoFisher Scientific).
FY22 Land Lease for Radio Tower		\$9,000.00	RUDOLF E SCHIEFELBEIN IV	The tower location and antenna height provides essential radio communication capabilities within the region. Disruption of services and additional cost would be incurred with the removal and relocation of agency equipment if awarded to a new contractor.
H2 Aerial Wildlife Survey Data Recorders with GPS		\$18,900.00	JAMES SHAWVER DBA SWYM LLC	The H2 Aerial Wildlife Survey Data Recorder was customer built by the US Fish and Wildlife Service to be the only existing voice recorder with GPS tags. No other wildlife survey devise on the market allows the observer these unique features with simple operation and data protection.
Dragonfly MicaSense Rededge MX mapping payload with passive mount, SKU No. df-mapgim-mx-1a		\$17,356.65	DRAGANFLY INNOVATIONS INC	Aircraft and sensor are in one integrated unit minimizing workflow and compatibility interruptions while maximizing efficiency. The full integrated Micasense Rededge-MX sensor is the benchmark multispectral sensor for ecological research and precision agricultural practices.

Texas Parks and Wildlife Department

(802)

HUB STRATEGIC PLAN PROGRESS REPORT

For the Fiscal Year Ended August 31, 2022

Categories	Actual FY21	Actual FY22	Agency Goals for FY23	Statewide Goals for FY23
Heavy Construction other than building contracts	5.07%	13.64%	11.20%	11.20%
Building Construction, including general contractors and operative builders contracts	23.21%	31.73%	21.10%	21.10%
Special Trade Construction contracts	35.19%	28.93%	32.90%	32.90%
Professional Services contracts	39.19%	55.05%	23.70%	23.70%
Other Services contracts	22.15%	21.55%	15.37%	26.00%
Commodities contracts	29.70%	20.38%	21.10%	21.10%

Prepared by

Tammy Dunham

Procurement Director/HUB Coordinator

Approved by

Clayton Wolf

Chief Operating Officer

Texas Parks and Wildlife Department (802) Appropriation Item Transfer Schedule* For the fiscal year ended August 31, 2022

ITEM O	F APPROP	RIATION	TRANSFERS IN	Т	RANSFERS OUT	NE	T TRANSFERS
A.	Goal: Cor	nserve Natural Resources					
Strategi	ies:						
A.1.1	13020	WILDLIFE CONSERVATION	\$ 712,750.29	\$	(3,181,682.69)	\$	(2,468,932.40)
A.1.1	26012	WILDLIFE CONSERVATION	5,000.00		-		5,000.00
A.1.1	26801	WILDLIFE CONSERVATION	-		(5,000.00)		(5,000.00)
A.1.1	27008	WILDLIFE CONSERVATION	32,000.00		-		32,000.00
A.1.1	27032	WILDLIFE CONSERVATION	364,650.00		-		364,650.00
A.1.1	56003	WILDLIFE CONSERVATION	38,458.54		(100,000.00)		(61,541.46)
A.1.1	56004	WILDLIFE CONSERVATION	57,988.23		(5,000.00)		52,988.23
A.1.1	57004	WILDLIFE CONSERVATION	25,151.17		-		25,151.17
A.1.1	57006	WILDLIFE CONSERVATION	265,581.84		-		265,581.84
A.1.2	13021	TECHNICAL GUIDANCE	577,320.27		(1,654,836.76)		(1,077,516.49)
A.1.2	27035	TECHNICAL GUIDANCE	1,304,910.00		-		1,304,910.00
A.1.3	13022	HUNTING AND WILDLIFE RECREATION	-		613,643.43		613,643.43
A.2.1	13023	INLAND FISHERIES MANAGEMENT	(228,790.00)		(3,723,229.99)		(3,952,019.99)
A.2.1	26029	INLAND FISHERIES MANAGEMENT	-		(239,344.01)		(239,344.01)
A.2.1	27028	INLAND FISHERIES MANAGEMENT	3,566,900.00		-		3,566,900.00
A.2.1	27032	INLAND FISHERIES MANAGEMENT	65,850.00		-		65,850.00
A.2.1	56003	INLAND FISHERIES MANAGEMENT	18,323.71		(56,500.00)		(38,176.29)
A.2.1	56004	INLAND FISHERIES MANAGEMENT	64,952.29		-		64,952.29
A.2.1	57004	INLAND FISHERIES MANAGEMENT	135,412.89		-		135,412.89
A.2.1	57006	INLAND FISHERIES MANAGEMENT	97,609.02		-		97,609.02
A.2.2	13024	INLAND HATCHERIES OPERATIONS	460,491.00		(196,788.00)		263,703.00
A.2.2	27008	INLAND HATCHERIES OPERATIONS	27,000.00		-		27,000.00
A.2.2	37263	INLAND HATCHERIES OPERATIONS	-		(8,666.92)		(8,666.92)
A.2.2	56003	INLAND HATCHERIES OPERATIONS	27,000.00		-		27,000.00
A.2.2	56004	INLAND HATCHERIES OPERATIONS	-		(27,000.00)		(27,000.00)
A.2.2	57006	INLAND HATCHERIES OPERATIONS	178,454.92		-		178,454.92
A.2.3	13025	COASTAL FISHERIES MANAGEMENT	700,000.00		(1,277,700.53)		(577,700.53)
A.2.3	26801	COASTAL FISHERIES MANAGEMENT	329,000.00		(1,574,466.87)		(1,245,466.87)
A.2.3	27026	COASTAL FISHERIES MANAGEMENT	1,346,521.00		-		1,346,521.00
A.2.3	27028	COASTAL FISHERIES MANAGEMENT	55,600.00		-		55,600.00
A.2.3	27032	COASTAL FISHERIES MANAGEMENT	28,000.00		-		28,000.00
A.2.3	27036	COASTAL FISHERIES MANAGEMENT	60,400.00		=		60,400.00
A.2.3	27801	COASTAL FISHERIES MANAGEMENT	=		(155,713.00)		(155,713.00)
A.2.3	56003	COASTAL FISHERIES MANAGEMENT	12,298.74		-		12,298.74
A.2.3	56004	COASTAL FISHERIES MANAGEMENT	1,708.94		=		1,708.94
A.2.3	57004	COASTAL FISHERIES MANAGEMENT	21,972.77		-		21,972.77
A.2.3	57006	COASTAL FISHERIES MANAGEMENT	36,732.90		=		36,732.90
A.2.4	13026	COASTAL HATCHERIES OPERATIONS	100,000.00		(861,006.74)		(761,006.74)
A.2.4	27008	COASTAL HATCHERIES OPERATIONS	7,200.00		-		7,200.00
A.2.4	27009	COASTAL HATCHERIES OPERATIONS	62,800.00		-		62,800.00
A.2.4	57006	COASTAL HATCHERIES OPERATIONS	32,000.00		-		32,000.00
	Total, Go	al A: Conserve Natural Resources	\$ 10,591,248.52	\$	(12,453,292.08)	\$	(1,862,043.56)

Texas Parks and Wildlife Department (802) Appropriation Item Transfer Schedule* (Continued)For the fiscal year ended August 31, 2022

ITEM O	F APPROP	RIATION		TRANSFERS IN	Т	RANSFERS OUT	N	IET TRANSFERS
В.	Goal: Acc	ess to State and Local Parks						
Strategi								
B.1.1	13028	STATE PARK OPERATIONS	\$	-	\$	(9,489,939.40)	\$	(9,489,939.40)
B.1.1	27018	STATE PARK OPERATIONS	7	500,000.00	т	-	т.	500,000.00
B.1.1	27032	STATE PARK OPERATIONS		190,300.00		-		190,300.00
B.1.1	56003	STATE PARK OPERATIONS		1,298,867.41		-		1,298,867.41
B.1.1	56004	STATE PARK OPERATIONS		20,611.06		=		20,611.06
B.1.1	57004	STATE PARK OPERATIONS		3,227,024.38		-		3,227,024.38
B.1.1	57005	STATE PARK OPERATIONS		619,073.00		-		619,073.00
B.1.1	57006	STATE PARK OPERATIONS		1,699,504.99		-		1,699,504.99
B.1.2	13029	PARKS MINOR REPAIR PROGRAM		-		(6,824,136.28)		(6,824,136.28)
B.1.2	56001	PARKS MINOR REPAIR PROGRAM		1,508,051.33		(270,776.72)		1,237,274.61
B.1.2	57002	PARKS MINOR REPAIR PROGRAM		6,300,415.75		(80,467.00)		6,219,948.75
B.1.3	13030	PARKS SUPPORT		-		(727,743.30)		(727,743.30)
B.2.1	13031	LOCAL PARK GRANTS		391,870.31		(790.52)		391,079.79
B.2.1	26008	LOCAL PARK GRANTS		-		(886,641.72)		(886,641.72)
B.2.2	13032	BOATING ACCESS AND OTHER GRANTS		495,561.93		(829,000.00)		(333,438.07)
B.2.2	27024	BOATING ACCESS AND OTHER GRANTS		329,000.00		=		329,000.00
B.2.2	27038	BOATING ACCESS AND OTHER GRANTS		500,000.00		-		500,000.00
	Total, Go	al B: Access to State and Local Parks	\$	17,080,280.16	\$	(19,109,494.94)	\$	(2,029,214.78)
C.	Goal: Inc	rease Awareness and Compliance						
Strategi		rease reverses and compliance						
C.1.1	13033	ENFORCEMENT PROGRAMS	\$	5,201,124.29	\$	(2,574,427.99)	Ś	2,626,696.30
C.1.1	27746	ENFORCEMENT PROGRAMS	7	-	т	(4,623,589.00)	т.	(4,623,589.00)
C.1.1	56003	ENFORCEMENT PROGRAMS		523,372.59		-		523,372.59
C.1.1	56004	ENFORCEMENT PROGRAMS		11,604.45		=		11,604.45
C.1.1	57004	ENFORCEMENT PROGRAMS		1,429,617.01		=		1,429,617.01
C.1.1	57006	ENFORCEMENT PROGRAMS		254,696.94		-		254,696.94
C.1.2	13034	TEXAS GAME WARDEN TRAINING CENTER		340,000.00		(536,069.99)		(196,069.99)
C.1.2	27008	TEXAS GAME WARDEN TRAINING CENTER		3,600.00		-		3,600.00
C.1.2	27020	TEXAS GAME WARDEN TRAINING CENTER		26,300.00		=		26,300.00
C.1.2	27746	TEXAS GAME WARDEN TRAINING CENTER		=		(110,000.00)		(110,000.00)
C.1.3	13035	LAW ENFORCEMENT SUPPORT		915,729.72		-		915,729.72
C.1.3	27746	LAW ENFORCEMENT SUPPORT		-		(215,000.00)		(215,000.00)
C.2.1	13039	OUTREACH AND EDUCATION		375,492.89		(20,830.84)		354,662.05
C.2.1	57004	OUTREACH AND EDUCATION		1,830.36		-		1,830.36
C.2.2	13038	PROVIDE COMMUNICATION PRODUCTS		87,510.49		(496,897.80)		(409,387.31)
C.2.2	27032	PROVIDE COMMUNICATION PRODUCTS		49,000.00		-		49,000.00
C.2.2	56003	PROVIDE COMMUNICATION PRODUCTS		9,398.68		=		9,398.68
C.2.2	56004	PROVIDE COMMUNICATION PRODUCTS		5,133.47		-		5,133.47
C.2.2	57006	PROVIDE COMMUNICATION PRODUCTS	_	15,500.00		=		15,500.00
C.3.1	13040	LICENSE ISSUANCE		176,500.00		(7,118,743.00)		(6,942,243.00)
C.3.1	26011	LICENSE ISSUANCE		(120,000.00)		-		(120,000.00)
C.3.1	27010	LICENSE ISSUANCE		7,068,743.00		-		7,068,743.00
C.3.2	13041	BOAT REGISTRATION AND TITLING	<u> </u>	81,169.99		(318,957.00)		(237,787.01)
C.3.2	26011	BOAT REGISTRATION AND TITLING		120,000.00		-		120,000.00
C.3.2	27010	BOAT REGISTRATION AND TITLING	<u> </u>	244,957.00	<u> </u>	-	L.	244,957.00
	Total, Go	al C: Increase Awareness and Compliance	\$	16,821,280.88	\$	(16,014,515.62)	\$	806,765.26

Texas Parks and Wildlife Department (802) Appropriation Item Transfer Schedule* (Concluded)

For the fiscal year ended August 31, 2022

ITEM O	F APPROP	RIATION	TRANSFERS IN	1	TRANSFERS OUT	N	NET TRANSFERS
D.	Goal: Ma	anage Capital Programs					
Strategi							
D.1.1	13042	IMPROVEMENTS AND MAJOR REPAIRS	\$ -	\$	(88,055,762.63)	\$	(88,055,762.63)
D.1.1	26012	IMPROVEMENTS AND MAJOR REPAIRS	1,574,466.87		(329,000.00)		1,245,466.87
D.1.1	26858	IMPROVEMENTS AND MAJOR REPAIRS	-		-		-
D.1.1	27011	IMPROVEMENTS AND MAJOR REPAIRS	155,713.00		-		155,713.00
D.1.1	45002	IMPROVEMENTS AND MAJOR REPAIRS	58,738.32		-		58,738.32
D.1.1	46001	IMPROVEMENTS AND MAJOR REPAIRS	729,936.09		-		729,936.09
D.1.1	46002	IMPROVEMENTS AND MAJOR REPAIRS	1,757,250.06		-		1,757,250.06
D.1.1	47001	IMPROVEMENTS AND MAJOR REPAIRS	34,836,606.13		-		34,836,606.13
D.1.1	47002	IMPROVEMENTS AND MAJOR REPAIRS	51,278,674.00		-		51,278,674.00
D.1.1	47004	IMPROVEMENTS AND MAJOR REPAIRS	1,250,000.00		-		1,250,000.00
D.1.1	47601	IMPROVEMENTS AND MAJOR REPAIRS	320.70		-		320.70
D.1.1	47602	IMPROVEMENTS AND MAJOR REPAIRS	=		(320.70)		(320.70)
D.1.2	13043	LAND ACQUISITION	82,609.72		(3,500,000.00)		(3,417,390.28)
D.1.2	57001	LAND ACQUISITION	3,500,000.00		-		3,500,000.00
D.1.3	13044	INFRASTRUCTURE ADMINISTRATION	1,295,960.77		(62,184.03)		1,233,776.74
D.1.3	56003	INFRASTRUCTURE ADMINISTRATION	2,536.82		(100,000.00)		(97,463.18)
D.1.3	56004	INFRASTRUCTURE ADMINISTRATION	335.94		-		335.94
D.1.3	57004	INFRASTRUCTURE ADMINISTRATION	2,254.69		-		2,254.69
D.1.3	57006	INFRASTRUCTURE ADMINISTRATION	25,000.00		-		25,000.00
	Total, Go	al D: Manage Capital Programs	\$ 96,550,403.11	\$	(92,047,267.36)	\$	4,503,135.75
E.	Goal: Ind	lirect Administration					
Strategi	ies:						
E.1.1	13800	CENTRAL ADMINISTRATION	\$ 533,335.91	\$	(2,518,998.71)	\$	(1,985,662.80)
E.1.1	27746	CENTRAL ADMINISTRATION			(76,500.00)		(76,500.00)
E.1.1	56003	CENTRAL ADMINISTRATION	162,649.54				162,649.54
E.1.2	13801	INFORMATION RESOURCES	102,984.55		(8,054,310.77)		(7,951,326.22)
E.1.2	56002	INFORMATION RESOURCES	588,937.72				588,937.72
E.1.2	56003	INFORMATION RESOURCES	9,713.57				9,713.57
E.1.2	56004	INFORMATION RESOURCES	2.49				2.49
E.1.2	56150	INFORMATION RESOURCES			(1,135.86)		(1,135.86)
E.1.2	57003	INFORMATION RESOURCES	2,106,872.00				2,106,872.00
E.1.2	57007	INFORMATION RESOURCES	889,999.00				889,999.00
E.1.2	57150	INFORMATION RESOURCES	4,808,928.00				4,808,928.00
E.1.3	13802	OTHER SUPPORT SERVICES	476,018.10		(551,949.76)		(75,931.66)
E.1.3	56003	OTHER SUPPORT SERVICES	104,811.55				104,811.55
	Total, Go	al E: Indirect Administration	\$ 9,784,252.43	\$	(11,202,895.10)	\$	(1,418,642.67)
		NET APPROPRIATION ITEM TRANSFERS	\$ 150,827,465.10	\$	(150,827,465.10)	\$	0.00

^{*} This schedule does not include Benefit Replacement Pay (BRP), Fringe Benefits, Salary Increase or Rider Reduction transfers.

Texas Parks and Wildlife Department (802) Schedule of Vehicles Purchased

For the fiscal year ended August 31, 2022

DESCRIPTION	PURCHASE PRICE	Type of Use	FUEL EFFICIENCY TOWN	FUEL EFFICIENCY HIGHWAY
2022 CHEVROLET 1500 4X4	\$54,551.72	USED FOR OFFICIAL LAW ENFORCEMENT PURPOSES FOR THE AGENCY.	14.00	18.00
2022 CHEVROLET 1500 4X4	\$70,917.24	USED FOR OFFICIAL LAW ENFORCEMENT PURPOSES FOR THE AGENCY.	14.00	18.00
2022 FORD F150 4X4	\$35,132.00	USED FOR MAINTENANCE OF BUILDINGS, FACILITIES, OR ROADWAYS.	16.00	22.00
2022 FORD F150 4X4	\$35,132.00	USED FOR MAINTENANCE OF BUILDINGS, FACILITIES, OR ROADWAYS.	16.00	22.00
2022 FORD F150 4X4	\$35,132.00	USED FOR MAINTENANCE OF BUILDINGS, FACILITIES, OR ROADWAYS.	16.00	22.00
2022 FORD F150 4X4	\$35,132.00	USED FOR MAINTENANCE OF BUILDINGS, FACILITIES, OR ROADWAYS.	16.00	22.00
2022 FORD F150 4X4	\$35,132.00	USED FOR MAINTENANCE OF BUILDINGS, FACILITIES, OR ROADWAYS.	16.00	22.00
2022 FORD F150 4X4	\$35,132.00	USED FOR MAINTENANCE OF BUILDINGS, FACILITIES, OR ROADWAYS.	16.00	22.00
2022 FORD F150 4X4	\$35,132.00	USED FOR MAINTENANCE OF BUILDINGS, FACILITIES, OR ROADWAYS.	16.00	22.00
2022 FORD F150 4X4	\$35,132.00	USED FOR MAINTENANCE OF BUILDINGS, FACILITIES, OR ROADWAYS.	16.00	22.00
2022 FORD F150 4X4	\$35,132.00	USED FOR MAINTENANCE OF BUILDINGS, FACILITIES, OR ROADWAYS.	16.00	22.00
2022 FORD F150 4X4	\$35,132.00	USED FOR MAINTENANCE OF BUILDINGS, FACILITIES, OR ROADWAYS.	16.00	22.00
2022 FORD F150 4X4	\$35,132.00	USED FOR MAINTENANCE OF BUILDINGS, FACILITIES, OR ROADWAYS.	16.00	22.00
2022 FORD F150 4X4	\$35,132.00	USED FOR MAINTENANCE OF BUILDINGS, FACILITIES, OR ROADWAYS.	16.00	22.00
2022 FORD F150 4X4	\$35,132.00	USED FOR MAINTENANCE OF BUILDINGS, FACILITIES, OR ROADWAYS.	16.00	22.00
2022 FORD F150 4X4	\$35,132.00	USED FOR MAINTENANCE OF BUILDINGS, FACILITIES, OR ROADWAYS.	16.00	22.00
2022 FORD F150 4X4	\$35,132.00	USED FOR MAINTENANCE OF BUILDINGS, FACILITIES, OR ROADWAYS.	16.00	22.00
2022 FORD F150 4X4	\$35,132.00	USED FOR MAINTENANCE OF BUILDINGS, FACILITIES, OR ROADWAYS.	16.00	22.00
2022 FORD F150 4X4	\$35,132.00	USED FOR MAINTENANCE OF BUILDINGS, FACILITIES, OR ROADWAYS.	16.00	22.00
2022 FORD F150 4X4	\$35,132.00	USED FOR MAINTENANCE OF BUILDINGS, FACILITIES, OR ROADWAYS.	16.00	22.00
2022 CHEVROLET 1500 4X4	\$43,958.57	USED FOR OFFICIAL LAW ENFORCEMENT PURPOSES FOR THE AGENCY.	14.00	18.00
2022 CHEVROLET 1500 4X4	\$43,958.57	USED FOR OFFICIAL LAW ENFORCEMENT PURPOSES FOR THE AGENCY.	14.00	18.00
2022 CHEVROLET 1500 4X4	\$43,958.57	USED FOR OFFICIAL LAW ENFORCEMENT PURPOSES FOR THE AGENCY.	14.00	18.00
2022 CHEVROLET 1500 4X4	\$43,958.57	USED FOR OFFICIAL LAW ENFORCEMENT PURPOSES FOR THE AGENCY.	14.00	18.00
2022 CHEVROLET 1500 4X4	\$43,958.57	USED FOR OFFICIAL LAW ENFORCEMENT PURPOSES FOR THE AGENCY.	14.00	18.00
2022 CHEVROLET 1500 4X4	\$43,958.57	USED FOR OFFICIAL LAW ENFORCEMENT PURPOSES FOR THE AGENCY.	14.00	18.00
2022 CHEVROLET 1500 4X4	\$43,958.57	USED FOR OFFICIAL LAW ENFORCEMENT PURPOSES FOR THE AGENCY.	14.00	18.00
2022 CHEVROLET 1500 4X4	\$43,958.57	USED FOR OFFICIAL LAW ENFORCEMENT PURPOSES FOR THE AGENCY.	14.00	18.00
2022 CHEVROLET 1500 4X4	\$43,958.57	USED FOR OFFICIAL LAW ENFORCEMENT PURPOSES FOR THE AGENCY.	14.00	18.00
2022 CHEVROLET 1500 4X4	\$43,958.57	USED FOR OFFICIAL LAW ENFORCEMENT PURPOSES FOR THE AGENCY.	14.00	18.00
2022 CHEVROLET 1500 4X4	\$43,958.57	USED FOR OFFICIAL LAW ENFORCEMENT PURPOSES FOR THE AGENCY.	14.00	18.00
2022 CHEVROLET 1500 4X4	\$43,958.57	USED FOR OFFICIAL LAW ENFORCEMENT PURPOSES FOR THE AGENCY.	14.00	18.00
2022 CHEVROLET 1500 4X4	\$43,958.57 \$43,958.57	USED FOR OFFICIAL LAW ENFORCEMENT PURPOSES FOR THE AGENCY.	14.00	18.00 18.00
2022 CHEVROLET 1500 4X4 2021 CHEVROLET 1500 4X4	\$28,745.00	USED FOR OFFICIAL LAW ENFORCEMENT PURPOSES FOR THE AGENCY. USED TO CONDUCT SCIENTIFIC RESEARCH.	14.00	18.00
2022 CHEVROLET 1500 4X4	\$43,958.57	USED FOR OFFICIAL LAW ENFORCEMENT PURPOSES FOR THE AGENCY.	14.00	18.00
2022 CHEVROLET 1500 4X4	\$43,958.57	USED FOR OFFICIAL LAW ENFORCEMENT PURPOSES FOR THE AGENCY.	14.00	18.00
2022 CHEVROLET 1500 4X4	\$43,958.57	USED FOR OFFICIAL LAW ENFORCEMENT PURPOSES FOR THE AGENCY.	14.00	18.00
2022 CHEVROLET 1500 4X4	\$43,958.57	USED FOR OFFICIAL LAW ENFORCEMENT PURPOSES FOR THE AGENCY.	14.00	18.00
2022 CHEVROLET 1500 4X4	\$43,958.57	USED FOR OFFICIAL LAW ENFORCEMENT PURPOSES FOR THE AGENCY.	14.00	18.00
2022 CHEVROLET 1500 4X4	\$43,958.57	USED FOR OFFICIAL LAW ENFORCEMENT PURPOSES FOR THE AGENCY.	14.00	18.00
2022 CHEVROLET 1500 4X4	\$43,958.57	USED FOR OFFICIAL LAW ENFORCEMENT PURPOSES FOR THE AGENCY.	14.00	18.00
2022 CHEVROLET 1500 4X4	\$43,958.57	USED FOR OFFICIAL LAW ENFORCEMENT PURPOSES FOR THE AGENCY.	14.00	18.00
2022 CHEVROLET 1500 4X4	\$43,958.57	USED FOR OFFICIAL LAW ENFORCEMENT PURPOSES FOR THE AGENCY.	14.00	18.00
2022 CHEVROLET 1500 4X4	\$43,958.57	USED FOR OFFICIAL LAW ENFORCEMENT PURPOSES FOR THE AGENCY.	14.00	18.00
2022 CHEVROLET 1500 4X4	\$43,958.57	USED FOR OFFICIAL LAW ENFORCEMENT PURPOSES FOR THE AGENCY.	14.00	18.00
2022 CHEVROLET 1500 4X4	\$43,958.57	USED FOR OFFICIAL LAW ENFORCEMENT PURPOSES FOR THE AGENCY.	14.00	18.00
2022 CHEVROLET 1500 4X4	\$43,958.57	USED FOR OFFICIAL LAW ENFORCEMENT PURPOSES FOR THE AGENCY.	14.00	18.00
2022 CHEVROLET 1500 4X4	\$43,958.57	USED FOR OFFICIAL LAW ENFORCEMENT PURPOSES FOR THE AGENCY.	14.00	18.00
2022 CHEVROLET 1500 4X4	\$43,958.57	USED FOR OFFICIAL LAW ENFORCEMENT PURPOSES FOR THE AGENCY.	14.00	18.00
2022 CHEVROLET 1500 4X4	\$43,958.57	USED FOR OFFICIAL LAW ENFORCEMENT PURPOSES FOR THE AGENCY.	14.00	18.00
2022 CHEVROLET 1500 4X4	\$57,146.14	USED FOR OFFICIAL LAW ENFORCEMENT PURPOSES FOR THE AGENCY.	14.00	18.00
2022 CHEVROLET 1500 4X4	\$43,958.57	USED FOR OFFICIAL LAW ENFORCEMENT PURPOSES FOR THE AGENCY.	14.00	18.00
2022 CHEVROLET 1500 4X4	\$57,146.14	USED FOR OFFICIAL LAW ENFORCEMENT PURPOSES FOR THE AGENCY.	14.00	18.00
2022 CHEVROLET 1500 4X4	\$43,958.57	USED FOR OFFICIAL LAW ENFORCEMENT PURPOSES FOR THE AGENCY.	14.00	18.00
2022 CHEVROLET 1500 4X4	\$43,958.57	USED FOR OFFICIAL LAW ENFORCEMENT PURPOSES FOR THE AGENCY.	14.00	18.00
2022 DODGE 1500 4X4	\$29,661.00	USED TO CONDUCT SCIENTIFIC RESEARCH.	15.00	21.00
2022 FORD F150 4X4	\$35,132.00	USED FOR MAINTENANCE OF BUILDINGS, FACILITIES, OR ROADWAYS.	16.00	22.00
2022 FORD F150 4X4	\$35,132.00	USED FOR MAINTENANCE OF BUILDINGS, FACILITIES, OR ROADWAYS.	16.00	22.00
2022 FORD F150 4X4	\$35,132.00	USED FOR MAINTENANCE OF BUILDINGS, FACILITIES, OR ROADWAYS.	16.00	22.00
2022 FORD F150 4X4	\$35,132.00	USED FOR MAINTENANCE OF BUILDINGS, FACILITIES, OR ROADWAYS.	16.00	22.00
2022 FORD F150 4X4	\$35,132.00	USED FOR MAINTENANCE OF BUILDINGS, FACILITIES, OR ROADWAYS.	16.00	22.00

DESCRIPTION	PURCHASE PRICE	Type of Use	FUEL EFFICIENCY TOWN	FUEL EFFICIENCY HIGHWAY
2022 FORD F150 4X4	\$35,132.00	USED FOR MAINTENANCE OF BUILDINGS, FACILITIES, OR ROADWAYS.	16.00	22.00
2022 FORD F150 4X4	\$35,132.00	USED FOR MAINTENANCE OF BUILDINGS, FACILITIES, OR ROADWAYS.	16.00	22.00
2022 FORD F150 4X4	\$35,132.00	USED FOR MAINTENANCE OF BUILDINGS, FACILITIES, OR ROADWAYS.	16.00	22.00
2022 FORD F150 4X4	\$35,132.00	USED FOR MAINTENANCE OF BUILDINGS, FACILITIES, OR ROADWAYS.	16.00	22.00
2022 FORD F150 4X4	\$35,132.00	USED FOR MAINTENANCE OF BUILDINGS, FACILITIES, OR ROADWAYS.	16.00	22.00
2022 FORD F150 4X4	\$35,132.00	USED FOR MAINTENANCE OF BUILDINGS, FACILITIES, OR ROADWAYS.	16.00	22.00
2022 FORD F350 CREW 4X4	\$46,165.00	USED FOR EMERGENCY OPERATIONS.	14.00	17.00
2021 F150 CREW CAB 4X4	\$35,994.00	USED TO CONDUCT SCIENTIFIC RESEARCH.	16.00	22.00
2022 FORD F350 4X2	\$43,595.00	USED TO CONDUCT SCIENTIFIC RESEARCH.	14.00	17.00
2022 FORD F350 4X2	\$43,595.00	USED TO CONDUCT SCIENTIFIC RESEARCH.	14.00	17.00
2022 FORD F350 PK 4X2	\$43,595.00	USED FOR MAINTENANCE OF BUILDINGS, FACILITIES, OR ROADWAYS.	14.00	21.00
2022 FORD F250 4X4	\$32,122.00	USED TO CONDUCT SCIENTIFIC RESEARCH.	14.00	21.00
2022 CHEVROLET 2500 4X4	\$33,726.00	USED TO CONDUCT SCIENTIFIC RESEARCH.	14.00	18.00
2022 CHEVROLET EQUINOX 4X2	\$22,177.00	USED TO TRANSPORT MATERIALS TO AND FROM FACILITIES.	26.00	31.00
2022 CHEVROLET 1500 4X4	\$47,697.57	USED FOR OFFICIAL LAW ENFORCEMENT PURPOSES FOR THE AGENCY.	14.00	18.00
2021 CHEVROLET LCF 3500 4X2	\$44,325.11	USED TO TRANSPORT MATERIALS TO AND FROM FACILITIES.	17.00	22.00
2021 FORD F150 4X4	\$38,160.00	USED FOR CONSTRUCTION.	16.00	22.00
2022 CHEVROLET 1500 4X4	\$29,705.00	USED TO TRANSPORT MATERIALS TO AND FROM FACILITIES.	15.00	19.00
2022 CHEVROLET 1500 4X4	\$29,705.00	USED TO TRANSPORT MATERIALS TO AND FROM FACILITIES.	15.00	19.00
2022 DODGE RAM 4X4	\$29,661.00	USED TO CONDUCT SCIENTIFIC RESEARCH.	15.00	21.00
2022 CHEVY TRAVERSE 4X2	\$27,988.00	USED TO TRANSPORT STAFF WHILE CONDUCTING STATE BUSINESS.	18.00	27.00
2021 CHEVROLET 1500 CC 4X4	\$44,979.75	USED FOR OFFICIAL LAW ENFORCEMENT PURPOSES FOR THE AGENCY.	14.00	18.00
2022 CHEVROLET 1500 4X4	\$30,099.00	USED FOR MAINTENANCE OF BUILDINGS, FACILITIES, OR ROADWAYS.	14.00	18.00
2022 CHEVROLET 1500 CC 4X4	\$30,099.00	USED FOR MAINTENANCE OF BUILDINGS, FACILITIES, OR ROADWAYS.	14.00	18.00
2022 CHEVROLET 1500 4X4	\$30,099.00	USED FOR MAINTENANCE OF BUILDINGS, FACILITIES, OR ROADWAYS.	14.00	18.00
2022 CHEVROLET 1500 4X4	\$30,099.00	USED FOR MAINTENANCE OF BUILDINGS, FACILITIES, OR ROADWAYS.	14.00	18.00
2022 CHEVROLET 1500 4X4	\$30,099.00	USED FOR MAINTENANCE OF BUILDINGS, FACILITIES, OR ROADWAYS.	14.00	18.00
2022 CHEVROLET 1500 4X4	\$30,099.00	USED FOR MAINTENANCE OF BUILDINGS, FACILITIES, OR ROADWAYS.	14.00	18.00
2022 CHEVROLET 1500 4X4	\$30,099.00	USED FOR MAINTENANCE OF BUILDINGS, FACILITIES, OR ROADWAYS.	14.00	18.00
2022 CHEVROLET 1500 4X4	\$30,099.00	USED FOR MAINTENANCE OF BUILDINGS, FACILITIES, OR ROADWAYS.	14.00	18.00
2022 CHEVROLET 1500 4X4	\$30,099.00	USED FOR MAINTENANCE OF BUILDINGS, FACILITIES, OR ROADWAYS.	14.00	18.00
2022 CHEVROLET 1500 4X4	\$30,099.00	USED TO TRANSPORT MATERIALS TO AND FROM FACILITIES.	14.00	18.00
2022 CHEVROLET 1500 4X4	\$30,099.00	USED FOR MAINTENANCE OF BUILDINGS, FACILITIES, OR ROADWAYS.	14.00	18.00
2022 CHEVROLET 1500 4X4	\$30,099.00	USED FOR MAINTENANCE OF BUILDINGS, FACILITIES, OR ROADWAYS.	14.00	18.00
2022 CHEVROLET 1500 4X4	\$30,099.00	USED FOR MAINTENANCE OF BUILDINGS, FACILITIES, OR ROADWAYS.	14.00	18.00
2022 CHEVROLET 1500 4X4	\$30,099.00	USED FOR MAINTENANCE OF BUILDINGS, FACILITIES, OR ROADWAYS.	14.00	18.00
2022 CHEVROLET 1500 4X4	\$30,099.00 \$30.099.00	USED FOR MAINTENANCE OF BUILDINGS, FACILITIES, OR ROADWAYS.	14.00	18.00
2022 CHEVROLET 1500 4X4	, ,	USED FOR MAINTENANCE OF BUILDINGS, FACILITIES, OR ROADWAYS.	14.00	18.00
2022 CHEVROLET 1500 4X4 2022 CHEVROLET 1500 4X4	\$30,099.00	USED FOR MAINTENANCE OF BUILDINGS, FACILITIES, OR ROADWAYS.	14.00	18.00
2022 CHEVROLET 1500 4X4 2022 CHEVROLET 1500 CC 4X4	\$30,099.00 \$30,099.00	USED FOR MAINTENANCE OF BUILDINGS, FACILITIES, OR ROADWAYS. USED FOR MAINTENANCE OF BUILDINGS, FACILITIES, OR ROADWAYS.	14.00	18.00 18.00
2022 CHEVROLET 1500 CC 4X4	\$30,099.00	USED FOR MAINTENANCE OF BUILDINGS, FACILITIES, OR ROADWAYS.	14.00	18.00
2022 CHEVROLET 1500 CC 4X4	\$30,099.00	USED FOR OFFICIAL LAW ENFORCEMENT PURPOSES FOR THE AGENCY.	14.00	18.00
2022 FORD F150 4X4	\$35,132.00	USED FOR MAINTENANCE OF BUILDINGS, FACILITIES, OR ROADWAYS.	16.00	22.00
2022 FORD F150 4X4	\$35,132.00	USED FOR MAINTENANCE OF BUILDINGS, FACILITIES, OR ROADWAYS.	16.00	22.00
2022 CHEVROLET 1500 4X4	\$30,099.00	USED FOR OFFICIAL LAW ENFORCEMENT PURPOSES FOR THE AGENCY.	14.00	18.00
2022 CHEVROLET 1500 4X4	\$30,099.00	USED FOR MAINTENANCE OF BUILDINGS, FACILITIES, OR ROADWAYS.	14.00	18.00
2022 CHEVROLET 1500 4X4	\$30,099.00	USED FOR MAINTENANCE OF BUILDINGS, FACILITIES, OR ROADWAYS.	14.00	18.00
2022 CHEVROLET TRAVERSE 4X2	\$28,416.00	USED TO TRANSPORT STAFF WHILE CONDUCTING STATE BUSINESS.	18.00	27.00
2022 CHEVROLET 1500 4X4	\$42,145.75	USED FOR OFFICIAL LAW ENFORCEMENT PURPOSES FOR THE AGENCY.	14.00	18.00
2022 CHEVROLET 1500 4X4	\$42,145.75	USED FOR OFFICIAL LAW ENFORCEMENT PURPOSES FOR THE AGENCY.	14.00	18.00
2022 CHEVROLET 1500 4X4	\$42,145.75	USED FOR OFFICIAL LAW ENFORCEMENT PURPOSES FOR THE AGENCY.	14.00	18.00
2022 CHEVROLET 1500 4X4	\$42,145.75	USED FOR OFFICIAL LAW ENFORCEMENT PURPOSES FOR THE AGENCY.	14.00	18.00
2022 FORD ESCAPE 4X2	\$21,648.00	USED TO TRANSPORT STAFF WHILE CONDUCTING STATE BUSINESS.	28.00	34.00
2022 FORD ESCAPE 4X2	\$21,648.00	USED TO TRANSPORT MATERIALS TO AND FROM FACILITIES.	28.00	34.00
2022 FORD ESCAPE 4X2	\$21,648.00	USED TO TRANSPORT MATERIALS TO AND FROM FACILITIES.	28.00	34.00
2022 FORD ESCAPE 4X2	\$21,648.00	USED TO TRANSPORT MATERIALS TO AND FROM FACILITIES.	28.00	34.00
2022 FORD ESCAPE 4X2	\$21,648.00	USED TO TRANSPORT MATERIALS TO AND FROM FACILITIES.	28.00	34.00
2022 FORD ESCAPE 4X2	\$21,648.00	USED TO TRANSPORT MATERIALS TO AND FROM FACILITIES.	28.00	34.00
2022 FORD ESCAPE 4X2	\$21,648.00	USED TO TRANSPORT STAFF WHILE CONDUCTING STATE BUSINESS.	28.00	34.00
2022 FORD ESCAPE 4X2	\$21,648.00	USED TO TRANSPORT STAFF WHILE CONDUCTING STATE BUSINESS.	28.00	34.00
2022 FORD EXPEDITION 4X2	\$39,450.00	USED TO TRANSPORT MATERIALS TO AND FROM FACILITIES.	16.00	23.00

DESCRIPTION	PURCHASE PRICE	Type of Use	FUEL EFFICIENCY TOWN	FUEL EFFICIENCY HIGHWAY
2022 FORD EXPEDITION 4X2	\$39,450.00	USED TO TRANSPORT MATERIALS TO AND FROM FACILITIES.	16.00	23.00
2022 FORD EXPEDITION 4X2	\$39,450.00	USED TO TRANSPORT MATERIALS TO AND FROM FACILITIES.	16.00	23.00
2022 FORD EXPEDITION 4X2	\$39,450.00	USED TO TRANSPORT MATERIALS TO AND FROM FACILITIES.	16.00	23.00
2022 FORD EXPEDITION 4X2	\$39,450.00	USED TO TRANSPORT MATERIALS TO AND FROM FACILITIES.	16.00	23.00
2022 FORD EXPEDITION 4X2	\$39,450.00	USED TO TRANSPORT MATERIALS TO AND FROM FACILITIES.	16.00	23.00
2022 FORD EXPEDITION 4X2	\$39,450.00	USED TO TRANSPORT MATERIALS TO AND FROM FACILITIES.	16.00	23.00
2022 FORD EXPEDITION 4X2	\$39,450.00	USED TO TRANSPORT MATERIALS TO AND FROM FACILITIES.	16.00	23.00
2022 FORD EXPEDITION 4X2	\$39,450.00	USED TO TRANSPORT MATERIALS TO AND FROM FACILITIES.	16.00	23.00
2022 FORD EXPEDITION 4X2	\$39,450.00	USED TO TRANSPORT MATERIALS TO AND FROM FACILITIES.	16.00	23.00
2022 CHEVROLET 1500 4X4	\$45,954.75	USED FOR OFFICIAL LAW ENFORCEMENT PURPOSES FOR THE AGENCY.	14.00	18.00
2022 CHEVROLET 1500 4X4	\$45,954.75	USED FOR OFFICIAL LAW ENFORCEMENT PURPOSES FOR THE AGENCY.	14.00	18.00
2022 CHEVROLET 1500 4X4	\$45,954.75	USED FOR OFFICIAL LAW ENFORCEMENT PURPOSES FOR THE AGENCY.	14.00	18.00
2022 CHEVROLET 1500 4X4	\$45,954.75	USED FOR OFFICIAL LAW ENFORCEMENT PURPOSES FOR THE AGENCY.	14.00	18.00
2022 CHEVROLET 1500 4X4	\$42,145.75	USED FOR OFFICIAL LAW ENFORCEMENT PURPOSES FOR THE AGENCY.	14.00	18.00
2022 CHEVROLET 1500 4X4	\$42,145.75	USED FOR OFFICIAL LAW ENFORCEMENT PURPOSES FOR THE AGENCY.	14.00	18.00
2022 CHEVROLET 1500 4X4	\$42,145.75	USED FOR OFFICIAL LAW ENFORCEMENT PURPOSES FOR THE AGENCY.	14.00	18.00
2022 CHEVROLET 1500 4X4	\$42,145.75	USED FOR OFFICIAL LAW ENFORCEMENT PURPOSES FOR THE AGENCY.	14.00	18.00
2022 CHEVROLET 1500 4X4	\$42,145.75	USED FOR OFFICIAL LAW ENFORCEMENT PURPOSES FOR THE AGENCY.	14.00	18.00
2022 CHEVROLET 1500 4X4	\$42,145.75	USED FOR OFFICIAL LAW ENFORCEMENT PURPOSES FOR THE AGENCY.	14.00	18.00
2022 CHEVROLET 1500 4X4	\$42,145.75	USED FOR OFFICIAL LAW ENFORCEMENT PURPOSES FOR THE AGENCY.	14.00	18.00
2022 CHEVROLET 1500 4X4	\$42,145.75	USED FOR OFFICIAL LAW ENFORCEMENT PURPOSES FOR THE AGENCY.	14.00	18.00
2022 CHEVROLET 1500 4X4	\$42,145.75	USED FOR OFFICIAL LAW ENFORCEMENT PURPOSES FOR THE AGENCY.	14.00	18.00
2022 CHEVROLET 1500 4X4	\$42,145.75	USED FOR OFFICIAL LAW ENFORCEMENT PURPOSES FOR THE AGENCY.	14.00	18.00
2022 CHEVROLET 1500 4X4	\$42,145.75	USED FOR OFFICIAL LAW ENFORCEMENT PURPOSES FOR THE AGENCY.	14.00	18.00
2022 CHEVROLET 1500 4X4	\$42,145.75	USED FOR OFFICIAL LAW ENFORCEMENT PURPOSES FOR THE AGENCY.	14.00	18.00
2022 CHEVROLET 1500 4X4	\$42,145.75	USED FOR OFFICIAL LAW ENFORCEMENT PURPOSES FOR THE AGENCY.	14.00	18.00
2022 CHEVROLET 1500 4X4	\$42,145.75	USED FOR OFFICIAL LAW ENFORCEMENT PURPOSES FOR THE AGENCY.	14.00	18.00
2022 CHEVROLET 1500 4X4	\$42,145.75	USED FOR OFFICIAL LAW ENFORCEMENT PURPOSES FOR THE AGENCY.	14.00	18.00
2022 CHEVROLET 1500 4X4	\$42,145.75	USED FOR OFFICIAL LAW ENFORCEMENT PURPOSES FOR THE AGENCY.	14.00	18.00
2022 CHEVROLET 1500 4X4	\$42,145.75	USED FOR OFFICIAL LAW ENFORCEMENT PURPOSES FOR THE AGENCY.	14.00	18.00
2022 CHEVROLET 1500 4X4	\$42,145.75	USED FOR OFFICIAL LAW ENFORCEMENT PURPOSES FOR THE AGENCY.	14.00	18.00
2022 CHEVROLET 1500 4X4	\$42,145.75	USED FOR OFFICIAL LAW ENFORCEMENT PURPOSES FOR THE AGENCY.	14.00	18.00
2022 CHEVROLET 1500 4X4	\$42,145.75 \$42,145.75	USED FOR OFFICIAL LAW ENFORCEMENT PURPOSES FOR THE AGENCY.	14.00	18.00 18.00
2022 CHEVROLET 1500 4X4 2022 CHEVROLET 1500 4X4	\$42,145.75	USED FOR OFFICIAL LAW ENFORCEMENT PURPOSES FOR THE AGENCY. USED FOR OFFICIAL LAW ENFORCEMENT PURPOSES FOR THE AGENCY.	14.00	18.00
2022 CHEVROLET 1500 4X4 2022 CHEVROLET 1500 4X4	\$42,145.75	USED FOR OFFICIAL LAW ENFORCEMENT PURPOSES FOR THE AGENCY.	14.00	18.00
2022 CHEVROLET 1500 4X4 2022 CHEVROLET 1500 4X4	\$42,145.75	USED FOR OFFICIAL LAW ENFORCEMENT PURPOSES FOR THE AGENCY.	14.00	18.00
2022 CHEVROLET 1500 4X4	\$42,145.75	USED FOR OFFICIAL LAW ENFORCEMENT PURPOSES FOR THE AGENCY.	14.00	18.00
2022 CHEVROLET 1500 4X4	\$42,145.75	USED FOR OFFICIAL LAW ENFORCEMENT PURPOSES FOR THE AGENCY.	14.00	18.00
2022 CHEVROLET 1500 4X4	\$42,145.75	USED FOR OFFICIAL LAW ENFORCEMENT PURPOSES FOR THE AGENCY.	14.00	18.00
2022 CHEVROLET 1500 4X4	\$42,145.75	USED FOR OFFICIAL LAW ENFORCEMENT PURPOSES FOR THE AGENCY.	14.00	18.00
2022 CHEVROLET 1500 4X4	\$42,145.75	USED FOR OFFICIAL LAW ENFORCEMENT PURPOSES FOR THE AGENCY.	14.00	18.00
2022 CHEVROLET 1500 4X4	\$42,145.75	USED FOR OFFICIAL LAW ENFORCEMENT PURPOSES FOR THE AGENCY.	14.00	18.00
2022 CHEVROLET 1500 4X4	\$42,145.75	USED FOR OFFICIAL LAW ENFORCEMENT PURPOSES FOR THE AGENCY.	14.00	18.00
2022 CHEVROLET 1500 4X4	\$42,145.75	USED FOR OFFICIAL LAW ENFORCEMENT PURPOSES FOR THE AGENCY.	14.00	18.00
2022 CHEVROLET 1500 4X4	\$42,145.75	USED FOR OFFICIAL LAW ENFORCEMENT PURPOSES FOR THE AGENCY.	14.00	18.00
2022 CHEVROLET 1500 4X4	\$42,145.75	USED FOR OFFICIAL LAW ENFORCEMENT PURPOSES FOR THE AGENCY.	14.00	18.00
2022 CHEVROLET 1500 4X4	\$42,145.75	USED FOR OFFICIAL LAW ENFORCEMENT PURPOSES FOR THE AGENCY.	14.00	18.00
2022 CHEVROLET 1500 4X4	\$42,145.75	USED FOR OFFICIAL LAW ENFORCEMENT PURPOSES FOR THE AGENCY.	14.00	18.00
2022 CHEVROLET 1500 4X4	\$42,145.75	USED FOR OFFICIAL LAW ENFORCEMENT PURPOSES FOR THE AGENCY.	14.00	18.00
2022 CHEVROLET 1500 4X4	\$42,145.75	USED FOR OFFICIAL LAW ENFORCEMENT PURPOSES FOR THE AGENCY.	14.00	18.00
2022 CHEVROLET 1500 4X4	\$42,145.75	USED FOR OFFICIAL LAW ENFORCEMENT PURPOSES FOR THE AGENCY.	14.00	18.00
2022 CHEVROLET 1500 4X4	\$42,145.75	USED FOR OFFICIAL LAW ENFORCEMENT PURPOSES FOR THE AGENCY.	14.00	18.00
2022 CHEVROLET 1500 4X4	\$42,145.75	USED FOR OFFICIAL LAW ENFORCEMENT PURPOSES FOR THE AGENCY.	14.00	18.00
2022 CHEVROLET 1500 4X4	\$42,145.75	USED FOR OFFICIAL LAW ENFORCEMENT PURPOSES FOR THE AGENCY.	14.00	18.00
2022 CHEVROLET 1500 4X4	\$42,145.75	USED FOR OFFICIAL LAW ENFORCEMENT PURPOSES FOR THE AGENCY.	14.00	18.00
2022 CHEVROLET 1500 4X4	\$42,145.75	USED FOR OFFICIAL LAW ENFORCEMENT PURPOSES FOR THE AGENCY.	14.00	18.00
2022 CHEVROLET 1500 4X4	\$42,145.75	USED FOR OFFICIAL LAW ENFORCEMENT PURPOSES FOR THE AGENCY.	14.00	18.00
2022 CHEVROLET 1500 4X4	\$42,145.75	USED FOR OFFICIAL LAW ENFORCEMENT PURPOSES FOR THE AGENCY.	14.00	18.00
2022 CHEVROLET 1500 4X4	\$42,145.75	USED FOR OFFICIAL LAW ENFORCEMENT PURPOSES FOR THE AGENCY.	14.00	18.00
2022 CHEVROLET 1500 4X4	\$42,145.75	USED FOR OFFICIAL LAW ENFORCEMENT PURPOSES FOR THE AGENCY.	14.00	18.00
2022 CHEVROLET 1500 4X4	\$42,145.75	USED FOR OFFICIAL LAW ENFORCEMENT PURPOSES FOR THE AGENCY.	14.00	18.00

DESCRIPTION PRICE Type of Use 2022 CHEVROLET 1500 4X4 \$42,145.75 USED FOR OFFICIAL LAW ENFORCEMENT PURPOSES FOR THE AGEN 2022 CHEVROLET 1500 4X4 \$42,145.75 USED FOR OFFICIAL LAW ENFORCEMENT PURPOSES FOR THE AGEN 2022 CHEVROLET 1500 4X4 \$42,145.75 USED FOR OFFICIAL LAW ENFORCEMENT PURPOSES FOR THE AGEN 2022 CHEVROLET 1500 4X4 \$42,145.75 USED FOR OFFICIAL LAW ENFORCEMENT PURPOSES FOR THE AGEN 2022 CHEVROLET 1500 4X4 \$42,145.75 USED FOR OFFICIAL LAW ENFORCEMENT PURPOSES FOR THE AGEN 2022 CHEVROLET 1500 4X4 \$42,145.75 USED FOR OFFICIAL LAW ENFORCEMENT PURPOSES FOR THE AGEN 2022 CHEVROLET 1500 4X4 \$42,145.75 USED FOR OFFICIAL LAW ENFORCEMENT PURPOSES FOR THE AGEN 2022 CHEVROLET 1500 4X4 \$42,145.75 USED FOR OFFICIAL LAW ENFORCEMENT PURPOSES FOR THE AGEN 2022 CHEVROLET 1500 4X4 \$42,145.75 USED FOR OFFICIAL LAW ENFORCEMENT PURPOSES FOR THE AGEN 2022 CHEVROLET 1500 4X4 \$42,145.75 USED FOR OFFICIAL LAW ENFORCEMENT PURPOSES FOR THE AGEN 2022 CHEVROLET 1500 4X4 \$42,145.75 USED FOR OFFICIAL LAW ENFORCEMENT PURPOSES FOR THE AGEN	CY. 14.00 CY. 14.00	18.00 18.00 18.00 18.00 18.00 18.00 18.00 18.00 18.00
2022 CHEVROLET 1500 4X4 \$42,145.75 USED FOR OFFICIAL LAW ENFORCEMENT PURPOSES FOR THE AGEN 2022 CHEVROLET 1500 4X4 \$42,145.75 USED FOR OFFICIAL LAW ENFORCEMENT PURPOSES FOR THE AGEN 2022 CHEVROLET 1500 4X4 \$42,145.75 USED FOR OFFICIAL LAW ENFORCEMENT PURPOSES FOR THE AGEN 2022 CHEVROLET 1500 4X4 \$42,145.75 USED FOR OFFICIAL LAW ENFORCEMENT PURPOSES FOR THE AGEN 2022 CHEVROLET 1500 4X4 \$42,145.75 USED FOR OFFICIAL LAW ENFORCEMENT PURPOSES FOR THE AGEN 2022 CHEVROLET 1500 4X4 \$42,145.75 USED FOR OFFICIAL LAW ENFORCEMENT PURPOSES FOR THE AGEN 2022 CHEVROLET 1500 4X4 \$42,145.75 USED FOR OFFICIAL LAW ENFORCEMENT PURPOSES FOR THE AGEN 2022 CHEVROLET 1500 4X4 \$42,145.75 USED FOR OFFICIAL LAW ENFORCEMENT PURPOSES FOR THE AGEN 2022 CHEVROLET 1500 4X4 \$42,145.75 USED FOR OFFICIAL LAW ENFORCEMENT PURPOSES FOR THE AGEN	CY. 14.00 CY. 14.00	18.00 18.00 18.00 18.00 18.00 18.00 18.00
2022 CHEVROLET 1500 4X4 \$42,145.75 USED FOR OFFICIAL LAW ENFORCEMENT PURPOSES FOR THE AGEN 2022 CHEVROLET 1500 4X4 \$42,145.75 USED FOR OFFICIAL LAW ENFORCEMENT PURPOSES FOR THE AGEN 2022 CHEVROLET 1500 4X4 \$42,145.75 USED FOR OFFICIAL LAW ENFORCEMENT PURPOSES FOR THE AGEN 2022 CHEVROLET 1500 4X4 \$42,145.75 USED FOR OFFICIAL LAW ENFORCEMENT PURPOSES FOR THE AGEN 2022 CHEVROLET 1500 4X4 \$42,145.75 USED FOR OFFICIAL LAW ENFORCEMENT PURPOSES FOR THE AGEN 2022 CHEVROLET 1500 4X4 \$42,145.75 USED FOR OFFICIAL LAW ENFORCEMENT PURPOSES FOR THE AGEN 2022 CHEVROLET 1500 4X4 \$42,145.75 USED FOR OFFICIAL LAW ENFORCEMENT PURPOSES FOR THE AGEN	CY. 14.00 CY. 14.00	18.00 18.00 18.00 18.00 18.00 18.00
2022 CHEVROLET 1500 4X4 \$42,145.75 USED FOR OFFICIAL LAW ENFORCEMENT PURPOSES FOR THE AGEN 2022 CHEVROLET 1500 4X4 \$42,145.75 USED FOR OFFICIAL LAW ENFORCEMENT PURPOSES FOR THE AGEN 2022 CHEVROLET 1500 4X4 \$42,145.75 USED FOR OFFICIAL LAW ENFORCEMENT PURPOSES FOR THE AGEN 2022 CHEVROLET 1500 4X4 \$42,145.75 USED FOR OFFICIAL LAW ENFORCEMENT PURPOSES FOR THE AGEN	CY. 14.00 CY. 14.00 CY. 14.00 CY. 14.00 CY. 14.00 CY. 14.00 CY. 14.00 CY. 14.00 CY. 14.00	18.00 18.00 18.00 18.00
2022 CHEVROLET 1500 4X4 \$42,145.75 USED FOR OFFICIAL LAW ENFORCEMENT PURPOSES FOR THE AGEN 2022 CHEVROLET 1500 4X4 \$42,145.75 USED FOR OFFICIAL LAW ENFORCEMENT PURPOSES FOR THE AGEN 2022 CHEVROLET 1500 4X4 \$42,145.75 USED FOR OFFICIAL LAW ENFORCEMENT PURPOSES FOR THE AGEN 2022 CHEVROLET 1500 4X4 \$42,145.75 USED FOR OFFICIAL LAW ENFORCEMENT PURPOSES FOR THE AGEN	CY. 14.00 CY. 14.00 CY. 14.00 CY. 14.00 CY. 14.00 CY. 14.00 CY. 14.00 CY. 14.00 CY. 14.00	18.00 18.00 18.00
2022 CHEVROLET 1500 4X4 \$42,145.75 USED FOR OFFICIAL LAW ENFORCEMENT PURPOSES FOR THE AGEN 2022 CHEVROLET 1500 4X4 \$42,145.75 USED FOR OFFICIAL LAW ENFORCEMENT PURPOSES FOR THE AGEN	CY. 14.00 CY. 14.00 CY. 14.00 CY. 14.00 CY. 14.00 CY. 14.00	18.00 18.00
2022 CHEVROLET 1500 4X4 \$42,145.75 USED FOR OFFICIAL LAW ENFORCEMENT PURPOSES FOR THE AGEN	CY. 14.00 CY. 14.00 CY. 14.00 CY. 14.00 CY. 14.00	18.00
	CY. 14.00 CY. 14.00 CY. 14.00	
2022 CHEVROLET 1500 4X4 \$42,145,75 USED FOR OFFICIAL LAW ENFORCEMENT PURPOSES FOR THE AGEN	CY. 14.00 CY. 14.00	18.00
TIE, I I I I I I I I I I I I I I I I I I	CY. 14.00	
2022 CHEVROLET 1500 4X4 \$42,145.75 USED FOR OFFICIAL LAW ENFORCEMENT PURPOSES FOR THE AGEN		18.00
2022 CHEVROLET 1500 4X4 \$42,145.75 USED FOR OFFICIAL LAW ENFORCEMENT PURPOSES FOR THE AGEN		18.00
2022 CHEVROLET 1500 4X4 \$42,145.75 USED FOR OFFICIAL LAW ENFORCEMENT PURPOSES FOR THE AGEN	CY. 14.00	18.00
2022 CHEVROLET 1500 4X4 \$42,145.75 USED FOR OFFICIAL LAW ENFORCEMENT PURPOSES FOR THE AGEN	CY. 14.00	18.00
2022 CHEVROLET 2500 4X4 \$35,746.00 USED TO CONDUCT SCIENTIFIC RESEARCH.	14.00	18.00
2022 CHEVROLET 1500 4X4 \$30,099.00 USED FOR MAINTENANCE OF BUILDINGS, FACILITIES, OR ROADWAYS	. 14.00	18.00
2022 CHEVROLET 1500 4X4 \$30,099.00 USED FOR MAINTENANCE OF BUILDINGS, FACILITIES, OR ROADWAYS	. 14.00	18.00
2022 CHEVROLET 1500 CREW 4X4 \$30,099.00 USED FOR MAINTENANCE OF BUILDINGS, FACILITIES, OR ROADWAYS	. 14.00	18.00
2022 CHEVROLET 1500 4X4 \$30,099.00 USED FOR MAINTENANCE OF BUILDINGS, FACILITIES, OR ROADWAYS		18.00
2022 CHEVROLET 1500 CREW 4X4 \$30,099.00 USED FOR MAINTENANCE OF BUILDINGS, FACILITIES, OR ROADWAYS		18.00
2022 CHEVROLET 1500 CREW 4X4 \$30,099.00 USED FOR MAINTENANCE OF BUILDINGS, FACILITIES, OR ROADWAYS	. 14.00	18.00
2022 CHEVROLET 1500 4X4 \$30,099.00 USED FOR MAINTENANCE OF BUILDINGS, FACILITIES, OR ROADWAYS	. 14.00	18.00
2022 CHEVROLET 1500 4X4 \$30,099.00 USED FOR MAINTENANCE OF BUILDINGS, FACILITIES, OR ROADWAYS		18.00
2022 CHEVROLET 1500 CREW 4X4 \$30,099.00 USED FOR MAINTENANCE OF BUILDINGS, FACILITIES, OR ROADWAYS		18.00
2022 CHEVROLET 1500 4X4 \$30,099.00 USED FOR MAINTENANCE OF BUILDINGS, FACILITIES, OR ROADWAYS		18.00
2022 CHEVROLET 1500 CREW 4X4 \$30,099.00 USED FOR MAINTENANCE OF BUILDINGS, FACILITIES, OR ROADWAYS		18.00
2022 CHEVROLET 1500 4X4 \$30,099.00 USED FOR MAINTENANCE OF BUILDINGS, FACILITIES, OR ROADWAYS		18.00
2022 CHEVROLET 1500 CREW 4X4 \$30,099.00 USED FOR MAINTENANCE OF BUILDINGS, FACILITIES, OR ROADWAYS		18.00
2022 CHEVROLET 1500 4X4 \$30,099.00 USED FOR MAINTENANCE OF BUILDINGS, FACILITIES, OR ROADWAYS		18.00
2022 CHEVROLET 1500 4X4 \$30,099.00 USED FOR MAINTENANCE OF BUILDINGS, FACILITIES, OR ROADWAYS		18.00
2022 CHEVROLET 1500 4X4 \$30,099.00 USED FOR MAINTENANCE OF BUILDINGS, FACILITIES, OR ROADWAYS		18.00
2022 CHEVROLET 1500 4X4 \$30,099.00 USED FOR MAINTENANCE OF BUILDINGS, FACILITIES, OR ROADWAYS		18.00
2022 CHEVROLET 1500 4X4 \$30,099.00 USED FOR MAINTENANCE OF BUILDINGS, FACILITIES, OR ROADWAYS		18.00
2022 CHEVROLET 1500 4X4 \$30,099.00 USED FOR MAINTENANCE OF BUILDINGS, FACILITIES, OR ROADWAYS		18.00
2022 CHEVROLET 1500 4X4 \$30,099.00 USED FOR MAINTENANCE OF BUILDINGS, FACILITIES, OR ROADWAYS		18.00
2022 CHEVROLET 1500 4X4 \$30,099.00 USED FOR MAINTENANCE OF BUILDINGS, FACILITIES, OR ROADWAYS		18.00
2022 CHEVROLET 1500 4X4 \$30,099.00 USED FOR MAINTENANCE OF BUILDINGS, FACILITIES, OR ROADWAYS		18.00
2022 CHEVROLET 1500 4X4 \$30,099.00 USED FOR MAINTENANCE OF BUILDINGS, FACILITIES, OR ROADWAYS 2022 CHEVROLET 1500 4X4 \$30,099.00 USED FOR MAINTENANCE OF BUILDINGS, FACILITIES, OR ROADWAYS		18.00 18.00
2022 CHEVROLET 1500 4X4 \$30,099.00 USED FOR MAINTENANCE OF BUILDINGS, FACILITIES, OR ROADWAYS 2022 CHEVROLET 1500 4X4 \$30,099.00 USED FOR MAINTENANCE OF BUILDINGS, FACILITIES, OR ROADWAYS		18.00
2022 CHEVROLET 1500 4X4 \$30,099.00 USED FOR MAINTENANCE OF BUILDINGS, FACILITIES, OR ROADWAYS		18.00
2022 CHEVROLET 1500 4X4 \$30,099.00 USED FOR MAINTENANCE OF BUILDINGS, FACILITIES, OR ROADWAYS		18.00
2022 CHEVROLET 1500 4X4 \$30,099.00 USED FOR MAINTENANCE OF BUILDINGS, FACILITIES, OR ROADWAYS		18.00
2022 CHEVROLET 1500 4X4 \$30,099.00 USED FOR MAINTENANCE OF BUILDINGS, FACILITIES, OR ROADWAYS		18.00
2022 CHEVROLET 1500 4X4 \$30,099.00 USED FOR MAINTENANCE OF BUILDINGS, FACILITIES, OR ROADWAYS		18.00
2022 CHEVROLET 1500 4X4 \$30,099.00 USED FOR MAINTENANCE OF BUILDINGS, FACILITIES, OR ROADWAYS		18.00
2022 CHEVROLET 1500 4X4 \$30,099.00 USED FOR MAINTENANCE OF BUILDINGS, FACILITIES, OR ROADWAYS		18.00
2022 CHEVROLET 1500 4X4 \$30,099.00 USED FOR MAINTENANCE OF BUILDINGS, FACILITIES, OR ROADWAYS		18.00
2022 CHEVROLET 1500 4X4 \$30,099.00 USED FOR MAINTENANCE OF BUILDINGS, FACILITIES, OR ROADWAYS		18.00
2022 CHEVROLET 1500 4X4 \$30,099.00 USED FOR MAINTENANCE OF BUILDINGS, FACILITIES, OR ROADWAYS		18.00
2022 CHEVROLET 1500 4X4 \$30,099.00 USED FOR MAINTENANCE OF BUILDINGS, FACILITIES, OR ROADWAYS		18.00
2022 CHEVROLET 1500 4X4 \$30,099.00 USED FOR MAINTENANCE OF BUILDINGS, FACILITIES, OR ROADWAYS		18.00
2022 CHEVROLET 1500 4X4 \$30,099.00 USED FOR MAINTENANCE OF BUILDINGS, FACILITIES, OR ROADWAYS		18.00
2022 CHEVROLET 1500 4X4 \$30,099.00 USED FOR MAINTENANCE OF BUILDINGS, FACILITIES, OR ROADWAYS		18.00
2022 CHEVROLET 1500 4X4 \$30,099.00 USED FOR MAINTENANCE OF BUILDINGS, FACILITIES, OR ROADWAYS		18.00
2022 CHEVROLET 1500 4X4 \$30,099.00 USED FOR MAINTENANCE OF BUILDINGS, FACILITIES, OR ROADWAYS	. 14.00	18.00
2022 CHEVROLET 1500 4X4 \$30,099.00 USED FOR MAINTENANCE OF BUILDINGS, FACILITIES, OR ROADWAYS	. 14.00	18.00
2022 CHEVROLET 1500 4X4 \$30,099.00 USED FOR MAINTENANCE OF BUILDINGS, FACILITIES, OR ROADWAYS	. 14.00	18.00
2022 CHEVROLET 1500 4X4 \$30,099.00 USED FOR MAINTENANCE OF BUILDINGS, FACILITIES, OR ROADWAYS	. 14.00	18.00
2022 CHEVROLET 1500 4X4 \$30,099.00 USED FOR MAINTENANCE OF BUILDINGS, FACILITIES, OR ROADWAYS	. 14.00	18.00
2022 CHEVROLET 1500 4X4 \$30,099.00 USED FOR MAINTENANCE OF BUILDINGS, FACILITIES, OR ROADWAYS	. 14.00	18.00
2022 CHEVROLET 1500 4X4 \$30,099.00 USED FOR MAINTENANCE OF BUILDINGS, FACILITIES, OR ROADWAYS	. 14.00	18.00
2022 CHEVROLET 1500 4X4 \$30,099.00 USED FOR MAINTENANCE OF BUILDINGS, FACILITIES, OR ROADWAYS	. 14.00	18.00

DESCRIPTION	PURCHASE PRICE	Type of Use	FUEL EFFICIENCY TOWN	FUEL EFFICIENCY HIGHWAY
2022 CHEVROLET 1500 4X4	\$30,099.00	USED FOR MAINTENANCE OF BUILDINGS, FACILITIES, OR ROADWAYS.	14.00	18.00
2022 CHEVROLET 1500 4X4	\$30,099.00	USED FOR MAINTENANCE OF BUILDINGS, FACILITIES, OR ROADWAYS.	14.00	18.00
2022 CHEVROLET 1500 4X4	\$30,099.00	USED FOR MAINTENANCE OF BUILDINGS, FACILITIES, OR ROADWAYS.	14.00	18.00
2022 CHEVROLET 1500 4X4	\$30,099.00	USED FOR MAINTENANCE OF BUILDINGS, FACILITIES, OR ROADWAYS.	14.00	18.00
2022 CHEVROLET 1500 4X4	\$30,099.00	USED FOR MAINTENANCE OF BUILDINGS, FACILITIES, OR ROADWAYS.	14.00	18.00
2022 CHEVROLET 1500 4X4	\$30,099.00	USED FOR MAINTENANCE OF BUILDINGS, FACILITIES, OR ROADWAYS.	14.00	18.00
2022 CHEVROLET 1500 4X4	\$30,099.00	USED FOR MAINTENANCE OF BUILDINGS, FACILITIES, OR ROADWAYS.	14.00	18.00
2022 CHEVROLET 1500 4X4	\$30,099.00	USED FOR MAINTENANCE OF BUILDINGS, FACILITIES, OR ROADWAYS.	14.00	18.00
2022 CHEVROLET 1500 4X4	\$30,099.00	USED FOR MAINTENANCE OF BUILDINGS, FACILITIES, OR ROADWAYS.	14.00	18.00
2022 CHEVROLET 1500 4X4	\$30,099.00	USED FOR MAINTENANCE OF BUILDINGS, FACILITIES, OR ROADWAYS.	14.00	18.00
2022 CHEVROLET 1500 4X4	\$30,099.00	USED FOR MAINTENANCE OF BUILDINGS, FACILITIES, OR ROADWAYS.	14.00	18.00
2022 CHEVROLET 1500 4X4	\$30,099.00	USED FOR MAINTENANCE OF BUILDINGS, FACILITIES, OR ROADWAYS.	14.00	18.00
2022 CHEVROLET 1500 4X4	\$30,099.00	USED FOR MAINTENANCE OF BUILDINGS, FACILITIES, OR ROADWAYS.	14.00	18.00
2022 CHEVROLET 1500 4X4	\$30,099.00	USED FOR MAINTENANCE OF BUILDINGS, FACILITIES, OR ROADWAYS.	14.00	18.00
2022 CHEVROLET 1500 4X4	\$30,099.00	USED FOR MAINTENANCE OF BUILDINGS, FACILITIES, OR ROADWAYS.	14.00	18.00
2022 CHEVROLET 1500 4X4	\$30,099.00	USED FOR MAINTENANCE OF BUILDINGS, FACILITIES, OR ROADWAYS.	14.00	18.00
2022 CHEVROLET 1500 4X4	\$30,099.00	USED FOR MAINTENANCE OF BUILDINGS, FACILITIES, OR ROADWAYS.	14.00	18.00
2022 CHEVROLET 1500 4X4	\$30,099.00	USED FOR MAINTENANCE OF BUILDINGS, FACILITIES, OR ROADWAYS.	14.00	18.00
2022 CHEVROLET 1500 4X4	\$30,099.00	USED FOR MAINTENANCE OF BUILDINGS, FACILITIES, OR ROADWAYS.	14.00	18.00
2022 CHEVROLET 1500 4X4	\$30,099.00	USED FOR MAINTENANCE OF BUILDINGS, FACILITIES, OR ROADWAYS.	14.00	18.00
2022 CHEVROLET 1500 4X4	\$30,099.00	USED FOR MAINTENANCE OF BUILDINGS, FACILITIES, OR ROADWAYS.	14.00	18.00
2022 CHEVROLET 1500 4X4	\$30,099.00	USED FOR MAINTENANCE OF BUILDINGS, FACILITIES, OR ROADWAYS.	14.00	18.00
2022 CHEVROLET 1500 4X4	\$30,099.00	USED FOR MAINTENANCE OF BUILDINGS, FACILITIES, OR ROADWAYS.	14.00	18.00
2022 CHEVROLET 1500 4X4	\$30,099.00	USED FOR MAINTENANCE OF BUILDINGS, FACILITIES, OR ROADWAYS.	14.00	18.00
2022 CHEVROLET 1500 4X4	\$30,099.00	USED FOR MAINTENANCE OF BUILDINGS, FACILITIES, OR ROADWAYS.	14.00	18.00
2022 CHEVROLET 1500 4X4	\$30,099.00	USED FOR MAINTENANCE OF BUILDINGS, FACILITIES, OR ROADWAYS.	14.00	18.00
2022 CHEVROLET 1500 4X4	\$30,099.00	USED FOR MAINTENANCE OF BUILDINGS, FACILITIES, OR ROADWAYS.	14.00	18.00
2022 CHEVROLET 1500 4X4	\$30,099.00	USED FOR MAINTENANCE OF BUILDINGS, FACILITIES, OR ROADWAYS.	14.00	18.00
2022 CHEVROLET 1500 4X4	\$30,099.00	USED FOR MAINTENANCE OF BUILDINGS, FACILITIES, OR ROADWAYS.	14.00	18.00
2022 CHEVROLET 1500 4X4	\$30,099.00	USED FOR MAINTENANCE OF BUILDINGS, FACILITIES, OR ROADWAYS.	14.00	18.00
2022 CHEVROLET 1500 4X4	\$30,099.00	USED FOR MAINTENANCE OF BUILDINGS, FACILITIES, OR ROADWAYS.	14.00	18.00
2022 CHEVROLET 1500 4X4	\$30,099.00	USED FOR MAINTENANCE OF BUILDINGS, FACILITIES, OR ROADWAYS.	14.00	18.00
2022 CHEVROLET 1500 4X4	\$30,099.00 \$30,099.00	USED FOR MAINTENANCE OF BUILDINGS, FACILITIES, OR ROADWAYS.	14.00	18.00 18.00
2022 CHEVROLET 1500 4X4 2022 CHEVROLET 1500 CC 4X4	\$30,099.00	USED FOR MAINTENANCE OF BUILDINGS, FACILITIES, OR ROADWAYS. USED FOR MAINTENANCE OF BUILDINGS, FACILITIES, OR ROADWAYS.	14.00	18.00
2022 CHEVROLET 1500 CC 4X4 2022 CHEVROLET 1500 CC 4X4	\$30,099.00	USED FOR MAINTENANCE OF BUILDINGS, FACILITIES, OR ROADWAYS.	14.00	18.00
2022 CHEVROLET 1500 CC 4X4	\$30,099.00	USED FOR MAINTENANCE OF BUILDINGS, FACILITIES, OR ROADWAYS.	14.00	18.00
2022 CHEVROLET 1500 CC 4X4	\$30,099.00	USED FOR MAINTENANCE OF BUILDINGS, FACILITIES, OR ROADWAYS.	14.00	18.00
2022 CHEVROLET 1500 CC 4X4	\$30,099.00	USED FOR MAINTENANCE OF BUILDINGS, FACILITIES, OR ROADWAYS.	14.00	18.00
2022 CHEVROLET 1500 CC 4X4	\$30,099.00	USED FOR MAINTENANCE OF BUILDINGS, FACILITIES, OR ROADWAYS.	14.00	18.00
2022 CHEVROLET 1500 4X4	\$30,099.00	USED FOR OFFICIAL LAW ENFORCEMENT PURPOSES FOR THE AGENCY.	14.00	18.00
2022 CHEVROLET 1500 4X4	\$30,099.00	USED FOR OFFICIAL LAW ENFORCEMENT PURPOSES FOR THE AGENCY.	14.00	18.00
2022 CHEVROLET 1500 4X4	\$30,099.00	USED FOR OFFICIAL LAW ENFORCEMENT PURPOSES FOR THE AGENCY.	14.00	18.00
2022 CHEVROLET 1500 4X4	\$30,099.00	USED FOR OFFICIAL LAW ENFORCEMENT PURPOSES FOR THE AGENCY.	14.00	18.00
2022 CHEVROLET 1500 4X4	\$30,099.00	USED FOR OFFICIAL LAW ENFORCEMENT PURPOSES FOR THE AGENCY.	14.00	18.00
2022 CHEVROLET 1500 4X4	\$30,099.00	USED FOR OFFICIAL LAW ENFORCEMENT PURPOSES FOR THE AGENCY.	14.00	18.00
2022 CHEVROLET 1500 4X4	\$30,099.00	USED FOR MAINTENANCE OF BUILDINGS, FACILITIES, OR ROADWAYS.	14.00	18.00
2022 CHEVROLET 1500 4X4	\$30,099.00	USED FOR MAINTENANCE OF BUILDINGS, FACILITIES, OR ROADWAYS.	14.00	18.00
2022 CHEVROLET 1500 4X4	\$30,099.00	USED FOR MAINTENANCE OF BUILDINGS, FACILITIES, OR ROADWAYS.	14.00	18.00
2022 CHEVROLET 1500 4X4	\$30,099.00	USED FOR MAINTENANCE OF BUILDINGS, FACILITIES, OR ROADWAYS.	14.00	18.00
2022 CHEVROLET 1500 4X4	\$30,099.00	USED FOR MAINTENANCE OF BUILDINGS, FACILITIES, OR ROADWAYS.	14.00	18.00
2022 CHEVROLET 1500 4X4	\$30,099.00	USED FOR MAINTENANCE OF BUILDINGS, FACILITIES, OR ROADWAYS.	14.00	18.00
2022 CHEVROLET 1500 4X4	\$30,099.00	USED FOR MAINTENANCE OF BUILDINGS, FACILITIES, OR ROADWAYS.	14.00	18.00
2022 CHEVROLET 1500 4X4	\$30,099.00	USED FOR MAINTENANCE OF BUILDINGS, FACILITIES, OR ROADWAYS.	14.00	18.00
2022 CHEVROLET 1500 4X4	\$30,099.00	USED FOR MAINTENANCE OF BUILDINGS, FACILITIES, OR ROADWAYS.	14.00	18.00
2022 CHEVROLET 1500 4X4	\$49,291.75	USED FOR OFFICIAL LAW ENFORCEMENT PURPOSES FOR THE AGENCY.	14.00	18.00
2022 CHEVROLET 1500 4X4	\$49,291.75	USED FOR OFFICIAL LAW ENFORCEMENT PURPOSES FOR THE AGENCY.	14.00	18.00
2022 CHEVROLET 1500 4X4	\$49,291.75	USED FOR OFFICIAL LAW ENFORCEMENT PURPOSES FOR THE AGENCY.	14.00	18.00
2022 CHEVROLET 1500 4X4	\$49,291.75	USED FOR OFFICIAL LAW ENFORCEMENT PURPOSES FOR THE AGENCY.	14.00	18.00
2022 CHEVROLET TAHOE 4X4	\$46,093.75	USED TO INVESTIGATE AND ENFORCE SAFETY OR ENVIRONMENTAL CODES.	14.00	19.00
2022 CHEVROLET TAHOE 4X2	\$45,741.00	USED TO TRANSPORT MATERIALS TO AND FROM FACILITIES.	15.00	20.00
2022 FORD F150 EXT CAB 4X4	\$32,510.00	USED TO CONDUCT SCIENTIFIC RESEARCH.	16.00	22.00

DESCRIPTION	PURCHASE PRICE	Time of the	FUEL EFFICIENCY TOWN	FUEL EFFICIENCY HIGHWAY
		Type of Use		
2022 FORD F150 EXT CAB 4X4	\$32,510.00 \$32,510.00	USED TO CONDUCT SCIENTIFIC RESEARCH.	16.00	22.00 22.00
2022 FORD F150 EXT CAB 4X4 2022 FORD F150 EXT CAB 4X4	\$32,510.00	USED TO CONDUCT SCIENTIFIC RESEARCH. USED TO CONDUCT SCIENTIFIC RESEARCH.	16.00 16.00	22.00
2022 FORD F150 EXT CAB 4X4 2022 FORD F150 EXT CAB 4X4	\$32,510.00	USED TO CONDUCT SCIENTIFIC RESEARCH.	16.00	22.00
2022 FORD F150 EXT CAB 4X4	\$32,510.00	USED TO CONDUCT SCIENTIFIC RESEARCH.	16.00	22.00
2022 FORD F150 EXT CAB 4X4	\$32,510.00	USED TO CONDUCT SCIENTIFIC RESEARCH.	16.00	22.00
2022 FORD F150 4X4	\$32,510.00	USED TO CONDUCT SCIENTIFIC RESEARCH.	16.00	22.00
2022 FORD F150 EXT CAB 4X4	\$32,510.00	USED TO CONDUCT SCIENTIFIC RESEARCH.	16.00	22.00
2022 FORD F150 4X4	\$32,510.00	USED TO CONDUCT SCIENTIFIC RESEARCH.	16.00	22.00
2022 FORD F150 EXT CAB 4X4	\$32,510.00	USED TO CONDUCT SCIENTIFIC RESEARCH.	16.00	22.00
2022 FORD F150 EXT CAB 4X4	\$32,510.00	USED TO CONDUCT SCIENTIFIC RESEARCH.	16.00	22.00
2022 FORD F150 EXT CAB 4X4	\$32,510.00	USED TO CONDUCT SCIENTIFIC RESEARCH.	16.00	22.00
2022 FORD F150 EXT CAB 4X4	\$32,510.00	USED TO CONDUCT SCIENTIFIC RESEARCH.	16.00	22.00
2022 FORD F150 4X4	\$32,510.00	USED TO CONDUCT SCIENTIFIC RESEARCH.	16.00	22.00
2022 FORD F150 4X4	\$32,510.00	USED TO CONDUCT SCIENTIFIC RESEARCH.	16.00	22.00
2022 FORD F150 EXT CAB 4X4	\$32,510.00	USED TO CONDUCT SCIENTIFIC RESEARCH.	16.00	22.00
2022 CHEVROLET 1500 4X4	\$43,958.57	USED FOR OFFICIAL LAW ENFORCEMENT PURPOSES FOR THE AGENCY.	14.00	18.00
2022 CHEVROLET 1500 4X4	\$43,958.57	USED FOR OFFICIAL LAW ENFORCEMENT PURPOSES FOR THE AGENCY.	14.00	18.00
2022 CHEVROLET 1500 4X4	\$43,958.57	USED FOR OFFICIAL LAW ENFORCEMENT PURPOSES FOR THE AGENCY.	14.00	18.00
2022 CHEVROLET 1500 4X4	\$43,958.57	USED FOR OFFICIAL LAW ENFORCEMENT PURPOSES FOR THE AGENCY.	14.00	18.00
2022 CHEVROLET 1500 4X4	\$43,958.57	USED FOR OFFICIAL LAW ENFORCEMENT PURPOSES FOR THE AGENCY.	14.00	18.00
2022 CHEVROLET 1500 4X4	\$43,958.57	USED FOR OFFICIAL LAW ENFORCEMENT PURPOSES FOR THE AGENCY.	14.00	18.00
2022 CHEVROLET 1500 4X4	\$43,958.57	USED FOR OFFICIAL LAW ENFORCEMENT PURPOSES FOR THE AGENCY.	14.00	18.00
2022 CHEVROLET 1500 4X4	\$43,958.57	USED FOR OFFICIAL LAW ENFORCEMENT PURPOSES FOR THE AGENCY.	14.00	18.00
2022 CHEVROLET 1500 4X4	\$43,958.57	USED FOR OFFICIAL LAW ENFORCEMENT PURPOSES FOR THE AGENCY.	14.00	18.00
2022 CHEVROLET 1500 4X4	\$43,958.57	USED FOR OFFICIAL LAW ENFORCEMENT PURPOSES FOR THE AGENCY.	14.00	18.00
2022 CHEVROLET 1500 4X4	\$43,958.57	USED FOR OFFICIAL LAW ENFORCEMENT PURPOSES FOR THE AGENCY.	14.00	18.00
2022 CHEVROLET 1500 4X4	\$43,958.57	USED FOR OFFICIAL LAW ENFORCEMENT PURPOSES FOR THE AGENCY.	14.00	18.00
2022 CHEVROLET 1500 4X4	\$43,958.57	USED FOR OFFICIAL LAW ENFORCEMENT PURPOSES FOR THE AGENCY.	14.00	18.00
2022 CHEVROLET 1500 4X4	\$43,958.57	USED FOR OFFICIAL LAW ENFORCEMENT PURPOSES FOR THE AGENCY.	14.00	18.00
2022 CHEVROLET 1500 4X4	\$43,958.57	USED FOR OFFICIAL LAW ENFORCEMENT PURPOSES FOR THE AGENCY.	14.00	18.00
2022 CHEVROLET 1500 4X4	\$43,958.57	USED FOR OFFICIAL LAW ENFORCEMENT PURPOSES FOR THE AGENCY.	14.00	18.00
2022 CHEVROLET 1500 4X4	\$43,958.57	USED FOR OFFICIAL LAW ENFORCEMENT PURPOSES FOR THE AGENCY.	14.00	18.00
2022 CHEVROLET 1500 4X4	\$43,958.57	USED FOR OFFICIAL LAW ENFORCEMENT PURPOSES FOR THE AGENCY.	14.00	18.00
2022 CHEVROLET 1500 4X4	\$43,958.57	USED FOR OFFICIAL LAW ENFORCEMENT PURPOSES FOR THE AGENCY.	14.00	18.00
2022 CHEVROLET 1500 4X4	\$43,958.57	USED FOR OFFICIAL LAW ENFORCEMENT PURPOSES FOR THE AGENCY.	14.00	18.00
2022 CHEVROLET 1500 4X4	\$43,958.57	USED FOR OFFICIAL LAW ENFORCEMENT PURPOSES FOR THE AGENCY.	14.00	18.00
2022 CHEVROLET 1500 4X4	\$43,958.57	USED FOR OFFICIAL LAW ENFORCEMENT PURPOSES FOR THE AGENCY.	14.00	18.00
2022 CHEVROLET 1500 4X4	\$43,958.57	USED FOR OFFICIAL LAW ENFORCEMENT PURPOSES FOR THE AGENCY.	14.00	18.00
2022 CHEVROLET 1500 4X4	\$43,958.57	USED FOR OFFICIAL LAW ENFORCEMENT PURPOSES FOR THE AGENCY.	14.00	18.00
2022 CHEVROLET 1500 4X4	\$43,958.57	USED FOR OFFICIAL LAW ENFORCEMENT PURPOSES FOR THE AGENCY.	14.00	18.00
2022 CHEVROLET 1500 4X4	\$43,958.57	USED FOR OFFICIAL LAW ENFORCEMENT PURPOSES FOR THE AGENCY.	14.00	18.00
2022 CHEVROLET 1500 4X4	\$43,958.57	USED FOR OFFICIAL LAW ENFORCEMENT PURPOSES FOR THE AGENCY.	14.00	18.00
2022 CHEVROLET 1500 4X4	\$43,958.57	USED FOR OFFICIAL LAW ENFORCEMENT PURPOSES FOR THE AGENCY.	14.00	18.00
2022 CHEVROLET 1500 4X4	\$43,958.57	USED FOR OFFICIAL LAW ENFORCEMENT PURPOSES FOR THE AGENCY.	14.00	18.00
2022 CHEVROLET 1500 4X4	\$43,958.57	USED FOR OFFICIAL LAW ENFORCEMENT PURPOSES FOR THE AGENCY.	14.00	18.00
2022 CHEVROLET 1500 4X4	\$43,958.57	USED FOR OFFICIAL LAW ENFORCEMENT PURPOSES FOR THE AGENCY.	14.00	18.00
2022 CHEVROLET 1500 4X4	\$43,958.57	USED FOR OFFICIAL LAW ENFORCEMENT PURPOSES FOR THE AGENCY.	14.00	18.00
2022 CHEVROLET 1500 4X4	\$43,958.57	USED FOR OFFICIAL LAW ENFORCEMENT PURPOSES FOR THE AGENCY.	14.00	18.00
2022 CHEVROLET 1500 4X4	\$43,958.57	USED FOR OFFICIAL LAW ENFORCEMENT PURPOSES FOR THE AGENCY.	14.00	18.00
2022 CHEVROLET 1500 4X4	\$43,958.57	USED FOR OFFICIAL LAW ENFORCEMENT PURPOSES FOR THE AGENCY.	14.00	18.00
2022 CHEVROLET 1500 4X4	\$43,958.57	USED FOR OFFICIAL LAW ENFORCEMENT PURPOSES FOR THE AGENCY.	14.00	18.00
2022 CHEVROLET 1500 4X4	\$43,958.57	USED FOR OFFICIAL LAW ENFORCEMENT PURPOSES FOR THE AGENCY.	14.00	18.00
2022 CHEVROLET 1500 4X4	\$43,958.57	USED FOR OFFICIAL LAW ENFORCEMENT PURPOSES FOR THE AGENCY.	14.00	18.00
2022 CHEVROLET 1500 4X4	\$43,958.57	USED FOR OFFICIAL LAW ENFORCEMENT PURPOSES FOR THE AGENCY.	14.00	18.00
2022 CHEVROLET 1500 4X4	\$43,958.57	USED FOR OFFICIAL LAW ENFORCEMENT PURPOSES FOR THE AGENCY.	14.00	18.00
2022 CHEVROLET 1500 4X4	\$43,958.57	USED FOR OFFICIAL LAW ENFORCEMENT PURPOSES FOR THE AGENCY.	14.00	18.00
2022 CHEVROLET 1500 4X4	\$43,958.57	USED FOR OFFICIAL LAW ENFORCEMENT PURPOSES FOR THE AGENCY.	14.00	18.00
2022 CHEVROLET 1500 4X4 2022 CHEVROLET 1500 4X4	\$43,958.57 \$43,958.57	USED FOR OFFICIAL LAW ENFORCEMENT PURPOSES FOR THE AGENCY. USED FOR OFFICIAL LAW ENFORCEMENT PURPOSES FOR THE AGENCY.	14.00 14.00	18.00 18.00
2022 CHEVROLET 1500 4X4 2022 CHEVROLET 1500 4X4	\$43,958.57	USED FOR OFFICIAL LAW ENFORCEMENT PURPOSES FOR THE AGENCY.	14.00	18.00
2022 CHEVROLET 1500 4X4 2022 CHEVROLET 1500 4X4	\$43,958.57	USED FOR OFFICIAL LAW ENFORCEMENT PURPOSES FOR THE AGENCY.	14.00	18.00
LOZZ OTILYTOLLT 1000 4A4	φ 4 υ,900.07	TOOLD TON OFFICIAL LAW ENFORCEMENT FURFUSES FUR THE AGENUT.	14.00	10.00

DESCRIPTION	PURCHASE PRICE	Type of Use	FUEL EFFICIENCY TOWN	FUEL EFFICIENCY HIGHWAY
2022 CHEVROLET 1500 4X4	\$43,958.57	USED FOR OFFICIAL LAW ENFORCEMENT PURPOSES FOR THE AGENCY.	14.00	18.00
2022 CHEVROLET 1500 4X4	\$43,958.57	USED FOR OFFICIAL LAW ENFORCEMENT PURPOSES FOR THE AGENCY.	14.00	18.00
2022 CHEVROLET 1500 4X4	\$43,958.57	USED FOR OFFICIAL LAW ENFORCEMENT PURPOSES FOR THE AGENCY.	14.00	18.00
2022 CHEVROLET 1500 4X4	\$43,958,57	USED FOR OFFICIAL LAW ENFORCEMENT PURPOSES FOR THE AGENCY.	14.00	18.00
2022 CHEVROLET 1500 4X4	\$43,958.57	USED FOR OFFICIAL LAW ENFORCEMENT PURPOSES FOR THE AGENCY.	14.00	18.00
2022 CHEVROLET 1500 4X4	\$43,958.57	USED FOR OFFICIAL LAW ENFORCEMENT PURPOSES FOR THE AGENCY.	14.00	18.00
2022 CHEVROLET 1500 4X4	\$43,958.57	USED FOR OFFICIAL LAW ENFORCEMENT PURPOSES FOR THE AGENCY.	14.00	18.00
2022 CHEVY SILVERADO 1500 4X4	\$43,958.57	USED FOR OFFICIAL LAW ENFORCEMENT PURPOSES FOR THE AGENCY.	14.00	18.00
2022 CHEVROLET 1500 4X4	\$43,958.57	USED FOR OFFICIAL LAW ENFORCEMENT PURPOSES FOR THE AGENCY.	14.00	18.00
2022 CHEVROLET 1500 4X4	\$47,127.92	USED FOR OFFICIAL LAW ENFORCEMENT PURPOSES FOR THE AGENCY.	14.00	18.00
2022 CHEVROLET 1500 4X4	\$43,958.57	USED FOR OFFICIAL LAW ENFORCEMENT PURPOSES FOR THE AGENCY.	14.00	18.00
2022 CHEVROLET 1500 4X4	\$43,958.57	USED FOR OFFICIAL LAW ENFORCEMENT PURPOSES FOR THE AGENCY.	14.00	18.00
2022 CHEVROLET 1500 4X4	\$47,127.92	USED FOR OFFICIAL LAW ENFORCEMENT PURPOSES FOR THE AGENCY.	14.00	18.00
2022 CHEVROLET 1500 4X4	\$43,958.57	USED FOR OFFICIAL LAW ENFORCEMENT PURPOSES FOR THE AGENCY.	14.00	18.00
2022 CHEVROLET 1500 4X4	\$43,958.57	USED FOR OFFICIAL LAW ENFORCEMENT PURPOSES FOR THE AGENCY.	14.00	18.00
2022 CHEVROLET 1500 4X4	\$43,958.57	USED FOR OFFICIAL LAW ENFORCEMENT PURPOSES FOR THE AGENCY.	14.00	18.00
2022 CHEVROLET 1500 4X4	\$43,958.57	USED FOR OFFICIAL LAW ENFORCEMENT PURPOSES FOR THE AGENCY.	14.00	18.00
2022 CHEVROLET 1500 4X4	\$43,958.57	USED FOR OFFICIAL LAW ENFORCEMENT PURPOSES FOR THE AGENCY.	14.00	18.00
2022 CHEVROLET 1500 4X4 2022 CHEVROLET 1500 4X4	\$43,958.57 \$43,958.57	USED FOR OFFICIAL LAW ENFORCEMENT PURPOSES FOR THE AGENCY. USED FOR OFFICIAL LAW ENFORCEMENT PURPOSES FOR THE AGENCY.	14.00	18.00 18.00
	\$43,958.57		14.00	18.00
2022 CHEVROLET 1500 4X4 2022 CHEVROLET 1500 4X4	\$43,958.57	USED FOR OFFICIAL LAW ENFORCEMENT PURPOSES FOR THE AGENCY. USED FOR OFFICIAL LAW ENFORCEMENT PURPOSES FOR THE AGENCY.	14.00	18.00
2022 CHEVROLET 1500 4X4	\$43,958.57	USED FOR OFFICIAL LAW ENFORCEMENT PURPOSES FOR THE AGENCY.	14.00	18.00
2022 CHEVROLET 1500 4X4	\$43,958.57	USED FOR OFFICIAL LAW ENFORCEMENT PURPOSES FOR THE AGENCY.	14.00	18.00
2022 CHEVROLET 1500 4X4	\$43,958.57	USED FOR OFFICIAL LAW ENFORCEMENT PURPOSES FOR THE AGENCY.	14.00	18.00
2022 CHEVROLET 1500 4X4	\$43,958.57	USED FOR OFFICIAL LAW ENFORCEMENT PURPOSES FOR THE AGENCY.	14.00	18.00
2022 CHEVROLET 1500 4X4	\$47,697.57	USED FOR OFFICIAL LAW ENFORCEMENT PURPOSES FOR THE AGENCY.	14.00	18.00
2022 CHEVROLET 1500 4X4	\$47,697.57	USED FOR OFFICIAL LAW ENFORCEMENT PURPOSES FOR THE AGENCY.	14.00	18.00
2022 CHEVROLET 1500 4X4	\$47,697.57	USED FOR OFFICIAL LAW ENFORCEMENT PURPOSES FOR THE AGENCY.	14.00	18.00
2022 CHEVROLET 1500 4X4	\$47,697.57	USED FOR OFFICIAL LAW ENFORCEMENT PURPOSES FOR THE AGENCY.	14.00	18.00
2022 CHEVROLET 1500 4X4	\$47,697.57	USED FOR OFFICIAL LAW ENFORCEMENT PURPOSES FOR THE AGENCY.	14.00	18.00
2022 CHEVROLET 1500 4X4	\$47,697.57	USED FOR OFFICIAL LAW ENFORCEMENT PURPOSES FOR THE AGENCY.	14.00	18.00
2022 CHEVROLET 1500 4X4	\$47,697.57	USED FOR OFFICIAL LAW ENFORCEMENT PURPOSES FOR THE AGENCY.	14.00	18.00
2022 CHEVROLET 1500 4X4	\$47,697.57	USED FOR OFFICIAL LAW ENFORCEMENT PURPOSES FOR THE AGENCY.	14.00	18.00
2022 CHEVROLET 1500 4X4	\$47,697.57	USED FOR OFFICIAL LAW ENFORCEMENT PURPOSES FOR THE AGENCY.	14.00	18.00
2022 CHEVROLET 1500 4X4	\$47,697.57	USED FOR OFFICIAL LAW ENFORCEMENT PURPOSES FOR THE AGENCY.	14.00	18.00
2022 CHEVROLET 1500 4X4	\$47,697.57	USED FOR OFFICIAL LAW ENFORCEMENT PURPOSES FOR THE AGENCY.	14.00	18.00
2022 CHEVROLET 1500 4X4	\$47,697.57	USED FOR OFFICIAL LAW ENFORCEMENT PURPOSES FOR THE AGENCY.	14.00	18.00
2022 CHEVROLET 1500 4X4	\$47,697.57	USED FOR OFFICIAL LAW ENFORCEMENT PURPOSES FOR THE AGENCY.	14.00	18.00
2022 CHEVROLET 1500 4X4	\$47,697.57	USED FOR OFFICIAL LAW ENFORCEMENT PURPOSES FOR THE AGENCY.	14.00	18.00
2022 CHEVROLET 1500 4X4	\$47,697.57	USED FOR OFFICIAL LAW ENFORCEMENT PURPOSES FOR THE AGENCY.	14.00	18.00
2022 FORD F150 4X4	\$34,071.00	USED FOR MAINTENANCE OF BUILDINGS, FACILITIES, OR ROADWAYS.	16.00	22.00
2022 FORD F150 4X4	\$34,071.00	USED FOR MAINTENANCE OF BUILDINGS, FACILITIES, OR ROADWAYS.	16.00	22.00
2022 FORD F150 4X4		USED FOR MAINTENANCE OF BUILDINGS, FACILITIES, OR ROADWAYS.	16.00	22.00
2022 FORD F150 4X4	\$34,071.00	USED FOR MAINTENANCE OF BUILDINGS, FACILITIES, OR ROADWAYS.	16.00	22.00
2022 FORD F150 4X4 2022 FORD F150 4X4	\$34,071.00 \$34,071.00	USED FOR MAINTENANCE OF BUILDINGS, FACILITIES, OR ROADWAYS. USED FOR MAINTENANCE OF BUILDINGS, FACILITIES, OR ROADWAYS.	16.00	22.00
2022 FORD F150 4X4 2022 FORD F150 4X4	\$34,071.00	USED FOR MAINTENANCE OF BUILDINGS, FACILITIES, OR ROADWAYS. USED FOR MAINTENANCE OF BUILDINGS, FACILITIES, OR ROADWAYS.	16.00 16.00	22.00
2022 FORD F150 4X4 2022 FORD F150 4X4	\$34,071.00	USED FOR MAINTENANCE OF BUILDINGS, FACILITIES, OR ROADWAYS.	16.00	22.00
2022 FORD F150 4X4 2022 FORD F150 4X4	\$34,071.00	USED FOR MAINTENANCE OF BUILDINGS, FACILITIES, OR ROADWAYS.	16.00	22.00
2022 FORD F150 4X4	\$34,071.00	USED FOR MAINTENANCE OF BUILDINGS, FACILITIES, OR ROADWAYS.	16.00	22.00
2022 FORD F150 4X4	\$34,071.00	USED FOR MAINTENANCE OF BUILDINGS, FACILITIES, OR ROADWAYS.	16.00	22.00
2022 FORD F150 4X4	\$34,071.00	USED FOR MAINTENANCE OF BUILDINGS, FACILITIES, OR ROADWAYS.	16.00	22.00
2022 FORD F150 4X4	\$34,071.00	USED FOR MAINTENANCE OF BUILDINGS, FACILITIES, OR ROADWAYS.	16.00	22.00
2022 FORD F150 4X4	\$34,071.00	USED FOR MAINTENANCE OF BUILDINGS, FACILITIES, OR ROADWAYS.	16.00	22.00
2022 FORD F150 4X4	\$34,071.00	USED FOR MAINTENANCE OF BUILDINGS, FACILITIES, OR ROADWAYS.	16.00	22.00
2022 FORD F150 4X4	\$34,071.00	USED FOR MAINTENANCE OF BUILDINGS, FACILITIES, OR ROADWAYS.	16.00	22.00
2022 FORD F150 4X4	\$34,071.00	USED FOR MAINTENANCE OF BUILDINGS, FACILITIES, OR ROADWAYS.	16.00	22.00
2022 FORD F150 4X4	\$34,071.00	USED FOR MAINTENANCE OF BUILDINGS, FACILITIES, OR ROADWAYS.	16.00	22.00
2022 FORD F150 4X4	\$34,071.00	USED FOR MAINTENANCE OF BUILDINGS, FACILITIES, OR ROADWAYS.	16.00	22.00
2022 FORD F150 4X4	\$34,071.00	USED FOR MAINTENANCE OF BUILDINGS, FACILITIES, OR ROADWAYS.	16.00	22.00
2022 FORD F150 4X4	\$34,071.00	USED FOR MAINTENANCE OF BUILDINGS, FACILITIES, OR ROADWAYS.	16.00	22.00

DESCRIPTION	PURCHASE PRICE	Town of the	FUEL EFFICIENCY TOWN	FUEL EFFICIENCY HIGHWAY
		Type of Use		
2022 FORD F150 4X4	\$34,071.00	USED FOR MAINTENANCE OF BUILDINGS, FACILITIES, OR ROADWAYS.	16.00	22.00
2022 FORD F150 4X4 2022 FORD F150 4X4	\$34,071.00 \$34,071.00	USED FOR MAINTENANCE OF BUILDINGS, FACILITIES, OR ROADWAYS.	16.00	22.00
2022 FORD F150 4X4 2022 FORD F150 4X4	\$34,071.00	USED FOR MAINTENANCE OF BUILDINGS, FACILITIES, OR ROADWAYS. USED FOR MAINTENANCE OF BUILDINGS. FACILITIES, OR ROADWAYS.	16.00	22.00
2022 FORD F150 4X4 2022 FORD F150 4X4	\$34,071.00	USED FOR MAINTENANCE OF BUILDINGS, FACILITIES, OR ROADWAYS.	16.00	22.00
2022 FORD F150 4X4	\$34,071.00	USED FOR MAINTENANCE OF BUILDINGS, FACILITIES, OR ROADWAYS.	16.00	22.00
2022 FORD F150 4X4	\$34,071.00	USED FOR MAINTENANCE OF BUILDINGS, FACILITIES, OR ROADWAYS.	16.00	22.00
2022 FORD F150 4X4	\$34,071.00	USED FOR MAINTENANCE OF BUILDINGS, FACILITIES, OR ROADWAYS.	16.00	22.00
2022 FORD F150 4X4	\$34,071.00	USED FOR MAINTENANCE OF BUILDINGS, FACILITIES, OR ROADWAYS.	16.00	22.00
2022 FORD F150 4X4	\$34,071.00	USED FOR MAINTENANCE OF BUILDINGS, FACILITIES, OR ROADWAYS.	16.00	22.00
2022 FORD F150 4X4	\$34,071.00	USED FOR MAINTENANCE OF BUILDINGS. FACILITIES. OR ROADWAYS.	16.00	22.00
2022 FORD F150 4X4	\$34,071.00	USED FOR MAINTENANCE OF BUILDINGS, FACILITIES, OR ROADWAYS.	16.00	22.00
2022 FORD F150 4X4	\$34,071.00	USED FOR MAINTENANCE OF BUILDINGS, FACILITIES, OR ROADWAYS.	16.00	22.00
2022 FORD F150 4X4	\$34,071.00	USED FOR MAINTENANCE OF BUILDINGS, FACILITIES, OR ROADWAYS.	16.00	22.00
2022 FORD F150 4X4	\$34,071.00	USED FOR MAINTENANCE OF BUILDINGS, FACILITIES, OR ROADWAYS.	16.00	22.00
2022 FORD F150 4X4	\$34,071.00	USED FOR MAINTENANCE OF BUILDINGS, FACILITIES, OR ROADWAYS.	16.00	22.00
2022 FORD F150 4X4	\$34,071.00	USED FOR MAINTENANCE OF BUILDINGS, FACILITIES, OR ROADWAYS.	16.00	22.00
2022 FORD F150 4X4	\$34,071.00	USED FOR MAINTENANCE OF BUILDINGS, FACILITIES, OR ROADWAYS.	16.00	22.00
2022 FORD F150 4X4	\$34,071.00	USED FOR MAINTENANCE OF BUILDINGS, FACILITIES, OR ROADWAYS.	16.00	22.00
2021 FORD F650 4X2	\$77,491.75	USED FOR MAINTENANCE OF BUILDINGS, FACILITIES, OR ROADWAYS.	13.00	17.00
2022 FORD F150 4X4	\$34,071.00	USED FOR MAINTENANCE OF BUILDINGS, FACILITIES, OR ROADWAYS.	16.00	22.00
2022 FORD F150 4X4	\$34,071.00	USED FOR MAINTENANCE OF BUILDINGS, FACILITIES, OR ROADWAYS.	16.00	22.00
2022 FORD F150 4X4	\$34,071.00	USED FOR MAINTENANCE OF BUILDINGS, FACILITIES, OR ROADWAYS.	16.00	22.00
2022 FORD F150 4X4	\$34,071.00	USED FOR MAINTENANCE OF BUILDINGS, FACILITIES, OR ROADWAYS.	16.00	22.00
2022 FORD F150 4X4	\$34,071.00	USED FOR MAINTENANCE OF BUILDINGS, FACILITIES, OR ROADWAYS.	16.00	22.00
2022 FORD F150 4X4	\$34,071.00	USED FOR MAINTENANCE OF BUILDINGS, FACILITIES, OR ROADWAYS.	16.00	22.00
2022 FORD F150 4X4	\$34,071.00	USED FOR MAINTENANCE OF BUILDINGS, FACILITIES, OR ROADWAYS.	16.00	22.00
2022 FORD F150 4X4	\$34,071.00	USED FOR MAINTENANCE OF BUILDINGS, FACILITIES, OR ROADWAYS.	16.00	22.00
2022 FORD F150 4X4	\$34,071.00	USED FOR MAINTENANCE OF BUILDINGS, FACILITIES, OR ROADWAYS.	16.00	22.00
2022 FORD F150 4X4	\$34,071.00	USED FOR MAINTENANCE OF BUILDINGS, FACILITIES, OR ROADWAYS.	16.00	22.00
2022 FORD F150 4X4	\$34,071.00	USED FOR MAINTENANCE OF BUILDINGS, FACILITIES, OR ROADWAYS.	16.00	22.00
2022 FORD F150 4X4	\$34,071.00	USED FOR MAINTENANCE OF BUILDINGS, FACILITIES, OR ROADWAYS.	16.00	22.00
2022 FORD F150 4X4	\$34,071.00	USED FOR MAINTENANCE OF BUILDINGS, FACILITIES, OR ROADWAYS.	16.00	22.00
2022 FORD F150 4X4	\$34,071.00	USED FOR MAINTENANCE OF BUILDINGS, FACILITIES, OR ROADWAYS.	16.00	22.00
2022 FORD F150 4X4	\$34,071.00	USED FOR MAINTENANCE OF BUILDINGS, FACILITIES, OR ROADWAYS.	16.00	22.00
2022 FORD F150 4X4	\$34,071.00	USED FOR MAINTENANCE OF BUILDINGS, FACILITIES, OR ROADWAYS.	16.00	22.00
2022 FORD F150 4X4	\$34,071.00	USED FOR MAINTENANCE OF BUILDINGS, FACILITIES, OR ROADWAYS.	16.00	22.00
2022 FORD F150 4X4	\$34,071.00	USED FOR MAINTENANCE OF BUILDINGS, FACILITIES, OR ROADWAYS.	16.00	22.00
2022 FORD F150 4X4	\$34,071.00	USED FOR MAINTENANCE OF BUILDINGS, FACILITIES, OR ROADWAYS.	16.00	22.00
2022 FORD F150 4X4	\$34,071.00	USED FOR MAINTENANCE OF BUILDINGS, FACILITIES, OR ROADWAYS.	16.00	22.00
2022 FORD F150 4X4	\$34,071.00	USED FOR MAINTENANCE OF BUILDINGS, FACILITIES, OR ROADWAYS.	16.00	22.00
2022 FORD F150 4X4	\$34,071.00	USED FOR MAINTENANCE OF BUILDINGS, FACILITIES, OR ROADWAYS.	16.00	22.00
2022 FORD F150 4X4	\$34,071.00	USED FOR MAINTENANCE OF BUILDINGS, FACILITIES, OR ROADWAYS.	16.00	22.00
2022 FORD F150 4X4	\$68,142.00	USED FOR MAINTENANCE OF BUILDINGS, FACILITIES, OR ROADWAYS.	16.00	22.00
2022 FORD F150 4X4 2022 FORD F150 4X4	\$34,071.00	USED FOR MAINTENANCE OF BUILDINGS, FACILITIES, OR ROADWAYS.	16.00	22.00
	\$68,142.00 \$34,071.00	USED FOR MAINTENANCE OF BUILDINGS, FACILITIES, OR ROADWAYS. USED FOR MAINTENANCE OF BUILDINGS, FACILITIES, OR ROADWAYS.	16.00	22.00
2022 FORD F150 4X4 2022 FORD F150 4X4	\$34,071.00	USED FOR MAINTENANCE OF BUILDINGS, FACILITIES, OR ROADWAYS. USED FOR MAINTENANCE OF BUILDINGS, FACILITIES, OR ROADWAYS.	16.00	22.00
2022 FORD F150 4X4	\$34,071.00	USED FOR MAINTENANCE OF BUILDINGS, FACILITIES, OR ROADWAYS.	16.00	22.00
2022 FORD F150 4X4	\$34,071.00	USED FOR MAINTENANCE OF BUILDINGS, FACILITIES, OR ROADWAYS.	16.00	22.00
2022 FORD F150 4X4	\$34,071.00	USED FOR MAINTENANCE OF BUILDINGS, FACILITIES, OR ROADWAYS.	16.00	22.00
2022 FORD F150 4X4	\$34,071.00	USED FOR MAINTENANCE OF BUILDINGS, FACILITIES, OR ROADWAYS.	16.00	22.00
2022 FORD F150 4X4	\$34,071.00	USED FOR MAINTENANCE OF BUILDINGS, FACILITIES, OR ROADWAYS.	16.00	22.00
2022 FORD F150 4X4	\$34,071.00	USED FOR MAINTENANCE OF BUILDINGS, FACILITIES, OR ROADWAYS.	16.00	22.00
2022 FORD F150 4X4	\$34,071.00	USED FOR MAINTENANCE OF BUILDINGS, FACILITIES, OR ROADWAYS.	16.00	22.00
2022 FORD F150 4X4	\$34,071.00	USED FOR MAINTENANCE OF BUILDINGS, FACILITIES, OR ROADWAYS.	16.00	22.00
2022 FORD F150 4X4	\$34,071.00	USED FOR MAINTENANCE OF BUILDINGS, FACILITIES, OR ROADWAYS.	16.00	22.00
2022 FORD F150 4X4	\$34,071.00	USED FOR MAINTENANCE OF BUILDINGS, FACILITIES, OR ROADWAYS.	16.00	22.00
2022 FORD F150 4X4	\$34,071.00	USED FOR MAINTENANCE OF BUILDINGS, FACILITIES, OR ROADWAYS.	16.00	22.00
2022 FORD F150 4X4	\$34,071.00	USED FOR MAINTENANCE OF BUILDINGS, FACILITIES, OR ROADWAYS.	16.00	22.00
2022 FORD F150 4X4	\$34,071.00	USED FOR MAINTENANCE OF BUILDINGS, FACILITIES, OR ROADWAYS.	16.00	22.00

SSE 27 FOR PAINT PAIN OF BUILDINGS ANGLITES, OR ROADWAYS 1400 2 200 2	DESCRIPTION	PURCHASE PRICE	Type of Use	FUEL EFFICIENCY TOWN	FUEL EFFICIENCY HIGHWAY
2022 FORD F150 4X4 \$34,071.00 USED FOR MAINTENANCE OF BUILDINGS, FACILITIES, OR ROADWAYS. 16.00 22.00 2022 FORD F150 4X4 \$34,071.00 USED FOR MAINTENANCE OF BUILDINGS, FACILITIES, OR ROADWAYS. 16.00 22.00 2022 FORD F150 4X4 \$34,071.00 USED FOR MAINTENANCE OF BUILDINGS, FACILITIES, OR ROADWAYS. 16.00 22.00 2022 FORD F150 4X4 \$34,071.00 USED FOR MAINTENANCE OF BUILDINGS, FACILITIES, OR ROADWAYS. 16.00 22.00 2022 FORD F150 4X4 \$34,071.00 USED FOR MAINTENANCE OF BUILDINGS, FACILITIES, OR ROADWAYS. 16.00 22.00 2022 FORD F150 4X4 \$34,071.00 USED FOR MAINTENANCE OF BUILDINGS, FACILITIES, OR ROADWAYS. 16.00 22.00 2021 FORD F150 4X4 \$34,071.00 USED FOR MAINTENANCE OF BUILDINGS, FACILITIES, OR ROADWAYS. 16.00 22.00 2020 TORD F150 4X4 \$34,071.00 USED FOR MAINTENANCE OF BUILDINGS, FACILITIES, OR ROADWAYS. 16.00 22.00 2021 TORD F150 4X4 \$34,071.00 USED FOR MAINTENANCE OF BUILDINGS, FACILITIES, OR ROADWAYS. 16.00 22.00 2020 TORD F150 4X4 \$34,071.00 USED FOR MAINTENANCE OF BUILDINGS, FACILITIES, OR ROADWAYS. 16.00 22.00 2021 TORD F150 4X4 \$34,071.00			2.		1
2022 FORD F150 4X4 \$34,071.00 USED FOR MAINTENANCE OF BUILDINGS, FACILITIES, OR ROADWAYS. 16.00 22.00 2022 FORD F150 4X4 \$34,071.00 USED FOR MAINTENANCE OF BUILDINGS, FACILITIES, OR ROADWAYS. 16.00 22.00 2022 FORD F150 4X4 \$34,071.00 USED FOR MAINTENANCE OF BUILDINGS, FACILITIES, OR ROADWAYS. 16.00 22.00 2022 FORD F150 4X4 \$34,071.00 USED FOR MAINTENANCE OF BUILDINGS, FACILITIES, OR ROADWAYS. 16.00 22.00 2022 FORD F150 4X4 \$34,071.00 USED FOR MAINTENANCE OF BUILDINGS, FACILITIES, OR ROADWAYS. 16.00 22.00 2021 FORD F150 4X4 \$34,071.00 USED FOR MAINTENANCE OF BUILDINGS, FACILITIES, OR ROADWAYS. 16.00 22.00 2021 INTERNATIONAL HAUL 4X2 \$13,634.00 USED FOR MAINTENANCE OF BUILDINGS, FACILITIES, OR ROADWAYS. 14.00 21.00					
2022 FORD F150 4X4 \$34,071.00 USED FOR MAINTENANCE OF BUILDINGS, FACILITIES, OR ROADWAYS. 16.00 22.00 2022 FORD F150 4X4 \$34,071.00 USED FOR MAINTENANCE OF BUILDINGS, FACILITIES, OR ROADWAYS. 16.00 22.00 2022 FORD F150 4X4 \$34,071.00 USED FOR MAINTENANCE OF BUILDINGS, FACILITIES, OR ROADWAYS. 16.00 22.00 2022 FORD F150 4X4 \$34,071.00 USED FOR MAINTENANCE OF BUILDINGS, FACILITIES, OR ROADWAYS. 16.00 22.00 2001 INTERNATIONAL HAUL 4X2 \$13,634.00 USED FOR MAINTENANCE OF BUILDINGS, FACILITIES, OR ROADWAYS. 14.00 21.00					
2022 FORD F150 4X4 \$34,071.00 USED FOR MAINTENANCE OF BUILDINGS, FACILITIES, OR ROADWAYS. 16.00 22.00 2022 FORD F150 4X4 \$34,071.00 USED FOR MAINTENANCE OF BUILDINGS, FACILITIES, OR ROADWAYS. 16.00 22.00 2022 FORD F150 4X4 \$34,071.00 USED FOR MAINTENANCE OF BUILDINGS, FACILITIES, OR ROADWAYS. 16.00 22.00 2001 INTERNATIONAL HAUL 4X2 \$13,634.00 USED FOR MAINTENANCE OF BUILDINGS, FACILITIES, OR ROADWAYS. 14.00 21.00					
2022 FORD F150 4X4 \$34,071.00 USED FOR MAINTENANCE OF BUILDINGS, FACILITIES, OR ROADWAYS. 16.00 22.00 2022 FORD F150 4X4 \$34,071.00 USED FOR MAINTENANCE OF BUILDINGS, FACILITIES, OR ROADWAYS. 16.00 22.00 2001 INTERNATIONAL HAUL 4X2 \$13,634.00 USED FOR MAINTENANCE OF BUILDINGS, FACILITIES, OR ROADWAYS. 14.00 21.00					_
2022 FORD F150 4X4 \$34,071.00 USED FOR MAINTENANCE OF BUILDINGS, FACILITIES, OR ROADWAYS. 16.00 22.00 2001 INTERNATIONAL HAUL 4X2 \$13,634.00 USED FOR MAINTENANCE OF BUILDINGS, FACILITIES, OR ROADWAYS. 14.00 21.00					
2001 INTERNATIONAL HAUL 4X2 \$13,634.00 USED FOR MAINTENANCE OF BUILDINGS, FACILITIES, OR ROADWAYS. 14.00 21.00					
2002 CHEUROLE I APOLE RAS SUBSEPTION CHECKEMENT PURPOSES FOK THE AGENT. 100 10					
	2022 CHEVROLET TAHOE 4X4	\$45,643.75	USED FOR OFFICIAL LAW ENFORCEMENT PURPOSES FOR THE AGENCY.	14.00	19.00

Texas Parks and Wildlife Department (802) Schedule of State-Owned or Leased Vehicles Used by State Employees

For the fiscal year ended August 31, 2022

The individuals listed below are require	d to drive state vehicles to or	from work to ensure that v	vital agency functions are performed.
--	---------------------------------	----------------------------	---------------------------------------

ADAMS, MATTHEW J	GAME WARDEN	ON 24-HOUR CALL
ADAMS, TIMOTHY MATTHEW	GAME WARDEN	ON 24-HOUR CALL
ADCOCK JR, JAMES L	GAME WARDEN	ON 24-HOUR CALL
AGUILAR, CYNTHIA L	GAME WARDEN	ON 24-HOUR CALL
AGUILAR, RUBEN J	GAME WARDEN	ON 24-HOUR CALL
AGUILAR, SAUL	GAME WARDEN	ON 24-HOUR CALL
ALANIZ III, GILBERT	GAME WARDEN	ON 24-HOUR CALL
ALBRIGHT, ERIN M	GAME WARDEN	ON 24-HOUR CALL
ALCARAZ, GLORIA E	GAME WARDEN	ON 24-HOUR CALL
ALLEN, JAMAL L	GAME WARDEN	ON 24-HOUR CALL
ALLEN, TRAVIS E	GAME WARDEN	ON 24-HOUR CALL
ALLISON, KYLE D	GAME WARDEN	ON 24-HOUR CALL
•	OFFICER, STATE PARK POLICE	
ALMANZA, JOSE	,	ON 24-HOUR CALL
ALVAREZ, ALBERT A	GAME WARDEN	ON 24-HOUR CALL
ALVIZO, MARCO A	CAPTAIN, GAME WARDEN	ON 24-HOUR CALL
AMAYA III, ABRAHAM	GAME WARDEN	ON 24-HOUR CALL
AMTHOR, CHRISTOPHER H	GAME WARDEN	ON 24-HOUR CALL
AMUNDSON, GERRY M	GAME WARDEN	ON 24-HOUR CALL
AMUNDSON, JUSTIN A	GAME WARDEN	ON 24-HOUR CALL
ANDERSON, COLTEN SCOTT	PROBATIONARY GAME WARDEN	ON 24-HOUR CALL
ANDERSON, ERIC	OFFICER, STATE PARK POLICE	ON 24-HOUR CALL
ANDERSON, MARK R	GAME WARDEN	ON 24-HOUR CALL
ANDERSON, SAMUEL	GAME WARDEN	ON 24-HOUR CALL
APGAR JR, JOHN W	GAME WARDEN	ON 24-HOUR CALL
APPLE JR, ROBERT E	GAME WARDEN	ON 24-HOUR CALL
ARMAS JR, GUSTAVO	GAME WARDEN	ON 24-HOUR CALL
ARMSTRONG, CLAYTON	GAME WARDEN	ON 24-HOUR CALL
ARNOLD, NOLAN BLAINE	PROBATIONARY GAME WARDEN	ON 24-HOUR CALL
ARREDONDO JR, MARTIN	MOTOR VEHICLE TECHNICIAN IV	ON 24-HOUR CALL
ASH JR, JERRY L	GAME WARDEN	ON 24-HOUR CALL
ATAYA, HANI R	GAME WARDEN	ON 24-HOUR CALL
ATKINSON, CALVIN	GAME WARDEN	ON 24-HOUR CALL
BAGWELL, JORDAN DAVIS	PROBATIONARY GAME WARDEN	ON 24-HOUR CALL
BAILEY, BENJAMIN S	GAME WARDEN	ON 24-HOUR CALL
BAILEY, CHELSEA B	GAME WARDEN	ON 24-HOUR CALL
BAILEY, GERALD S	GAME WARDEN	ON 24-HOUR CALL
BAKER, BENJAMIN E	CAPTAIN, GAME WARDEN	ON 24-HOUR CALL
BALDERAS, JONATHAN	GAME WARDEN	ON 24-HOUR CALL
BALFANZ, DUSTIN M	GAME WARDEN	ON 24-HOUR CALL
BALKCOM V, ICHABOD L	MAJOR, GAME WARDEN	ON 24-HOUR CALL
BANDA, ANDREW J	GAME WARDEN	ON 24-HOUR CALL
BANE, MARK A	GAME WARDEN	ON 24-HOUR CALL
BARGE, JAMES C	GAME WARDEN	ON 24-HOUR CALL
BARLOW, CAMDEN	OFFICER, STATE PARK POLICE	ON 24-HOUR CALL
BARNES. JUSTIN B	PROBATIONARY GAME WARDEN	ON 24-HOUR CALL
BARONET, BRYAN P	LIEUTENANT, GAME WARDEN	ON 24-HOUR CALL
BARRETT, DUSTIN L	GAME WARDEN	ON 24-HOUR CALL
BARTON, JACOB	OFFICER, STATE PARK POLICE	ON 24-HOUR CALL
BAYLESS, SHAUN	GAME WARDEN	ON 24-HOUR CALL
BAZALDUA, SERGIO	LIEUTENANT, GAME WARDEN	ON 24-HOUR CALL
BEAN, DEREK R	GAME WARDEN	ON 24-HOUR CALL
BEARDEN, ROBERT B	GAME WARDEN	ON 24-HOUR CALL
BENGE, ZAKARY R		
BERNSTEIN, BRANDT F	GAME WARDEN GAME WARDEN	ON 24-HOUR CALL ON 24-HOUR CALL
BIGGS, BRENT M	GAME WARDEN	ON 24-HOUR CALL
BIGHAM, THOMAS	CAPTAIN, STATE PARK POLICE	ON 24-HOUR CALL

Texas Parks and Wildlife Department (802) Schedule of State-Owned or Leased Vehicles Used by State Employees (Continued)

For the fiscal year ended August 31, 2022

The individuals listed below are required to drive state vehicles to or from work to ensure that vital agency functions are performed.

DIDD. OLIDIOTODUED I	TOADTAIN CAME WADDEN	Ton of House on L
BIRD, CHRISTOPHER K	CAPTAIN, GAME WARDEN	ON 24-HOUR CALL
BIRD, PHILIP N	CAPTAIN, GAME WARDEN	ON 24-HOUR CALL
BLACKBURN, JONATHAN S	GAME WARDEN	ON 24-HOUR CALL
BLACKERBY, DARON	GAME WARDEN	ON 24-HOUR CALL
BLANSHAN, ALAN LEE	PROBATIONARY GAME WARDEN	ON 24-HOUR CALL
BLEVINS, MICHAEL I	GAME WARDEN	ON 24-HOUR CALL
BONNEY, JOSHUA A	GAME WARDEN	ON 24-HOUR CALL
BORCHARDT, CLINTON P	SERGEANT, GAME WARDEN	ON 24-HOUR CALL
BOULTINGHOUSE, STEPHEN R	GAME WARDEN	ON 24-HOUR CALL
BOWERS-VEST, JAMES G	MOTOR VEHICLE TECHNICIAN IV	ON 24-HOUR CALL
BRADDOCK, MARK E	GAME WARDEN	ON 24-HOUR CALL
BRADSHAW, KORD M	GAME WARDEN	ON 24-HOUR CALL
BRAESICKE, JOHN M	GAME WARDEN	ON 24-HOUR CALL
BRAGG, BRIAN H	CAPTAIN, GAME WARDEN	ON 24-HOUR CALL
BRANSON, KAILIE C	GAME WARDEN	ON 24-HOUR CALL
BRIDGEFARMER, MATTHEW B	LIEUTENANT, GAME WARDEN	ON 24-HOUR CALL
BRISCO, PATRICK K	INVESTIGATOR IV	ON 24-HOUR CALL
BROCK, CURTIS W	PROBATIONARY GAME WARDEN	ON 24-HOUR CALL
BROLL, ADAM D	GAME WARDEN	ON 24-HOUR CALL
BROWN, CLINT M	CAPTAIN, GAME WARDEN	ON 24-HOUR CALL
BROWN, JEFF	LIEUTENANT. STATE PARK POLICE	ON 24-HOUR CALL
BROWN, MELISSA D	GAME WARDEN	ON 24-HOUR CALL
BROWN, THOMAS D	GAME WARDEN	ON 24-HOUR CALL
BRYANT, JARROD E	GAME WARDEN	ON 24-HOUR CALL
BUCKALOO, CODY R	GAME WARDEN	ON 24-HOUR CALL
BULGER, JOSHUA T	GAME WARDEN	ON 24-HOUR CALL
BURCHETT, BUCK A	SERGEANT, GAME WARDEN	ON 24-HOUR CALL
BURRIS, JAMES W	GAME WARDEN	ON 24-HOUR CALL
BUSSEY, JASON K	MAJOR, GAME WARDEN	ON 24-HOUR CALL
BUTTON, RANDY L	SERGEANT, GAME WARDEN	ON 24-HOUR CALL
CALLAWAY, DILLON	OFFICER, STATE PARK POLICE	ON 24-HOUR CALL
CALLIHAN, BRYAN P	GAME WARDEN	ON 24-HOUR CALL
CAMPBELL, JASON A	CAPTAIN, GAME WARDEN	ON 24-HOUR CALL
CAMPBELL, TANNER L	GAME WARDEN	ON 24-HOUR CALL
CAMPOS, JOEL A	GAME WARDEN	ON 24-HOUR CALL
CANALES, LUIS	LIEUTENANT, STATE PARK POLICE	ON 24-HOUR CALL
CANTU JR, ROEL	GAME WARDEN	ON 24-HOUR CALL
CANTU, STEVEN	GAME WARDEN	ON 24-HOUR CALL
CARLETON, ERIC	OFFICER, STATE PARK POLICE	ON 24-HOUR CALL
CARR, SAMUEL L	GAME WARDEN	ON 24-HOUR CALL
CARTER, JADE M	PROBATIONARY GAME WARDEN	ON 24-HOUR CALL
CASS, GRAYDON L	GAME WARDEN	ON 24-HOUR CALL
CASTANEDA, DANIEL	GAME WARDEN	ON 24-HOUR CALL
CASTANEDA, OSCAR J	GAME WARDEN	ON 24-HOUR CALL
CASTERLINE III, LESLIE E	LIEUTENANT, GAME WARDEN	ON 24-HOUR CALL
CASTERLINE, LES	ASSISTANT COMMANDER, GAME WARDEN	ON 24-HOUR CALL
CASTRO, COTY G	GAME WARDEN	ON 24-HOUR CALL
CHAMBERS II, MACK L	GAME WARDEN	ON 24-HOUR CALL
CHAMBLISS, SHANNON C	GAME WARDEN	ON 24-HOUR CALL
CHAMPLIN, BILLY G	LIEUTENANT, GAME WARDEN	ON 24-HOUR CALL
CHAPMAN, ANDREW	OFFICER, STATE PARK POLICE	ON 24-HOUR CALL
CHAVEZ, ROLANDO	OFFICER, STATE PARK POLICE	ON 24-HOUR CALL
CHILDRESS, MATTHEW GLENN	PROBATIONARY GAME WARDEN	ON 24-HOUR CALL
CIMINI, ANTHONY W	GAME WARDEN	ON 24-HOUR CALL
CLARK, ADAM N	GAME WARDEN	ON 24-HOUR CALL
CLARK, BRADLEY E	GAME WARDEN	ON 24-HOUR CALL

Texas Parks and Wildlife Department (802) Schedule of State-Owned or Leased Vehicles Used by State Employees (Continued)

For the fiscal year ended August 31, 2022

ESTES, JACOB

EVANS, SCOTT R

EMPLOYEE NAME JOB TITLE REASON

CLARK, ROWDY	OFFICER, STATE PARK POLICE	ON 24-HOUR CALL
CLENDENING, KIRK O	GAME WARDEN	ON 24-HOUR CALL
COBB, RYAN JAMES	PROBATIONARY GAME WARDEN	ON 24-HOUR CALL
COLLINS, ERIC M	CAPTAIN, GAME WARDEN	ON 24-HOUR CALL
COLVIN, SAMUEL L	MOTOR VEHICLE TECHNICIAN IV	ON 24-HOUR CALL
COMPTON, JOHN T	GAME WARDEN	ON 24-HOUR CALL
ONEBY, CLARK ALAN	PROBATIONARY GAME WARDEN	ON 24-HOUR CALL
ONES, FREEMAN J	GAME WARDEN	ON 24-HOUR CALL
ONLEY, DILLAN W	GAME WARDEN	ON 24-HOUR CALL
OOK, LANDON G	GAME WARDEN	ON 24-HOUR CALL
OOK. LONNIE	CAPTAIN, STATE PARK POLICE	ON 24-HOUR CALL
OOPER, ERIC B	GAME WARDEN	ON 24-HOUR CALL
OPELAND, JACOB W	GAME WARDEN	ON 24-HOUR CALL
ORCORAN, ANTHONY W	GAME WARDEN	ON 24-HOUR CALL
ORLEY, ARYN L	CAPTAIN, GAME WARDEN	ON 24-HOUR CALL
CORONA JR, ROQUE	GAME WARDEN	ON 24-HOUR CALL
OX, JARON A	GAME WARDEN	ON 24-HOUR CALL
RAWFORD, JARIN	GAME WARDEN	ON 24-HOUR CALL
RIST JR, DORNELL	LIEUTENANT, GAME WARDEN	ON 24-HOUR CALL
ROW, MCKENZIE R	GAME WARDEN	ON 24-HOUR CALL
RUMPTON, JACOB C	GAME WARDEN	ON 24-HOUR CALL
RUSE, MATTHEW C	GAME WARDEN	ON 24-HOUR CALL
RYER, AUSTIN B	GAME WARDEN	ON 24-HOUR CALL
UELLAR, JOHN D	GAME WARDEN	ON 24-HOUR CALL
UMMINGS, JAMES G	GAME WARDEN	ON 24-HOUR CALL
AIGLE, CHRISTOPHER J	MAJOR, GAME WARDEN	ON 24-HOUR CALL
AMRON, DAYLAN R	GAME WARDEN	ON 24-HOUR CALL
ANIELS, JIM E	GAME WARDEN	ON 24-HOUR CALL
AUGHERTY, CHRISTOPHER C	GAME WARDEN	ON 24-HOUR CALL
AVIS, CHRIS M	DIRECTOR III	ON 24-HOUR CALL
AVIS, JASON P	MAJOR, GAME WARDEN	ON 24-HOUR CALL
PE PALERMO, DERIN	OFFICER, STATE PARK POLICE	ON 24-HOUR CALL
EAN, JOSHUA	OFFICER, STATE PARK POLICE	ON 24-HOUR CALL
EEN, BRENT C	GAME WARDEN	ON 24-HOUR CALL
ELEON, LANCE	SERGEANT, STATE PARK POLICE	ON 24-HOUR CALL
ELGADO, DUSTIN	GAME WARDEN	ON 24-HOUR CALL
ESCHAAF, JAYME J	GAME WARDEN	ON 24-HOUR CALL
ISHONG, STEPHEN	SERGEANT, STATE PARK POLICE	ON 24-HOUR CALL
OCKERY, DUSTIN L	GAME WARDEN	ON 24-HOUR CALL
OLLE, ROGER	MAJOR, STATE PARK POLICE	ON 24-HOUR CALL
OWDY, CHRISTOPHER N	CAPTAIN, GAME WARDEN	ON 24-HOUR CALL
RISKILL, WESLEY C	GAME WARDEN	ON 24-HOUR CALL
UKE, JASON R	SERGEANT, GAME WARDEN	ON 24-HOUR CALL
ULOCK II, BRYAN C	GAME WARDEN	ON 24-HOUR CALL
USHAY, MICHAEL L	GAME WARDEN	ON 24-HOUR CALL
YCUS, LEE C	GAME WARDEN	ON 24-HOUR CALL
CHELSON, BENJAMIN	GAME WARDEN	ON 24-HOUR CALL
DDINS, JUSTIN C	GAME WARDEN	ON 24-HOUR CALL
DDINS, ROY	GAME WARDEN	ON 24-HOUR CALL
IZEMBER, DILLON T	GAME WARDEN	ON 24-HOUR CALL
ELLIS, CHAD H	SERGEANT, GAME WARDEN	ON 24-HOUR CALL
LLIS, CHAD H	SERGEANT, STATE PARK POLICE	ON 24-HOUR CALL
NCKHAUSEN, ROBERT	CAPTAIN, STATE PARK POLICE	ON 24-HOUR CALL
SPINOZA, JOSHUA	GAME WARDEN	ON 24-HOUR CALL
OF INOLA, JUSTUA	GAIVIE WARDEN	ON 24-HOUR CALL

ON 24-HOUR CALL

ON 24-HOUR CALL

OFFICER, STATE PARK POLICE

MOTOR VEHICLE TECHNICIAN IV

Texas Parks and Wildlife Department (802) Schedule of State-Owned or Leased Vehicles Used by State Employees (Continued)

For the fiscal year ended August 31, 2022

The individuals listed below are required to drive state vehicles to or from work to ensure that vital agency fun	ictions are performed.

	To a ser	Tanada na
EVERSOLE, BARRY A	GAME WARDEN	ON 24-HOUR CALL
FAILLA, JOHN C	GAME WARDEN	ON 24-HOUR CALL
FAVOR, DUSTIN L	GAME WARDEN	ON 24-HOUR CALL
FERGUSON, JAMES M	GAME WARDEN	ON 24-HOUR CALL
FERNANDEZ JR, EUGENE H	LIEUTENANT, GAME WARDEN	ON 24-HOUR CALL
FISHER, ZACK K	GAME WARDEN	ON 24-HOUR CALL
FITZPATRICK JR, RONALD D	SERGEANT, GAME WARDEN	ON 24-HOUR CALL
FLEMING, DUSTIN S	GAME WARDEN	ON 24-HOUR CALL
FORD, CHARLES P	CAPTAIN, GAME WARDEN	ON 24-HOUR CALL
FORREST, TRAVIS	SERGEANT, STATE PARK POLICE	ON 24-HOUR CALL
FOSTER, MICHAEL	GAME WARDEN	ON 24-HOUR CALL
FOUNTAIN, TRAVIS J	GAME WARDEN	ON 24-HOUR CALL
FRAZIER, KEVIN D	GAME WARDEN	ON 24-HOUR CALL
FRETS, ROBERT W	GAME WARDEN	ON 24-HOUR CALL
FREY, CHRISTOPHER G	GAME WARDEN	ON 24-HOUR CALL
FRIED, CHRISTOPHER R	GAME WARDEN	ON 24-HOUR CALL
FUENTES, JAVIER	CAPTAIN, GAME WARDEN	ON 24-HOUR CALL
FUENTES, ROLANDO	GAME WARDEN	ON 24-HOUR CALL
FURLOW JR, CHARLES R	GAME WARDEN	ON 24-HOUR CALL
GARCIA, JASON	GAME WARDEN	ON 24-HOUR CALL
GARNICA JR., ALBERTO	GAME WARDEN	ON 24-HOUR CALL
GARRETT, DREW D	GAME WARDEN	ON 24-HOUR CALL
GARTMAN, CHAD N	ASSISTANT COMMANDER, GAME WARDEN	ON 24-HOUR CALL
GARZA-MAYBERRY, JOANN E	GAME WARDEN	ON 24-HOUR CALL
GAULDEN, GEORGE	GAME WARDEN	ON 24-HOUR CALL
GAYLER, CLINTON L	LIEUTENANT, GAME WARDEN	ON 24-HOUR CALL
GAZAWAY JR, DENNIS R	GAME WARDEN	ON 24-HOUR CALL
GEER, JEFFREY	CAPTAIN, STATE PARK POLICE	ON 24-HOUR CALL
GILLESPIE, AUTUMN	OFFICER, STATE PARK POLICE	ON 24-HOUR CALL
GONZALEZ, JULIA	INF DIVISION PROJECT MANAGER	WORK FROM RESIDENCE
GONZALEZ, MICHAEL J	GAME WARDEN	ON 24-HOUR CALL
GORDON, JOSHUA J	GAME WARDEN	ON 24-HOUR CALL
GOULD, KEGAN C	GAME WARDEN	ON 24-HOUR CALL
GRAHAM, CLINT H	GAME WARDEN	ON 24-HOUR CALL
GREEN, CHRISTOPHER	OFFICER, STATE PARK POLICE	ON 24-HOUR CALL
GREGORY, HOLLIS S	GAME WARDEN	ON 24-HOUR CALL
GRIFFIN, JONATHAN D	SERGEANT, GAME WARDEN	ON 24-HOUR CALL
GRIFFIN, LOGAN B	CAPTAIN, GAME WARDEN	ON 24-HOUR CALL
GROTH, WESLEY C	CAPTAIN, GAME WARDEN	ON 24-HOUR CALL
GRUDZINSKI, CHASE	OFFICER, STATE PARK POLICE	ON 24-HOUR CALL
GUAJARDO-ECHOLS, CYNTHIA A	SERGEANT, GAME WARDEN	ON 24-HOUR CALL
GUEVARA, ELIZABETH ASHLYN	PROBATIONARY GAME WARDEN	ON 24-HOUR CALL
GUINN, BRAD W	CAPTAIN, GAME WARDEN	ON 24-HOUR CALL
GUINN, SHEA E	CAPTAIN, GAME WARDEN	ON 24-HOUR CALL
GULCZEWSKI, ASHTON V	GAME WARDEN	ON 24-HOUR CALL
HACKNEY III, WILLIAM	GAME WARDEN	ON 24-HOUR CALL
HAGLUND, HANS	OFFICER, STATE PARK POLICE	ON 24-HOUR CALL
HALL, JAMES L	GAME WARDEN	ON 24-HOUR CALL
HALL, RYAN L		
	CAPTAIN, GAME WARDEN	ON 24-HOUR CALL
HALLIBURTON, DEE	EO DIVISION - POOL VEHICLE FOR EO	COMMUTE APPROVED
HAMPEL, LAWRENCE A	GAME WARDEN	ON 24-HOUR CALL
HANCOCK, WILLIAM B	GAME WARDEN	ON 24-HOUR CALL
HANSON JR., MICHAEL J	CAPTAIN, GAME WARDEN	ON 24-HOUR CALL
HARBAUGH, CALVIN B	GAME WARDEN	ON 24-HOUR CALL
HARPER, CHASE	OFFICER, STATE PARK POLICE	ON 24-HOUR CALL
HARPER, RANDY E	GAME WARDEN	ON 24-HOUR CALL

Texas Parks and Wildlife Department (802) Schedule of State-Owned or Leased Vehicles Used by State Employees (Continued)

For the fiscal year ended August 31, 2022

The individuals listed below are required to drive state vehicles to or from work to ensure that vital agency functions are performed. HARRIS, BRAXTON J GAME WARDEN ON 24-HOUR CALL HARRIS, LANCE ROSS PROBATIONARY GAME WARDEN ON 24-HOUR CALL HARRIS, LANCE ROSS PROBATIONARY GAME WARDEN ON 24-HOUR CALL HATTEN, ALLISON R GAME WARDEN ON 24-HOUR CALL HAUG, TRAVIS W GAME WARDEN ON 24-HOUR CALL HAVIS, DWAYNE H LIEUTENANT, GAME WARDEN ON 24-HOUR CALL HAVIS, DWAYNE H LIEUTENANT, GAME WARDEN ON 24-HOUR CALL HAVIS, DWAYNE H LIEUTENANT, GAME WARDEN ON 24-HOUR CALL HEATHERLY, HEATHER OFFICER, STATE PARK POLICE ON 24-HOUR CALL HEATHERLY, HEATHER OFFICER, STATE PARK POLICE ON 24-HOUR CALL HEATHERLY, HEATHER OFFICER, STATE PARK POLICE ON 24-HOUR CALL HENDERSON, SIDNEY OFFICER, STATE PARK POLICE ON 24-HOUR CALL HENDERSON, SIDNEY OFFICER, STATE PARK POLICE ON 24-HOUR CALL HENDERSON, SIDNEY OFFICER, STATE PARK POLICE ON 24-HOUR CALL HENDERSON, SIDSEPH C GAME WARDEN ON 24-HOUR CALL HENDEN, OSEPH C GAME WARDEN ON 24-HOUR CALL HENDEN, OSEPH C GAME WARDEN ON 24-HOUR CALL HENSE, COLBY A GAME WARDEN ON 24-HOUR CALL HERNAND, SECONDAY ON	EMPLOYEE NAME	JOB IIILE	REASON
HARRIS, LANCE ROSS PROBATIONARY GAME WARDEN ON 24-HOUR CALL HATFIELD, CODY G CAPTAIN, GAME WARDEN ON 24-HOUR CALL HATTEN, ALLISON R GAME WARDEN ON 24-HOUR CALL HAUG, TRAVIS W GAME WARDEN ON 24-HOUR CALL HAUG, TRAVIS W GAME WARDEN ON 24-HOUR CALL HAVIS, DWAYNE H LIEUTENANT, GAME WARDEN ON 24-HOUR CALL HAYS, RICHARD L GAME WARDEN ON 24-HOUR CALL HEATHERLY, HEATHER OFFICER, STATE PARK POLICE ON 24-HOUR CALL HENDERSON, SIDNEY OFFICER, STATE PARK POLICE ON 24-HOUR CALL HENDERSON, SIDNEY OFFICER, STATE PARK POLICE ON 24-HOUR CALL HENDERSON, SIDNEY OFFICER, STATE PARK POLICE ON 24-HOUR CALL HENDERSON, SIDNEY GAME WARDEN ON 24-HOUR CALL HERNEN, TRENT S GAME WARDEN ON 24-HOUR CALL HERNEN, SEN ON 24-HOUR CALL HERNEN, SEN MAJOR, STATE PARK POLICE ON 24-HOUR CALL HERNANDEZ, ANTONIO ELVIS OFFICER, STATE PARK POLICE ON 24-HOUR CALL HERNANDEZ, RORTH A GAME WARDEN ON 24-HOUR CALL HERNANDEZ, CRAIG K CAPTAIN, GAME WARDEN ON 24-HOUR CALL HERNANDEZ, JOSUE GAME WARDEN ON 24-HOUR CALL HERNANDEZ, JOSUE GAME WARDEN ON 24-HOUR CALL HERNANDEZ, JOSUE GAME WARDEN ON 24-HOUR CALL HERNEN, DAY SHAWA SEN OFFICER, STATE PARK POLICE ON 24-HOUR CALL HERNEN, DAY SHAWA SEN OFFICER, STATE PARK POLICE ON 24-HOUR CALL HERNEN, DAY SHAWA SEN OFFICER, STATE PARK POLICE ON 24-HOUR CALL HERNEN, DAY SHAWA SEN OFFICER, STATE PARK POLICE ON 24-HOUR CALL HERNEN, DAY SHAWA SEN ON 24-HOUR CALL HERNEN, DAY SHAWA SEN ON 24-HOUR CALL HERNEN, DAY SHAWA SEN ON 24-HOUR CALL HILL, JAMIE L GAME WARDEN ON 24-HOUR CALL HILL, JAMIE L GAME WARDEN ON 24-HOUR CALL HILL, JAMIE L GAME WARDEN ON 24-HOUR CALL HOUR SEN SHAWA SEN ON 24-HOUR CALL HOUR SEN SHAWA SEN ON 24-HOUR CALL	The individuals listed be	low are required to drive state vehicles to or from work to ensure that	vital agency functions are performed.
HARRIS, LANCE ROSS	LIABBIG BRAYTON I	OAME WARREN	ON OA HOUD OALL
HATFIELD, CODY G	,		
HATTEN, ALLISON R GAME WARDEN ON 24-HOUR CALL HAUG, TRAVIS W GAME WARDEN ON 24-HOUR CALL HAYS, RICHARD L GAME WARDEN ON 24-HOUR CALL HAYS, RICHARD L GAME WARDEN ON 24-HOUR CALL HAYS, RICHARD L GAME WARDEN ON 24-HOUR CALL HEATTERLY, HEATHER OFFICER, STATE PARK POLICE ON 24-HOUR CALL HEATTERLY, HEATHER OFFICER, STATE PARK POLICE ON 24-HOUR CALL HEATTERLY, HEATHER OFFICER, STATE PARK POLICE ON 24-HOUR CALL HEATTERLY, HEATHER OFFICER, STATE PARK POLICE ON 24-HOUR CALL HENDLEY, KYLE P GAME WARDEN ON 24-HOUR CALL HENDLEY, KYLE P GAME WARDEN ON 24-HOUR CALL HENDRIX, JOSEPH C GAME WARDEN ON 24-HOUR CALL HENSON II, OSCAR W GAME WARDEN ON 24-HOUR CALL HENSON II, OSCAR W GAME WARDEN ON 24-HOUR CALL HENSON II, OSCAR W GAME WARDEN ON 24-HOUR CALL HERCHMAN, TRENT S GAME WARDEN ON 24-HOUR CALL HERCHMAN, EN HERCHMAN, EN MAJOR, STATE PARK POLICE ON 24-HOUR CALL HERNANDEZ, ANTONIO ELVIS OFFICER, STATE PARK POLICE ON 24-HOUR CALL HERNANDEZ, BREIT A GAME WARDEN ON 24-HOUR CALL HERNANDEZ, JOSUE GAME WARDEN ON 24-HOUR CALL HERNANDEZ, JOSUE GAME WARDEN ON 24-HOUR CALL HERNANDEZ, JOSUE GAME WARDEN ON 24-HOUR CALL HERNANDEZ, OSUE GAME WARDEN ON 24-HOUR CALL HERSTOPHER D MOTOR VEHICLE TECHNICIAN IV HERVEY, SHAWN R CAPITAIN, GAME WARDEN ON 24-HOUR CALL HESTELLOW, JAMES OFFICER, STATE PARK POLICE ON 24-HOUR CALL HESTELLOW, JAMES OFFICER, STATE PARK POLICE ON 24-HOUR CALL HESTELLOW, JAMES OFFICER, STATE PARK POLICE ON 24-HOUR CALL HESTELLOW, JAMES OFFICER, STATE PARK POLICE ON 24-HOUR CALL HILL, JAME L GAME WARDEN ON 24-HOUR CALL HOUR CALL HORNES, HEWITT S GAME WARDEN ON 24-HOUR CALL HORNES, JAME WARDEN ON 24-HOUR CALL HORNES, JAWIN GAME WARDEN ON 24-HOUR CALL HORNES, JAWIN			
HAUG, TRAVIS W GAME WARDEN ON 24-HOUR CALL HAVIS, DWAYNE H LIEUTENANT, GAME WARDEN ON 24-HOUR CALL HAYS, RICHARD L GAME WARDEN ON 24-HOUR CALL HEATHERLY, HEATHER OFFICER, STATE PARK POLICE ON 24-HOUR CALL HEATON, JONATHAN E CAPTAIN, GAME WARDEN ON 24-HOUR CALL HENDERSON, SIDNEY OFFICER, STATE PARK POLICE ON 24-HOUR CALL HENDERSON, SIDNEY OFFICER, STATE PARK POLICE ON 24-HOUR CALL HENDERSON, SIDNEY OFFICER, STATE PARK POLICE ON 24-HOUR CALL HENDERSON, SIDNEY ON 24-HOUR CALL HENDRIX, JOSEPH C GAME WARDEN ON 24-HOUR CALL HENDRIX, JOSEPH C GAME WARDEN ON 24-HOUR CALL HENSON II, OSCAR W GAME WARDEN ON 24-HOUR CALL HENSON II, OSCAR W GAME WARDEN ON 24-HOUR CALL HERNAND, STATE PARK POLICE ON 24-HOUR CALL HERNAND, STATE PARK POLICE ON 24-HOUR CALL HERNAND, STATE PARK POLICE ON 24-HOUR CALL HERNANDEZ, ANTONIO ELVIS OFFICER, STATE PARK POLICE ON 24-HOUR CALL HERNANDEZ, GRAIG K CAPTAIN, GAME WARDEN ON 24-HOUR CALL HERNANDEZ, CRAIG K CAPTAIN, GAME WARDEN ON 24-HOUR CALL HERNANDEZ, JOSUE GAME WARDEN ON 24-HOUR CALL HERNANDEZ, JOSUE GAME WARDEN ON 24-HOUR CALL HERYSE, CHRISTOPHER D MOTOR VEHICLE TECHNICIAN IV ON 24-HOUR CALL HESTILCW, JAMES OFFICER, STATE PARK POLICE ON 24-HOUR CALL HESTILCW, JAMES OFFICER, STATE PARK POLICE ON 24-HOUR CALL HESTILCW, JAMES OFFICER, STATE PARK POLICE ON 24-HOUR CALL HILL, JAMEL GAME WARDEN ON 24-HOUR CALL HOUR			
HAVIS, DWAYNE H LIEUTENANT, GAME WARDEN ON 24-HOUR CALL HAYS, RICHARD L HEATHERLY, HEATHER OFFICER, STATE PARK POLICE ON 24-HOUR CALL HEATON, JONATHAN E CAPTAIN, GAME WARDEN ON 24-HOUR CALL HENDERSON, SIDNEY OFFICER, STATE PARK POLICE ON 24-HOUR CALL HENDERSON, SIDNEY OFFICER, STATE PARK POLICE ON 24-HOUR CALL HENDERSON, SIDNEY OFFICER, STATE PARK POLICE ON 24-HOUR CALL HENDERSON, SIDNEY OFFICER, STATE PARK POLICE ON 24-HOUR CALL HENDERIX, JOSEPH C GAME WARDEN ON 24-HOUR CALL HENSDRIN, JOSEPH C GAME WARDEN ON 24-HOUR CALL HENSDRIN, JOSEPH C ON 24-HOUR CALL HENSDRIN, JOSEPH C ON 24-HOUR CALL HERNST, COLBY A GAME WARDEN ON 24-HOUR CALL HERNST, COLBY A GAME WARDEN ON 24-HOUR CALL HERNANDEZ, COLBY A GAME WARDEN ON 24-HOUR CALL HERNANDEZ, ANTONIO ELVIS OFFICER, STATE PARK POLICE ON 24-HOUR CALL HERNANDEZ, BRETT A GAME WARDEN ON 24-HOUR CALL HERNANDEZ, CRAIG K CAPTAIN, GAME WARDEN ON 24-HOUR CALL HERNANDEZ, JOSUE GAME WARDEN ON 24-HOUR CALL HERNANDEZ, JOSUE GAME WARDEN ON 24-HOUR CALL HERNANDEZ, JOSUE GAME WARDEN ON 24-HOUR CALL HERYEY, SHAWN R CAPTAIN, GAME WARDEN ON 24-HOUR CALL HESTILOW, JAMES OFFICER, STATE PARK POLICE ON 24-HOUR CALL HESTILOW, JAMES OFFICER, STATE PARK POLICE ON 24-HOUR CALL HESTILOW, JAMES OFFICER, STATE PARK POLICE ON 24-HOUR CALL HEYSE, CHRISTOPHER D MOTOR VEHICLE TECHNICIAN IV ON 24-HOUR CALL HEYSE, CHRISTOPHER D MOTOR VEHICLE TECHNICIAN IV ON 24-HOUR CALL HILL, JAMIE L GAME WARDEN ON 24-HOUR CALL HILL, JAMIE L GAME WARDEN ON 24-HOUR CALL HILL, JAMIE L GAME WARDEN ON 24-HOUR CALL HOLL, SCOTT C GAME WARDEN ON 24-HOUR CALL HOUR CALL HORNE, JUSTIN LEE PROBATIONARY GAME WARDEN ON 24-HOUR CALL HORNE, SUSTIN LEE PROBATIONARY GAME WARDEN ON 24-HOUR CALL HORNE, SUSTIN LEE PROBATIONARY GAME WARDEN ON 24-HOUR CALL HORNE, SUSTIN LEE PROBATIONARY GAME WARDEN ON 24-HOUR CALL HORNENS, DAVID L GAME WARDEN ON 24-HOUR CALL HOUR CALL HORNENS, D	,		
HAYS, RICHARD L HEATHERLY, HEATHER HEATHERLY, HEATHER HEATON, JONATHAN E CAPTAIN, GAME WARDEN ON 24-HOUR CALL HENDERSON, SIDNEY OFFICER, STATE PARK POLICE ON 24-HOUR CALL HENDERSON, SIDNEY OFFICER, STATE PARK POLICE ON 24-HOUR CALL HENDEY, KYLE P GAME WARDEN ON 24-HOUR CALL HENDRY, JOSEPH C GAME WARDEN ON 24-HOUR CALL HENSON II, OSCAR W GAME WARDEN ON 24-HOUR CALL HENSON II, OSCAR W GAME WARDEN ON 24-HOUR CALL HERNAN, TRENT S GAME WARDEN ON 24-HOUR CALL HERNAN, BEN MAJOR, STATE PARK POLICE ON 24-HOUR CALL HERNANDEZ, ANTONIO ELVIS OFFICER, STATE PARK POLICE ON 24-HOUR CALL HERNANDEZ, ANTONIO ELVIS OFFICER, STATE PARK POLICE ON 24-HOUR CALL HERNANDEZ, GRAIG K CAPTAIN, GAME WARDEN ON 24-HOUR CALL HERNANDEZ, JOSUE GAME WARDEN ON 24-HOUR CALL HERNANDEZ, JOSUE GAME WARDEN ON 24-HOUR CALL HERSTILOW, JAMES OFFICER, STATE PARK POLICE ON 24-HOUR CALL HESTILOW, JAMES OFFICER, STATE PARK POLICE ON 24-HOUR CALL HEYSE, CHRISTOPHER D MOTOR VEHICLE TECHNICIAN IV ON 24-HOUR CALL HILL, JAMIE L GAME WARDEN ON 24-HOUR CALL HOLMES, HEWITT S GAME WARDEN ON 24-HOUR CALL HOLMES, HEWITT S GAME WARDEN ON 24-HOUR CALL HOLMES, HEWITT S GAME WARDEN ON 24-HOUR CALL HORNES, JAVID I GAME WARDEN	,		
HEATON, JONATHAN E HEATON, JONATHAN E CAPTAIN, GAME WARDEN ON 24-HOUR CALL HENDLEY, KYLE P GAME WARDEN ON 24-HOUR CALL HENDLEY, KYLE P GAME WARDEN ON 24-HOUR CALL HENDLEY, KYLE P GAME WARDEN ON 24-HOUR CALL HENSON II, OSCAR W GAME WARDEN ON 24-HOUR CALL HENSON II, OSCAR W GAME WARDEN ON 24-HOUR CALL HENSON II, OSCAR W GAME WARDEN ON 24-HOUR CALL HENSON II, OSCAR W GAME WARDEN ON 24-HOUR CALL HERCHMAN, TRENT S GAME WARDEN ON 24-HOUR CALL HERMAN, BEN MAJOR, STATE PARK POLICE ON 24-HOUR CALL HERMANDEZ, ANTONIO ELVIS OFFICER, STATE PARK POLICE ON 24-HOUR CALL HERNANDEZ, BRETT A GAME WARDEN ON 24-HOUR CALL HERNANDEZ, GRAG K CAPTAIN, GAME WARDEN ON 24-HOUR CALL HERNANDEZ, JOSUE GAME WARDEN ON 24-HOUR CALL HERNANDEZ, JOSUE GAME WARDEN ON 24-HOUR CALL HESTILOW, JAMES OFFICER, STATE PARK POLICE ON 24-HOUR CALL HESTILOW, JAMES OFFICER, STATE PARK POLICE ON 24-HOUR CALL HICKERSON, MICHAEL HICKERSON, MICHAEL HILL, JEFFREY GAME WARDEN ON 24-HOUR CALL HILL, JAMIE L GAME WARDEN ON 24-HOUR CALL HILL, JEFREY W GAME WARDEN ON 24-HOUR CALL HOLD, SOUT C GAME WARDEN ON 24-HOUR CALL HOLD, SOUT C GAME WARDEN ON 24-HOUR CALL HOLLY, SCOTT C GAME WARDEN ON 24-HOUR CALL HOLLY, SCOTT C GAME WARDEN ON 24-HOUR CALL HOLLY, SCOTT C GAME WARDEN ON 24-HOUR CALL HOLMES, HEWITT S GAME WARDEN ON 24-HOUR CALL HORNES, HEWITT S GAME WARDEN ON 24-HOUR CALL HOURGES, MICHAEL OFFICER, STATE PARK POLICE ON 24-HOUR CALL HOURGES, MICHAEL OFFICER, STAT			
HEATON, JONATHAN E CAPTAIN, GAME WARDEN ON 24-HOUR CALL HENDERSON, SIDNEY OFFICER, STATE PARK POLICE ON 24-HOUR CALL HENDRY, KYLE P GAME WARDEN ON 24-HOUR CALL HENDRIX, JOSEPH C GAME WARDEN ON 24-HOUR CALL HENDRIX, JOSEPH C GAME WARDEN ON 24-HOUR CALL HENDRIX, JOSEPH C GAME WARDEN ON 24-HOUR CALL HENSON II, OSCAR W GAME WARDEN ON 24-HOUR CALL HENSON II, OSCAR W GAME WARDEN ON 24-HOUR CALL HERCHMAN, TRENT S GAME WARDEN ON 24-HOUR CALL HERCHMAN, TRENT S GAME WARDEN ON 24-HOUR CALL HERMAN, BEN MAJOR, STATE PARK POLICE ON 24-HOUR CALL HERMAN, BEN MAJOR, STATE PARK POLICE ON 24-HOUR CALL HERNANDEZ, ANTONIO ELVIS OFFICER, STATE PARK POLICE ON 24-HOUR CALL HERNANDEZ, GRAIG K CAPTAIN, GAME WARDEN ON 24-HOUR CALL HERNANDEZ, JOSUE GAME WARDEN ON 24-HOUR CALL HERNANDEZ, JOSUE GAME WARDEN ON 24-HOUR CALL HERNANDEZ, JOSUE GAME WARDEN ON 24-HOUR CALL HERYEY, SHAWN R CAPTAIN, GAME WARDEN ON 24-HOUR CALL HEYSE, CHRISTOPHER D MOTOR VEHICLE TECHNICIAN IV ON 24-HOUR CALL HICKERSON, MICHAEL A GAME WARDEN ON 24-HOUR CALL HICKERSON, MICHAEL A GAME WARDEN ON 24-HOUR CALL HILL, JAMIE L GAME WARDEN ON 24-HOUR CALL HILL, JAMITHEW W GAME WARDEN ON 24-HOUR CALL HILL, MATTHEW W GAME WARDEN ON 24-HOUR CALL HOLMES, HEWITT S GAME WARDEN ON 24-HOUR CALL HOLMES, HEWITT S GAME WARDEN ON 24-HOUR CALL HOPKINS, DAVID L GAME WARDEN ON 24-HOUR CALL HORNEN, JAVID L GAME WARDEN ON 24-HOUR CALL HORNEN, JAVID CALL HOUR CALL HORNEN, JAVID CALL OFFICER, STATE PARK POLICE ON 24-HOUR CALL HOUR CALL HOUR CALL OFFICER			
HENDERSON, SIDNEY OFFICER, STATE PARK POLICE ON 24-HOUR CALL HENDLEY, KYLE P GAME WARDEN ON 24-HOUR CALL HENDRIX, JOSEPH C GAME WARDEN ON 24-HOUR CALL HENSON II, OSCAR W GAME WARDEN ON 24-HOUR CALL HENSON II, OSCAR W GAME WARDEN ON 24-HOUR CALL HENSZ, COLBY A GAME WARDEN ON 24-HOUR CALL HERCHMAN, TENT S GAME WARDEN ON 24-HOUR CALL HERCHMAN, TENT S GAME WARDEN ON 24-HOUR CALL HERMAN, BEN MAJOR, STATE PARK POLICE ON 24-HOUR CALL HERMAN, BEN MAJOR, STATE PARK POLICE ON 24-HOUR CALL HERNANDEZ, ANTONIO ELVIS OFFICER, STATE PARK POLICE ON 24-HOUR CALL HERNANDEZ, GREIT A GAME WARDEN ON 24-HOUR CALL HERNANDEZ, GREIT A GAME WARDEN ON 24-HOUR CALL HERNANDEZ, JOSUE GAME WARDEN ON 24-HOUR CALL HERNANDEZ, JOSUE GAME WARDEN ON 24-HOUR CALL HERNANDEZ, JOSUE GAME WARDEN ON 24-HOUR CALL HESTILOW, JAMES OFFICER, STATE PARK POLICE ON 24-HOUR CALL HESTILOW, JAMES OFFICER, STATE PARK POLICE ON 24-HOUR CALL HESTILOW, JAMES OFFICER, STATE PARK POLICE ON 24-HOUR CALL HEYSE, CHRISTOPHER D MOTOR VEHICLE TECHNICIAN IV ON 24-HOUR CALL HILL, JAMIE L GAME WARDEN ON 24-HOUR CALL HILL, JAMIE L GAME WARDEN ON 24-HOUR CALL HILL, JEFRREY W GAME WARDEN ON 24-HOUR CALL HILL, JEFRREY W GAME WARDEN ON 24-HOUR CALL HILL, JEFRREY W GAME WARDEN ON 24-HOUR CALL HOLLY, SCOTT C GAME WARDEN ON 24-HOUR CALL HORNES, HEWITT S GAME WARDEN ON 24-HOUR CALL HORNES, HEWITT S GAME WARDEN ON 24-HOUR CALL HORNES, JKIRK M GAME WARDEN ON 24-HOUR CALL HOURDER, JKI	•		
HENDLEY, KYLE P GAME WARDEN ON 24-HOUR CALL HENDRIX, JOSEPH C GAME WARDEN ON 24-HOUR CALL HENSON II, OSCAR W GAME WARDEN ON 24-HOUR CALL HENSON II, OSCAR W GAME WARDEN ON 24-HOUR CALL HENSON II, OSCAR W GAME WARDEN ON 24-HOUR CALL HERCHMAN, TRENT S GAME WARDEN ON 24-HOUR CALL HERCHMAN, TRENT S GAME WARDEN ON 24-HOUR CALL HERMAN, BEN MAJOR, STATE PARK POLICE ON 24-HOUR CALL HERNANDEZ, ANTONIO ELVIS OFFICER, STATE PARK POLICE ON 24-HOUR CALL HERNANDEZ, BRETT A GAME WARDEN ON 24-HOUR CALL HERNANDEZ, GRAIG K CAPTAIN, GAME WARDEN ON 24-HOUR CALL HERNANDEZ, CRAIG K CAPTAIN, GAME WARDEN ON 24-HOUR CALL HERNANDEZ, JOSUE GAME WARDEN ON 24-HOUR CALL HERVEY, SHAWN R CAPTAIN, GAME WARDEN ON 24-HOUR CALL HESTILOW, JAMES OFFICER, STATE PARK POLICE ON 24-HOUR CALL HEYSE, CHRISTOPHER D MOTOR VEHICLE TECHNICIAN IV ON 24-HOUR CALL HICKERSON, MICHAEL A GAME WARDEN ON 24-HOUR CALL HILL, JEFFREY W GAME WARDEN ON 24-HOUR CALL HOLNES, HEWITT S GAME WARDEN ON 24-HOUR CALL HORNOSE, JESTIN LEE PROBATIONARY GAME WARDEN ON 24-HOUR CALL HORNOSE, JESTIN MAJOR, GAME WARDEN ON 24-HOUR CALL HORNOCKS, SHANE M GAME WARDEN ON 24-HOUR CALL HORNOCKS, SHANE M GAME WARDEN ON 24-HOUR CALL HORNOCKS, SHANE M GAME WARDEN ON 24-HOUR CALL HOUR CALL HOUR CALL HOUR CALL OFFICER, STATE PARK POLICE ON 24-HOUR CALL HOUR CALL HOUR CALL OFFICER, STA			
HENDRIX, JOSEPH C GAME WARDEN ON 24-HOUR CALL HENSON II, OSCAR W GAME WARDEN ON 24-HOUR CALL HENSZ, COLBY A GAME WARDEN ON 24-HOUR CALL HERCHMAN, TRENT S GAME WARDEN ON 24-HOUR CALL HERCHMAN, TRENT S GAME WARDEN ON 24-HOUR CALL HERNAN, BEN MAJOR, STATE PARK POLICE ON 24-HOUR CALL HERNANDEZ, ANTONIO ELVIS OFFICER, STATE PARK POLICE ON 24-HOUR CALL HERNANDEZ, BRETT A GAME WARDEN ON 24-HOUR CALL HERNANDEZ, JOSUE GAME WARDEN ON 24-HOUR CALL HERNANDEZ, JOSUE GAME WARDEN ON 24-HOUR CALL HESTILOW, JAMES OFFICER, STATE PARK POLICE ON 24-HOUR CALL HESTILOW, JAMES OFFICER, STATE PARK POLICE ON 24-HOUR CALL HESTILOW, JAMES OFFICER, STATE PARK POLICE ON 24-HOUR CALL HILL, JAMIE L GAME WARDEN ON 24-HOUR CALL HILL, JAMITHEW W GAME WARDEN ON 24-HOUR CALL HOLLY, SCOTT C GAME WARDEN ON 24-HOUR CALL HOLLY, SCOTT C GAME WARDEN ON 24-HOUR CALL HOLLY, SCOTT C GAME WARDEN ON 24-HOUR CALL HOLMES, HEWITT S GAME WARDEN ON 24-HOUR CALL HOND, SDDIE R GAME WARDEN ON 24-HOUR CALL HORNES, HEWITT S GAME WARDEN ON 24-HOUR CALL HORNES, HEMIT S GAME WARDEN ON 24-HOUR CALL HOWARD, GARRISON J GAME WARDEN ON 24-HOUR CALL HOWARD, GARRISON J GAME WARDEN ON 24-HOUR CALL HOWARD GARE WARDEN ON 24-HOUR CALL HOWARD GARE WARDEN ON 24-HOUR CALL HOWARD GARE WARDEN ON 24-HOUR		OFFICER, STATE PARK POLICE	
HENSON II, OSCAR W GAME WARDEN ON 24-HOUR CALL HENSZ, COLBY A GAME WARDEN ON 24-HOUR CALL HERCHMAN, TENT S GAME WARDEN ON 24-HOUR CALL HERRAN, BEN MAJOR, STATE PARK POLICE ON 24-HOUR CALL HERNANDEZ, ANTONIO ELVIS OFFICER, STATE PARK POLICE ON 24-HOUR CALL HERNANDEZ, BRETT A GAME WARDEN ON 24-HOUR CALL HERNANDEZ, CRAIG K CAPTAIN, GAME WARDEN ON 24-HOUR CALL HERNANDEZ, JOSUE GAME WARDEN ON 24-HOUR CALL HERVEY, SHAWN R CAPTAIN, GAME WARDEN ON 24-HOUR CALL HESTILOW, JAMES OFFICER, STATE PARK POLICE ON 24-HOUR CALL HESTICOW, JAMES OFFICER, STATE PARK POLICE ON 24-HOUR CALL HICKERSON, MICHAEL A GAME WARDEN ON 24-HOUR CALL HILL, JAMIE L GAME WARDEN ON 24-HOUR CALL HILL, JAMIE L GAME WARDEN ON 24-HOUR CALL HILL, JAMIE L GAME WARDEN ON 24-HOUR CALL HILL, MATTHEW W GAME WARDEN ON 24-HOUR CALL HOLLY, SCOTT C GAME WARDEN ON 24-HOUR CALL HOLMES, HEWITT S GAME WARDEN ON 24-HOUR CALL HOLMES, HEWITT S GAME WARDEN ON 24-HOUR CALL HOPKINS, DAVID L GAME WARDEN ON 24-HOUR CALL HOPKINS, DAVID L GAME WARDEN ON 24-HOUR CALL HORNE, JUSTIN LEE PROBATIONARY GAME WARDEN ON 24-HOUR CALL HORNE, JUSTIN LEE PROBATIONARY GAME WARDEN ON 24-HOUR CALL HORNE, JUSTIN LEE PROBATIONARY GAME WARDEN ON 24-HOUR CALL HORNE, JUSTIN LEE PROBATIONARY GAME WARDEN ON 24-HOUR CALL HORNE, JUSTIN LEE PROBATIONARY GAME WARDEN ON 24-HOUR CALL HORNE, JUSTIN LEE PROBATIONARY GAME WARDEN ON 24-HOUR CALL HORNE, JUSTIN LEE PROBATIONARY GAME WARDEN ON 24-HOUR CALL HORNED, JUSTIN LEE PROBATIONARY GAME WARDEN ON 24-HOUR CALL HORNED, JUSTIN LEE PROBATIONARY GAME WARDEN ON 24-HOUR CALL HORNED, JUSTIN LEE PROBATIONARY GAME WARDEN ON 24-HOUR CALL HORNED, JUSTIN LEE PROBATIONARY GAME WARDEN ON 24-HOUR CALL HORNED, JUSTIN LEE PROBATIONARY GAME WARDEN ON 24-HOUR CALL HOWARD, GARRISON J GAME WARDEN ON 24-HOUR CALL HUNTER, RYAN S GAME WARDEN ON 24-HOUR CALL HUNTER, RYAN S GAME WARDEN ON 24-HOUR		GAME WARDEN	
HENSZ, COLBY A GAME WARDEN ON 24-HOUR CALL HERCHMAN, TRENT S GAME WARDEN ON 24-HOUR CALL HERCHMAN, BEN MAJOR, STATE PARK POLICE ON 24-HOUR CALL HERNANDEZ, ANTONIO ELVIS OFFICER, STATE PARK POLICE ON 24-HOUR CALL HERNANDEZ, BRETT A GAME WARDEN ON 24-HOUR CALL HERNANDEZ, CRAIG K CAPTAIN, GAME WARDEN ON 24-HOUR CALL HERNANDEZ, JOSUE GAME WARDEN ON 24-HOUR CALL HERVEY, SHAWN R CAPTAIN, GAME WARDEN ON 24-HOUR CALL HESTILOW, JAMES OFFICER, STATE PARK POLICE ON 24-HOUR CALL HEYSE, CHRISTOPHER D MOTOR VEHICLE TECHNICIAN IV ON 24-HOUR CALL HICKERSON, MICHAEL A GAME WARDEN ON 24-HOUR CALL HILL, JAMIE L GAME WARDEN ON 24-HOUR CALL HILL, JAMIE L GAME WARDEN ON 24-HOUR CALL HILL, JAMIE L GAME WARDEN ON 24-HOUR CALL HILL, MATTHEW W GAME WARDEN ON 24-HOUR CALL HOLLEY, SCOTT C GAME WARDEN ON 24-HOUR CALL HOLMES, HEWITT S GAME WARDEN ON 24-HOUR CALL HOPKINS, DAVID L GAME WARDEN ON 24-HOUR CALL HORNE, JUSTIN LEE PROBATIONARY GAME WARDEN ON 24-HOUR CALL HORNE, JUSTIN LEE PROBATIONARY GAME WARDEN ON 24-HOUR CALL HORNSBY, KIRK M GAME WARDEN ON 24-HOUR CALL HORNSBY, KIRK M GAME WARDEN ON 24-HOUR CALL HORNOROCKS, SHANE M GAME WARDEN ON 24-HOUR CALL HO		GAME WARDEN	ON 24-HOUR CALL
HERCHMAN, TRENT S GAME WARDEN MAJOR, STATE PARK POLICE ON 24-HOUR CALL HERNANDEZ, ANTONIO ELVIS OFFICER, STATE PARK POLICE ON 24-HOUR CALL HERNANDEZ, BRETT A GAME WARDEN ON 24-HOUR CALL HERNANDEZ, CRAIG K CAPTAIN, GAME WARDEN ON 24-HOUR CALL HERNANDEZ, JOSUE GAME WARDEN ON 24-HOUR CALL HERVEY, SHAWN R CAPTAIN, GAME WARDEN ON 24-HOUR CALL HESTILOW, JAMES OFFICER, STATE PARK POLICE ON 24-HOUR CALL HEYSE, CHRISTOPHER D MOTOR VEHICLE TECHNICIAN IV ON 24-HOUR CALL HILL, JAMIE L GAME WARDEN ON 24-HOUR CALL HILL, JEFFREY W GAME WARDEN ON 24-HOUR CALL HILL, JEFFREY W GAME WARDEN ON 24-HOUR CALL HOLLY, SCOTT C GAME WARDEN ON 24-HOUR CALL HOLLY, SCOTT C GAME WARDEN ON 24-HOUR CALL HOURS, HEWITT S GAME WARDEN ON 24-HOUR CALL HOPKINS, DAVID L GAME WARDEN ON 24-HOUR CALL HOPKINS, DAVID L GAME WARDEN ON 24-HOUR CALL HOPKINS, DAVID L GAME WARDEN ON 24-HOUR CALL HORNE, JUSTIN LEE PROBATIONARY GAME WARDEN ON 24-HOUR CALL HORNE, JUSTIN LEE PROBATIONARY GAME WARDEN ON 24-HOUR CALL HORNE, JUSTIN LEE PROBATIONARY GAME WARDEN ON 24-HOUR CALL HORNOR, SHANE M GAME WARDEN ON 24-HOUR CALL HORTON, CODY W MAINTENANCE SPECIALIST V ON 24-HOUR CALL HOWARD, GARRISON J GAME WARDEN ON 24-HOUR CALL HOWARD, GARRISON J GAME WARDEN ON 24-HOUR CALL HOWARD, GARRISON J GAME WARDEN ON 24-HOUR CALL HUEBBER, JASON T MAJOR, STATE PARK POLICE ON 24-HOUR CALL HUMMERT, MICHAEL S GAME WARDEN ON 24-HOUR CALL HUMMERT, MICHAEL S GAME WARDEN ON 24-HOUR CALL HUMTER, RYAN S GAME WARDEN ON 24-HOUR CALL HUNTER, RYAN S GAME WARDEN ON 24-HOUR CALL LUES, LUREN M GAME WARDEN ON 24-HOUR CALL LUES, LUREN M			
HERMAN, BEN MAJOR, STATE PARK POLICE ON 24-HOUR CALL HERNANDEZ, ANTONIO ELVIS OFFICER, STATE PARK POLICE ON 24-HOUR CALL HERNANDEZ, BRETT A GAME WARDEN ON 24-HOUR CALL HERNANDEZ, CRAIG K CAPTAIN, GAME WARDEN ON 24-HOUR CALL HERNANDEZ, JOSUE GAME WARDEN ON 24-HOUR CALL HERNEY, SHAWN R CAPTAIN, GAME WARDEN ON 24-HOUR CALL HESTILOW, JAMES OFFICER, STATE PARK POLICE ON 24-HOUR CALL HESTILOW, JAMES OFFICER, STATE PARK POLICE ON 24-HOUR CALL HICK, JAMIEL GAME WARDEN ON 24-HOUR CALL HILL, JAMIEL GAME WARDEN ON 24-HOUR CALL HILL, JAMIEL GAME WARDEN ON 24-HOUR CALL HILL, MATTHEW W GAME WARDEN ON 24-HOUR CALL HOLLY, SCOTT C GAME WARDEN ON 24-HOUR CALL HOLLY, SCOTT C GAME WARDEN ON 24-HOUR CALL HOOD, EDDIE R GAME WARDEN ON 24-HOUR CALL HORNES, HEWITT S GAME WARDEN ON 24-HOUR CALL HORNES, JUSTIN LEE PROBATIONARY GAME WARDEN ON 24-HOUR CALL HORNES, JUSTIN LEE PROBATIONARY GAME WARDEN ON 24-HOUR CALL HORNOCKS, SHANE M GAME WARDEN ON 24-HOUR CALL HUGGINS, DOUG MAJOR, STATE PARK POLICE ON 24-HOUR CALL HUGGINS, DOUG MAJOR, STATE PARK POLICE ON 24-HOUR CALL HUMMERT, MICHAEL S GAME WARDEN ON 24		GAME WARDEN	ON 24-HOUR CALL
HERNANDEZ, ANTONIO ELVIS OFFICER, STATE PARK POLICE ON 24-HOUR CALL HERNANDEZ, CRAIG K CAPTAIN, GAME WARDEN ON 24-HOUR CALL HERNANDEZ, JOSUE GAME WARDEN ON 24-HOUR CALL HERNANDEZ, JOSUE GAME WARDEN ON 24-HOUR CALL HERVEY, SHAWN R CAPTAIN, GAME WARDEN ON 24-HOUR CALL HESTILOW, JAMES OFFICER, STATE PARK POLICE ON 24-HOUR CALL HICKERSON, MICHAEL A GAME WARDEN ON 24-HOUR CALL HICKERSON, MICHAEL A GAME WARDEN ON 24-HOUR CALL HILL, JAMIE L GAME WARDEN ON 24-HOUR CALL HILL, JAFFREY W GAME WARDEN ON 24-HOUR CALL HOLLY, SCOTT C GAME WARDEN ON 24-HOUR CALL HOLLY, SCOTT C GAME WARDEN ON 24-HOUR CALL HOURES, HEWITT S GAME WARDEN ON 24-HOUR CALL HOPKINS, DAVID L GAME WARDEN ON 24-HOUR CALL HOPKINS, DAVID L GAME WARDEN ON 24-HOUR CALL HORNE, JUSTIN LEE PROBATIONARY GAME WARDEN ON 24-HOUR CALL HORNE, JUSTIN LEE PROBATIONARY GAME WARDEN ON 24-HOUR CALL HORNOCKS, SHANE M GAME WARDEN ON 24-HOUR CALL HORNOCKS, SHANE M GAME WARDEN ON 24-HOUR CALL HORTON, CODY W MAINTENANCE SPECIALIST V ON 24-HOUR CALL HOWARD, GARRISON J GAME WARDEN ON 24-HOUR CALL HUBBIER, JASON T MAJOR, STATE PARK POLICE ON 24-HOUR CALL HUBGHS, MICHAEL OFFICER, STATE PARK POLICE ON 24-HOUR CALL HUMMERT, MICHAEL OFFICER, STATE PARK POLICE ON 24-HOUR CALL HUMMERT, MICHAEL GAME WARDEN ON 24-HOUR CALL HUMTER, RYAN S GAME WARDEN ON 24-HOUR CALL HUNTER, RYAN S GAME WARDEN	HERCHMAN, TRENT S	GAME WARDEN	ON 24-HOUR CALL
HERNANDEZ, BRETT A GAME WARDEN ON 24-HOUR CALL HERNANDEZ, CRAIG K CAPTAIN, GAME WARDEN ON 24-HOUR CALL HERNANDEZ, JOSUE GAME WARDEN ON 24-HOUR CALL HERNANDEZ, JOSUE GAME WARDEN ON 24-HOUR CALL HERVEY, SHAWN R CAPTAIN, GAME WARDEN ON 24-HOUR CALL HESTILOW, JAMES OFFICER, STATE PARK POLICE ON 24-HOUR CALL HEYSE, CHRISTOPHER D MOTOR VEHICLE TECHNICIAN IV ON 24-HOUR CALL HICKERSON, MICHAEL A GAME WARDEN ON 24-HOUR CALL HILL, JAMIE L GAME WARDEN ON 24-HOUR CALL HILL, JEFFREY W GAME WARDEN ON 24-HOUR CALL HILL, MATTHEW W GAME WARDEN ON 24-HOUR CALL HOLLY, SCOTT C GAME WARDEN ON 24-HOUR CALL HOLLY, SCOTT C GAME WARDEN ON 24-HOUR CALL HOOD, EDDIE R GAME WARDEN ON 24-HOUR CALL HOPKINS, DAVID L GAME WARDEN ON 24-HOUR CALL HOPKINS, DAVID L GAME WARDEN ON 24-HOUR CALL HOPKINS, DAVID L GAME WARDEN ON 24-HOUR CALL HORNESY, KIRK M GAME WARDEN ON 24-HOUR CALL HORNESY, KIRK M GAME WARDEN ON 24-HOUR CALL HORNOSY, KIRK M GAME WARDEN ON 24-HOUR CALL HORNOCKS, SHANE M GAME WARDEN ON 24-HOUR CALL HORNOCKS, SHOUL GAME WARDEN ON 24-HOUR CALL HORNOCKS, SHOUL GAME WARDEN ON 24-HOUR CALL HUGBINS, DOUG MAJOR, STATE PARK POLICE ON 24-HOUR CALL HUGBINS, DOUG MAJOR, STATE PARK POLICE ON 24-HOUR CALL HUGHES, MICHAEL OFFICER, STATE PARK POLICE ON 24-HOUR CALL HUMMERT, MICHAEL S GAME WARDEN ON 24-HOUR CALL HUNTER, RYAN S GAME WARDEN ON 24-HOUR CALL LURS, ROYCE G GAME WARDEN ON 24-HOUR CALL LURS, ROYCE G GAME WARDEN ON 24-HOUR CALL LURS, ROYCE G	HERMAN, BEN	MAJOR, STATE PARK POLICE	ON 24-HOUR CALL
HERNANDEZ, CRAIG K CAPTAIN, GAME WARDEN ON 24-HOUR CALL HERNANDEZ, JOSUE GAME WARDEN ON 24-HOUR CALL HERVEY, SHAWN R CAPTAIN, GAME WARDEN ON 24-HOUR CALL HESTILOW, JAMES OFFICER, STATE PARK POLICE ON 24-HOUR CALL HEYSE, CHRISTOPHER D MOTOR VEHICLE TECHNICIAN IV ON 24-HOUR CALL HICKERSON, MICHAEL A GAME WARDEN ON 24-HOUR CALL HILL, JAMIE L GAME WARDEN ON 24-HOUR CALL HILL, JAMIE L GAME WARDEN ON 24-HOUR CALL HILL, MATTHEW W GAME WARDEN ON 24-HOUR CALL HOLLY, SCOTT C GAME WARDEN ON 24-HOUR CALL HOLLY, SCOTT C GAME WARDEN ON 24-HOUR CALL HOOD, EDDIE R GAME WARDEN ON 24-HOUR CALL HORNES, HEWITT S GAME WARDEN ON 24-HOUR CALL HORNES, JUSTIN LEE PROBATIONARY GAME WARDEN ON 24-HOUR CALL HORNE, JUSTIN LEE PROBATIONARY GAME WARDEN ON 24-HOUR CALL HORNOCKS, SHANE M GAME WARDEN ON 24-HOUR CALL HOWARD, GARRISON J GAME WARDEN ON 24-HOUR CALL HOWARD, GARRISON J GAME WARDEN ON 24-HOUR CALL HOWARD, GARRISON J GAME WARDEN ON 24-HOUR CALL HUGGINS, DOUG MAJOR, STATE PARK POLICE ON 24-HOUR CALL HUGGINS, MICHAEL OFFICER, STATE PARK POLICE ON 24-HOUR CALL HUMMERT, MICHAEL OFFICER, STATE PARK POLICE ON 24-HOUR CALL HUMMERT, MICHAEL OFFICER, STATE PARK POLICE ON 24-HOUR CALL HUMTER, RYAN SERGEANT, STATE PARK POLICE ON 24-HOUR CALL HUNTER, RYAN SERGEANT, STATE PARK POLICE ON 24-HOUR CALL HUNTER, RYAN SERGEANT, STATE PARK POLICE ON 24-HOUR CALL HUNTER, RYAN GAME WARDEN ON 24-HOUR CALL HUNTER, RYAN SERGEANT, STATE PARK POLICE ON 24-HOUR CALL HUNTER, RYAN SERGEANT, STATE PARK POLICE ON 24-HOUR CALL HUNTER, RYAN GAME WARDEN ON 24-HOUR CALL HUNTER, RYAN GAME WARDEN ON 24-HOUR CALL HUNTER, RYAN SERGEANT, STATE PARK POLICE ON 24-HOUR CALL HUNTER, RYAN SERGEANT, STATE PARK POLICE ON	HERNANDEZ, ANTONIO ELVIS	OFFICER, STATE PARK POLICE	ON 24-HOUR CALL
HERNANDEZ, JOSUE GAME WARDEN ON 24-HOUR CALL HERVEY, SHAWN R CAPTAIN, GAME WARDEN ON 24-HOUR CALL HESTILOW, JAMES OFFICER, STATE PARK POLICE ON 24-HOUR CALL HEYSE, CHRISTOPHER D MOTOR VEHICLE TECHNICIAN IV ON 24-HOUR CALL HICKERSON, MICHAEL A GAME WARDEN ON 24-HOUR CALL HILL, JAMIE L GAME WARDEN ON 24-HOUR CALL HILL, JEFFREY W GAME WARDEN ON 24-HOUR CALL HILL, JEFFREY W GAME WARDEN ON 24-HOUR CALL HILL, JEFFREY W GAME WARDEN ON 24-HOUR CALL HOLLY, SCOTT C GAME WARDEN ON 24-HOUR CALL HOLLY, SCOTT C GAME WARDEN ON 24-HOUR CALL HOLLY, SCOTT C GAME WARDEN ON 24-HOUR CALL HOPAINS, HEWITT S GAME WARDEN ON 24-HOUR CALL HOPAINS, DAVID L GAME WARDEN ON 24-HOUR CALL HOPAINS, JUSTIN LEE PROBATIONARY GAME WARDEN ON 24-HOUR CALL HORNSBY, KIRK M GAME WARDEN ON 24-HOUR CALL HORNSBY, KIRK M GAME WARDEN ON 24-HOUR CALL HORNOROKS, SHANE M GAME WARDEN ON 24-HOUR CALL HORTON, CODY W MAINTENANCE SPECIALIST V ON 24-HOUR CALL HOWARD, GARRISON J GAME WARDEN ON 24-HOUR CALL HUGGINS, DOUG MAJOR, STATE PARK POLICE ON 24-HOUR CALL HUGGINS, DOUG MAJOR, STATE PARK POLICE ON 24-HOUR CALL HUGGINS, DOUG MAJOR, STATE PARK POLICE ON 24-HOUR CALL HUMTER, MICHAEL OFFICER, STATE PARK POLICE ON 24-HOUR CALL HUMTER, MICHAEL GAME WARDEN ON 24-HOUR CALL HUMTER, MICHAEL GAME WARDEN ON 24-HOUR CALL HUMTER, MICHAEL GAME WARDEN ON 24-HOUR CALL HUMTER, RYAN SERGEANT, STATE PARK POLICE ON 24-HOUR CALL HUNTER, RYAN SERGEANT, STATE PARK POLICE ON 24-HOUR CALL HUNTER, RYAN SERGEANT, STATE PARK POLICE ON 24-HOUR CALL HUNTER, RYAN SERGEANT, STATE PARK POLICE ON 24-HOUR CALL HUNTER, RYAN SERGEANT, STATE PARK POLICE ON 24-HOUR CALL HUNTER, RYAN SERGEANT, STATE PARK POLICE ON 24-HOUR CALL HUNTER, RYAN SERGEANT, STATE PARK POLICE ON 24-HOUR CALL HUNTER, RYAN SERGEANT, STATE PARK POLICE ON 24-HOUR CALL HUNTER, RYAN SERGEANT, STATE PARK POLICE ON 24-HOUR CALL HUNTER, RYAN GAME WARDEN ON 24-HOUR CALL HUNTER, RYAN GAME WARDEN ON 24-HOUR CALL HUNTER, RYAN GAME WARDEN ON 24-HOUR CALL LIES, LAUREN M GAME WARDEN ON 24-HOUR CALL LIES, LAUREN M GAME WARDEN ON 24-HOUR CALL LIES	HERNANDEZ, BRETT A	GAME WARDEN	ON 24-HOUR CALL
HERVEY, SHAWN R CAPTAIN, GAME WARDEN ON 24-HOUR CALL HESTILOW, JAMES OFFICER, STATE PARK POLICE ON 24-HOUR CALL HEYSE, CHRISTOPHER D MOTOR VEHICLE TECHNICIAN IV ON 24-HOUR CALL HICKERSON, MICHAEL A GAME WARDEN ON 24-HOUR CALL HILL, JAMIE L GAME WARDEN ON 24-HOUR CALL HILL, JEFFREY W GAME WARDEN ON 24-HOUR CALL HILL, MATTHEW W GAME WARDEN ON 24-HOUR CALL HOLLY, SCOTT C GAME WARDEN ON 24-HOUR CALL HOURS, HEWITT S GAME WARDEN ON 24-HOUR CALL HOPKINS, DAVID L GAME WARDEN ON 24-HOUR CALL HORNE, JUSTIN LEE PROBATIONARY GAME WARDEN ON 24-HOUR CALL HORNE, JUSTIN LEE PROBATIONARY GAME WARDEN ON 24-HOUR CALL HORNOCKS, SHANE M GAME WARDEN ON 24-HOUR CALL HORNOCKS, SHANE M GAME WARDEN ON 24-HOUR CALL HOROCKS, SHANE M GAME WARDEN ON 24-HOUR CALL HORNOCKS, SHANE M GAME WARDEN ON 24-HOUR CALL HOROCKS, SHANE M GAME WARDEN ON 24-HOUR CALL HOWARD, GARRISON J GAME WARDEN ON 24-HOUR CALL HUGGINS, DOUG MAJOR, SAME WARDEN ON 24-HOUR CALL HUGGINS, DOUG MAJOR, STATE PARK POLICE ON 24-HOUR CALL HUMMERT, MICHAEL S GAME WARDEN ON 24-HOUR CALL HUMMERT, MICHAEL S GAME WARDEN ON 24-HOUR CALL HUMMERT, MICHAEL S GAME WARDEN ON 24-HOUR CALL HUNTER, RYAN S GERGEANT, STATE PARK POLICE ON 24-HOUR CALL HUNTER, RYAN S GAME WARDEN ON 24-HOUR CALL HUNTER, RYAN G GAME WARDEN	HERNANDEZ, CRAIG K	CAPTAIN, GAME WARDEN	ON 24-HOUR CALL
HESTILOW, JAMES OFFICER, STATE PARK POLICE ON 24-HOUR CALL HEYSE, CHRISTOPHER D MOTOR VEHICLE TECHNICIAN IV ON 24-HOUR CALL HICKERSON, MICHAEL A GAME WARDEN ON 24-HOUR CALL HILL, JAMIE L GAME WARDEN ON 24-HOUR CALL HILL, JAMIE L GAME WARDEN ON 24-HOUR CALL HILL, JAMIE L GAME WARDEN ON 24-HOUR CALL HILL, MATTHEW W GAME WARDEN ON 24-HOUR CALL HILL, MATTHEW W GAME WARDEN ON 24-HOUR CALL HOLLY, SCOTT C GAME WARDEN ON 24-HOUR CALL HOLLY, SCOTT C GAME WARDEN ON 24-HOUR CALL HOLLY, SCOTT C GAME WARDEN ON 24-HOUR CALL HOPKINS, DAVID L GAME WARDEN ON 24-HOUR CALL HOPKINS, DAVID L GAME WARDEN ON 24-HOUR CALL HOPKINS, DAVID L GAME WARDEN ON 24-HOUR CALL HORNE, JUSTIN LEE PROBATIONARY GAME WARDEN ON 24-HOUR CALL HORNSBY, KIRK M GAME WARDEN ON 24-HOUR CALL HORNOK, SHANE M GAME WARDEN ON 24-HOUR CALL HORNOK, SHANE M GAME WARDEN ON 24-HOUR CALL HOWARD, GARRISON J GAME WARDEN ON 24-HOUR CALL HOWARD, GARRISON J GAME WARDEN ON 24-HOUR CALL HUEBNER, JASON T MAJOR, GAME WARDEN ON 24-HOUR CALL HUEBNER, JASON T MAJOR, GAME WARDEN ON 24-HOUR CALL HUGBINS, DOUG MAJOR, STATE PARK POLICE ON 24-HOUR CALL HUMMERT, MICHAEL OFFICER, STATE PARK POLICE ON 24-HOUR CALL HUMMERT, MICHAEL OFFICER, STATE PARK POLICE ON 24-HOUR CALL HUMMERT, MICHAEL OFFICER, STATE PARK POLICE ON 24-HOUR CALL HUMTER, RYAN SERGEANT, STATE PARK POLICE ON 24-HOUR CALL HUNTER, RYAN SERGEANT, STATE PARK POLICE ON 24-HOUR CALL HUNTER, RYAN SERGEANT, STATE PARK POLICE ON 24-HOUR CALL HUNTER, RYAN SERGEANT, STATE PARK POLICE ON 24-HOUR CALL HUNTER, RYAN SERGEANT, STATE PARK POLICE ON 24-HOUR CALL HUNTER, RYAN SERGEANT, STATE PARK POLICE ON 24-HOUR CALL HUNTER, RYAN GAME WARDEN ON 24-HOUR CALL HUNTER, RYAN GAME WARDEN ON 24-HOUR CALL LIES, LAUREN M GAME WARDEN ON 24-HOUR CALL	HERNANDEZ, JOSUE	GAME WARDEN	ON 24-HOUR CALL
HESTILOW, JAMES OFFICER, STATE PARK POLICE ON 24-HOUR CALL HEYSE, CHRISTOPHER D MOTOR VEHICLE TECHNICIAN IV ON 24-HOUR CALL HICKERSON, MICHAEL A GAME WARDEN ON 24-HOUR CALL HILL, JAMIE L GAME WARDEN ON 24-HOUR CALL HILL, JAMIE L GAME WARDEN ON 24-HOUR CALL HILL, JAMIE L GAME WARDEN ON 24-HOUR CALL HILL, MATTHEW W GAME WARDEN ON 24-HOUR CALL HILL, MATTHEW W GAME WARDEN ON 24-HOUR CALL HOLLY, SCOTT C GAME WARDEN ON 24-HOUR CALL HOLLY, SCOTT C GAME WARDEN ON 24-HOUR CALL HOLLY, SCOTT C GAME WARDEN ON 24-HOUR CALL HOPKINS, DAVID L GAME WARDEN ON 24-HOUR CALL HOPKINS, DAVID L GAME WARDEN ON 24-HOUR CALL HOPKINS, DAVID L GAME WARDEN ON 24-HOUR CALL HORNE, JUSTIN LEE PROBATIONARY GAME WARDEN ON 24-HOUR CALL HORNSBY, KIRK M GAME WARDEN ON 24-HOUR CALL HORNOK, SHANE M GAME WARDEN ON 24-HOUR CALL HORNOK, SHANE M GAME WARDEN ON 24-HOUR CALL HOWARD, GARRISON J GAME WARDEN ON 24-HOUR CALL HOWARD, GARRISON J GAME WARDEN ON 24-HOUR CALL HUEBNER, JASON T MAJOR, GAME WARDEN ON 24-HOUR CALL HUEBNER, JASON T MAJOR, GAME WARDEN ON 24-HOUR CALL HUGBINS, DOUG MAJOR, STATE PARK POLICE ON 24-HOUR CALL HUMMERT, MICHAEL OFFICER, STATE PARK POLICE ON 24-HOUR CALL HUMMERT, MICHAEL OFFICER, STATE PARK POLICE ON 24-HOUR CALL HUMMERT, MICHAEL OFFICER, STATE PARK POLICE ON 24-HOUR CALL HUMTER, RYAN SERGEANT, STATE PARK POLICE ON 24-HOUR CALL HUNTER, RYAN SERGEANT, STATE PARK POLICE ON 24-HOUR CALL HUNTER, RYAN SERGEANT, STATE PARK POLICE ON 24-HOUR CALL HUNTER, RYAN SERGEANT, STATE PARK POLICE ON 24-HOUR CALL HUNTER, RYAN SERGEANT, STATE PARK POLICE ON 24-HOUR CALL HUNTER, RYAN SERGEANT, STATE PARK POLICE ON 24-HOUR CALL HUNTER, RYAN GAME WARDEN ON 24-HOUR CALL HUNTER, RYAN GAME WARDEN ON 24-HOUR CALL LIES, LAUREN M GAME WARDEN ON 24-HOUR CALL	HERVEY, SHAWN R	CAPTAIN, GAME WARDEN	ON 24-HOUR CALL
HEYSE, CHRISTOPHER D MOTOR VEHICLE TECHNICIAN IV ON 24-HOUR CALL HICKERSON, MICHAEL A GAME WARDEN ON 24-HOUR CALL HILL, JAMIE L GAME WARDEN ON 24-HOUR CALL HILL, JAMIE L GAME WARDEN ON 24-HOUR CALL HILL, JEFFREY W GAME WARDEN ON 24-HOUR CALL HILL, MATTHEW W GAME WARDEN ON 24-HOUR CALL HOLLY, SCOTT C GAME WARDEN ON 24-HOUR CALL HOLLY, SCOTT C GAME WARDEN ON 24-HOUR CALL HOUMES, HEWITT S GAME WARDEN ON 24-HOUR CALL HOOP, EDDIE R GAME WARDEN ON 24-HOUR CALL HOPKINS, DAVID L GAME WARDEN ON 24-HOUR CALL HOPKINS, DAVID L GAME WARDEN ON 24-HOUR CALL HORNE, JUSTIN LEE PROBATIONARY GAME WARDEN ON 24-HOUR CALL HORNSBY, KIRK M GAME WARDEN ON 24-HOUR CALL HORNOCKS, SHANE M GAME WARDEN ON 24-HOUR CALL HORTON, CODY W MAINTENANCE SPECIALIST V ON 24-HOUR CALL HOWARD, GARRISON J GAME WARDEN ON 24-HOUR CALL HUEBNER, JASON T MAJOR, GAME WARDEN ON 24-HOUR CALL HUEBNER, JASON T MAJOR, GAME WARDEN ON 24-HOUR CALL HUGHIS, MICHAEL OFFICER, STATE PARK POLICE ON 24-HOUR CALL HUMMERT, MICHAEL OFFICER, STATE PARK POLICE ON 24-HOUR CALL HUMTER, RYAN GAME WARDEN ON 24-HOUR CALL HUNT, CLINT L CAPTAIN, GAME WARDEN ON 24-HOUR CALL HUNTER, RYAN SERGEANT, STATE PARK POLICE ON 24-HOUR CALL HUNTER, RYAN SERGEANT, STATE PARK POLICE ON 24-HOUR CALL HUNTER, RYAN SERGEANT, STATE PARK POLICE ON 24-HOUR CALL HUNTER, RYAN SERGEANT, STATE PARK POLICE ON 24-HOUR CALL HUNTER, RYAN SERGEANT, STATE PARK POLICE ON 24-HOUR CALL HUNTER, RYAN SERGEANT, STATE PARK POLICE ON 24-HOUR CALL HUNTER, RYAN SERGEANT, STATE PARK POLICE ON 24-HOUR CALL HUNTER, RYAN SERGEANT, STATE PARK POLICE ON 24-HOUR CALL HUNTER, RYAN SERGEANT, STATE PARK POLICE ON 24-HOUR CALL HUNTER, RYAN SERGEANT, STATE PARK POLICE ON 24-HOUR CALL HUNTER, RYAN SERGEANT, STATE PARK POLICE ON 24-HOUR CALL HUNTER, RYAN SERGEANT, STATE PARK POLICE ON 24-HOUR CALL HUNTER, RYAN SERGEANT, STATE PARK POLICE ON 24-HOUR CALL HUNTER, RYAN SERGEANT, STATE PARK POLICE ON 24-HOUR CALL HUNTER, RYAN SERGEANT, STATE PARK POLICE ON 24-HOUR CALL HUNTER, RYAN SERGEANT, STATE PARK POLICE ON 24-HOUR CALL HUNTER, RYAN SERGE			
HICKERSON, MICHAEL A GAME WARDEN ON 24-HOUR CALL HILL, JAMIE L GAME WARDEN ON 24-HOUR CALL HILL, JEFFREY W GAME WARDEN ON 24-HOUR CALL HILL, JEFFREY W GAME WARDEN ON 24-HOUR CALL HOLLY, SCOTT C GAME WARDEN ON 24-HOUR CALL HOLLY, SCOTT C GAME WARDEN ON 24-HOUR CALL HOLLY, SCOTT C GAME WARDEN ON 24-HOUR CALL HOLMES, HEWITT S GAME WARDEN ON 24-HOUR CALL HOPKINS, DAVID L GAME WARDEN ON 24-HOUR CALL HOPKINS, DAVID L GAME WARDEN ON 24-HOUR CALL HORNE, JUSTIN LEE PROBATIONARY GAME WARDEN ON 24-HOUR CALL HORNOSBY, KIRK M GAME WARDEN ON 24-HOUR CALL HORTON, CODY W MAINTENANCE SPECIALIST V ON 24-HOUR CALL HOWARD, GARRISON J GAME WARDEN ON 24-HOUR CALL HUEBNER, JASON T MAJOR, GAME WARDEN ON 24-HOUR CALL HUGGINS, DOUG MAJOR, STATE PARK POLICE ON 24-HOUR CALL HUMMERT, MICHAEL OFFICER, STATE PARK POLICE ON 24-HOUR CALL HUNT, CLINT L CAPTAIN, GAME WARDEN ON 24-HOUR CALL HUNTER, RYAN SERGEANT, STATE PARK POLICE ON 24-HOUR CALL HURTER, RYAN SERGEANT, STATE PARK POLI			
HILL, JAMIE L GAME WARDEN ON 24-HOUR CALL HILL, JEFFREY W GAME WARDEN ON 24-HOUR CALL HILL, MATTHEW W GAME WARDEN ON 24-HOUR CALL HOLLY, SCOTT C GAME WARDEN ON 24-HOUR CALL HOLLY, SCOTT C GAME WARDEN ON 24-HOUR CALL HOLLY, SCOTT C GAME WARDEN ON 24-HOUR CALL HOMES, HEWITT S GAME WARDEN ON 24-HOUR CALL HOPKINS, DAVID L GAME WARDEN ON 24-HOUR CALL HOPKINS, DAVID L GAME WARDEN ON 24-HOUR CALL HORNE, JUSTIN LEE PROBATIONARY GAME WARDEN ON 24-HOUR CALL HORNSBY, KIRK M GAME WARDEN ON 24-HOUR CALL HORNOSS, SHANE M GAME WARDEN ON 24-HOUR CALL HORTON, CODY W MAINTENANCE SPECIALIST V ON 24-HOUR CALL HOWARD, GARRISON J GAME WARDEN ON 24-HOUR CALL HUEBNER, JASON T MAJOR, GAME WARDEN ON 24-HOUR CALL HUGGINS, DOUG MAJOR, STATE PARK POLICE ON 24-HOUR CALL HUGHES, MICHAEL OFFICER, STATE PARK POLICE ON 24-HOUR CALL HUMMERT, MICHAEL S GAME WARDEN ON 24-HOUR CALL HUMMERT, MICHAEL S GAME WARDEN ON 24-HOUR CALL HUNT, CLINT L CAPTAIN, GAME WARDEN ON 24-HOUR CALL HUNT, CLINT L CAPTAIN, GAME WARDEN ON 24-HOUR CALL HUNT, CRINT L CAPTAIN, GAME WARDEN ON 24-HOUR CALL HUNTER, RYAN S GAME WARDEN ON 24-HOUR CALL IDEN, DEREK L GAME WARDEN ON 24-HOUR CALL ILES, LAUREN M ON 24-HOUR CALL	,		
HILL, JEFFREY W GAME WARDEN ON 24-HOUR CALL HILL, MATTHEW W GAME WARDEN ON 24-HOUR CALL HOLLY, SCOTT C GAME WARDEN ON 24-HOUR CALL HOLMES, HEWITT S GAME WARDEN ON 24-HOUR CALL HOOD, EDDIE R GAME WARDEN ON 24-HOUR CALL HOPKINS, DAVID L GAME WARDEN ON 24-HOUR CALL HOPKINS, DAVID L GAME WARDEN ON 24-HOUR CALL HORNE, JUSTIN LEE PROBATIONARY GAME WARDEN ON 24-HOUR CALL HORNSBY, KIRK M GAME WARDEN ON 24-HOUR CALL HORNOCKS, SHANE M GAME WARDEN ON 24-HOUR CALL HORTON, CODY W MAINTENANCE SPECIALIST V ON 24-HOUR CALL HOWARD, GARRISON J GAME WARDEN ON 24-HOUR CALL HUEBNER, JASON T MAJOR, GAME WARDEN ON 24-HOUR CALL HUGGINS, DOUG MAJOR, STATE PARK POLICE ON 24-HOUR CALL HUGHES, MICHAEL OFFICER, STATE PARK POLICE ON 24-HOUR CALL HUMMERT, MICHAEL S GAME WARDEN ON 24-HOUR CALL HUMMERT, MICHAEL S GAME WARDEN ON 24-HOUR CALL HUMMERT, MICHAEL S GAME WARDEN ON 24-HOUR CALL HUNTER, RYAN SERGEANT, STATE PARK POLICE ON 24-HOUR CALL HUNTER, RYAN SERGEANT, STATE PARK POLICE ON 24-HOUR CALL HUNTER, RYAN SERGEANT, STATE PARK POLICE ON 24-HOUR CALL HUNTER, RYAN S GAME WARDEN ON 24-HOUR CALL HUNTER, RYAN GAME WARDEN ON 24-HOUR CALL HUSE, LAUREN M GAME WARDEN ON 24-HOUR CALL HLES, LAUREN M GAME WARDEN ON 24-HOUR CALL			
HILL, MATTHEW W GAME WARDEN ON 24-HOUR CALL HOLLY, SCOTT C GAME WARDEN ON 24-HOUR CALL HOLMES, HEWITT S GAME WARDEN ON 24-HOUR CALL HOOD, EDDIE R GAME WARDEN ON 24-HOUR CALL HOPKINS, DAVID L GAME WARDEN ON 24-HOUR CALL HOPKINS, DAVID L GAME WARDEN ON 24-HOUR CALL HORNE, JUSTIN LEE PROBATIONARY GAME WARDEN ON 24-HOUR CALL HORNSBY, KIRK M GAME WARDEN ON 24-HOUR CALL HORNOSEY, KIRK M GAME WARDEN ON 24-HOUR CALL HORTON, CODY W MAINTENANCE SPECIALIST V ON 24-HOUR CALL HOWARD, GARRISON J GAME WARDEN ON 24-HOUR CALL HUEBNER, JASON T MAJOR, GAME WARDEN ON 24-HOUR CALL HUGGINS, DOUG MAJOR, STATE PARK POLICE ON 24-HOUR CALL HUMMERT, MICHAEL OFFICER, STATE PARK POLICE ON 24-HOUR CALL HUMMERT, MICHAEL GAME WARDEN ON 24-HOUR CALL HUNT, CLINT L CAPTAIN, GAME WARDEN ON 24-HOUR CALL HUNTER, RYAN SERGEANT, STATE PARK POLICE ON 24-HOUR CALL HUNTER, RYAN SERGEANT, STATE PARK POLICE ON 24-HOUR CALL HUNTER, RYAN SERGEANT, STATE PARK POLICE ON 24-HOUR CALL HUNTER, RYAN SERGEANT, STATE PARK POLICE ON 24-HOUR CALL HUNTER, RYAN SERGEANT, STATE PARK POLICE ON 24-HOUR CALL HUNTER, RYAN SERGEANT, STATE PARK POLICE ON 24-HOUR CALL HUNTER, RYAN SERGEANT, STATE PARK POLICE ON 24-HOUR CALL HUNTER, RYAN SERGEANT, STATE PARK POLICE ON 24-HOUR CALL HUNTER, RYAN SERGEANT, STATE PARK POLICE ON 24-HOUR CALL HUNTER, RYAN SERGEANT, STATE PARK POLICE ON 24-HOUR CALL HUNTER, RYAN SERGEANT, STATE PARK POLICE ON 24-HOUR CALL HUNTER, RYAN SERGEANT, STATE PARK POLICE ON 24-HOUR CALL HUNTER, RYAN GAME WARDEN ON 24-HOUR CALL HUSE, LAUREN M GAME WARDEN ON 24-HOUR CALL HUSE, ROYCE G			
HOLLY, SCOTT C GAME WARDEN ON 24-HOUR CALL HOLMES, HEWITT S GAME WARDEN ON 24-HOUR CALL HOOD, EDDIE R GAME WARDEN ON 24-HOUR CALL HOPKINS, DAVID L GAME WARDEN ON 24-HOUR CALL HORNE, JUSTIN LEE PROBATIONARY GAME WARDEN ON 24-HOUR CALL HORNSBY, KIRK M GAME WARDEN ON 24-HOUR CALL HORROCKS, SHANE M GAME WARDEN ON 24-HOUR CALL HORTON, CODY W MAINTENANCE SPECIALIST V ON 24-HOUR CALL HOWARD, GARRISON J GAME WARDEN ON 24-HOUR CALL HUEBNER, JASON T MAJOR, GAME WARDEN ON 24-HOUR CALL HUGGINS, DOUG MAJOR, STATE PARK POLICE ON 24-HOUR CALL HUMMERT, MICHAEL OFFICER, STATE PARK POLICE ON 24-HOUR CALL HUMMERT, MICHAELS GAME WARDEN ON 24-HOUR CALL HUNT, CLINT L CAPTAIN, GAME WARDEN ON 24-HOUR CALL HUNTER, RYAN SERGEANT, STATE PARK POLICE ON 24-HOUR CALL HUNTER, RYAN SERGEANT, STATE PARK POLICE ON 24-HOUR CALL HUNTER, RYAN SERGEANT, STATE PARK POLICE ON 24-HOUR CALL HUNTER, RYAN S GAME WARDEN ON 24-HOUR CALL HUSE, LAUREN M GAME WARDEN ON 24-HOUR CALL HUSE, LAUREN M GAME WARDEN ON 24-HOUR CALL HUSE, ROYCE G GAME WARDEN			
HOLMES, HEWITT S GAME WARDEN ON 24-HOUR CALL HOOD, EDDIE R GAME WARDEN ON 24-HOUR CALL HOPKINS, DAVID L GAME WARDEN ON 24-HOUR CALL HORNE, JUSTIN LEE PROBATIONARY GAME WARDEN ON 24-HOUR CALL HORNSBY, KIRK M GAME WARDEN ON 24-HOUR CALL HORROCKS, SHANE M GAME WARDEN ON 24-HOUR CALL HORTON, CODY W MAINTENANCE SPECIALIST V ON 24-HOUR CALL HOWARD, GARRISON J GAME WARDEN ON 24-HOUR CALL HUBBNER, JASON T MAJOR, GAME WARDEN ON 24-HOUR CALL HUGGINS, DOUG MAJOR, STATE PARK POLICE ON 24-HOUR CALL HUMMERT, MICHAEL OFFICER, STATE PARK POLICE ON 24-HOUR CALL HUMMERT, MICHAELS GAME WARDEN ON 24-HOUR CALL HUNT, CLINT L CAPTAIN, GAME WARDEN ON 24-HOUR CALL HUNTER, RYAN SERGEANT, STATE PARK POLICE ON 24-HOUR CALL HUNTER, RYAN SERGEANT, STATE PARK POLICE ON 24-HOUR CALL HUNTER, RYAN SERGEANT, STATE PARK POLICE ON 24-HOUR CALL HUNTER, RYAN SERGEANT, STATE PARK POLICE ON 24-HOUR CALL HUNTER, RYAN SERGEANT, STATE PARK POLICE ON 24-HOUR CALL HUNTER, RYAN SERGEANT, STATE PARK POLICE ON 24-HOUR CALL HUNTER, RYAN SGAME WARDEN ON 24-HOUR CALL HUSE, LAUREN M GAME WARDEN ON 24-HOUR CALL HUSE, LAUREN M GAME WARDEN ON 24-HOUR CALL HUSE, LAUREN M ON 24-HOUR CALL HUSE, ROYCE G GAME WARDEN	· · · · · · · · · · · · · · · · · · ·		
HOOD, EDDIE R GAME WARDEN ON 24-HOUR CALL HOPKINS, DAVID L GAME WARDEN ON 24-HOUR CALL HORNE, JUSTIN LEE PROBATIONARY GAME WARDEN ON 24-HOUR CALL HORNSBY, KIRK M GAME WARDEN ON 24-HOUR CALL HORROCKS, SHANE M GAME WARDEN ON 24-HOUR CALL HORTON, CODY W MAINTENANCE SPECIALIST V ON 24-HOUR CALL HOWARD, GARRISON J GAME WARDEN ON 24-HOUR CALL HUEBNER, JASON T MAJOR, GAME WARDEN ON 24-HOUR CALL HUGGINS, DOUG MAJOR, STATE PARK POLICE ON 24-HOUR CALL HUMMERT, MICHAEL OFFICER, STATE PARK POLICE ON 24-HOUR CALL HUMMERT, MICHAEL S GAME WARDEN ON 24-HOUR CALL HUNT, CLINT L CAPTAIN, GAME WARDEN ON 24-HOUR CALL HUNTER, RYAN SERGEANT, STATE PARK POLICE ON 24-HOUR CALL HUNTER, RYAN SERGEANT, STATE PARK POLICE ON 24-HOUR CALL HUNTER, RYAN S GAME WARDEN ON 24-HOUR CALL HUSE, LAUREN M GAME WARDEN ON 24-HOUR CALL HLES, LAUREN M GAME WARDEN ON 24-HOUR CALL HLSE, ROYCE G GAME WARDEN			
HOPKINS, DAVID L GAME WARDEN ON 24-HOUR CALL HORNE, JUSTIN LEE PROBATIONARY GAME WARDEN ON 24-HOUR CALL HORNSBY, KIRK M GAME WARDEN ON 24-HOUR CALL HORROCKS, SHANE M GAME WARDEN ON 24-HOUR CALL HORTON, CODY W MAINTENANCE SPECIALIST V ON 24-HOUR CALL HOWARD, GARRISON J GAME WARDEN ON 24-HOUR CALL HUEBNER, JASON T MAJOR, GAME WARDEN ON 24-HOUR CALL HUGGINS, DOUG MAJOR, STATE PARK POLICE ON 24-HOUR CALL HUMMERT, MICHAEL OFFICER, STATE PARK POLICE ON 24-HOUR CALL HUMMERT, MICHAELS GAME WARDEN ON 24-HOUR CALL HUNT, CLINT L CAPTAIN, GAME WARDEN ON 24-HOUR CALL HUNTER, RYAN SERGEANT, STATE PARK POLICE ON 24-HOUR CALL HUNTER, RYAN SERGEANT, STATE PARK POLICE ON 24-HOUR CALL HUNTER, RYAN SERGEANT, STATE PARK POLICE ON 24-HOUR CALL HUNTER, RYAN GAME WARDEN ON 24-HOUR CALL HUNTER, RYAN GAME WARDEN ON 24-HOUR CALL HUNTER, RYAN GAME WARDEN ON 24-HOUR CALL HUSE, LAUREN M GAME WARDEN ON 24-HOUR CALL HLES, LAUREN M GAME WARDEN ON 24-HOUR CALL HLSE, ROYCE G GAME WARDEN ON 24-HOUR CALL			
HORNE, JUSTIN LEE PROBATIONARY GAME WARDEN ON 24-HOUR CALL HORNSBY, KIRK M GAME WARDEN ON 24-HOUR CALL HORROCKS, SHANE M GAME WARDEN ON 24-HOUR CALL HORTON, CODY W MAINTENANCE SPECIALIST V ON 24-HOUR CALL HOWARD, GARRISON J GAME WARDEN ON 24-HOUR CALL HUBNER, JASON T MAJOR, GAME WARDEN ON 24-HOUR CALL HUGGINS, DOUG MAJOR, STATE PARK POLICE ON 24-HOUR CALL HUMBER, MICHAEL OFFICER, STATE PARK POLICE ON 24-HOUR CALL HUMMERT, MICHAEL S GAME WARDEN ON 24-HOUR CALL HUNT, CLINT L CAPTAIN, GAME WARDEN ON 24-HOUR CALL HUNTER, RYAN SERGEANT, STATE PARK POLICE ON 24-HOUR CALL HUNTER, RYAN SERGEANT, STATE PARK POLICE ON 24-HOUR CALL HUNTER, RYAN SERGEANT, STATE PARK POLICE ON 24-HOUR CALL HUNTER, RYAN GAME WARDEN ON 24-HOUR CALL IDEN, DEREK L GAME WARDEN ON 24-HOUR CALL ILES, LAUREN M GAME WARDEN ON 24-HOUR CALL ILSE, ROYCE G GAME WARDEN ON 24-HOUR CALL ILSE, ROYCE G			
HORNSBY, KIRK M GAME WARDEN ON 24-HOUR CALL HORROCKS, SHANE M GAME WARDEN ON 24-HOUR CALL HORTON, CODY W MAINTENANCE SPECIALIST V ON 24-HOUR CALL HOWARD, GARRISON J GAME WARDEN ON 24-HOUR CALL HUBNER, JASON T MAJOR, GAME WARDEN ON 24-HOUR CALL HUGGINS, DOUG MAJOR, STATE PARK POLICE ON 24-HOUR CALL HUGHES, MICHAEL OFFICER, STATE PARK POLICE ON 24-HOUR CALL HUMMERT, MICHAEL S GAME WARDEN ON 24-HOUR CALL HUNT, CLINT L CAPTAIN, GAME WARDEN ON 24-HOUR CALL HUNTER, RYAN SERGEANT, STATE PARK POLICE ON 24-HOUR CALL HUNTER, RYAN SERGEANT, STATE PARK POLICE ON 24-HOUR CALL HUNTER, RYAN GAME WARDEN ON 24-HOUR CALL HUNTER, RYAN GAME WARDEN ON 24-HOUR CALL IDEN, DEREK L GAME WARDEN ON 24-HOUR CALL ILES, LAUREN M GAME WARDEN ON 24-HOUR CALL ILSE, ROYCE G GAME WARDEN			
HORROCKS, SHANE M GAME WARDEN ON 24-HOUR CALL HORTON, CODY W MAINTENANCE SPECIALIST V ON 24-HOUR CALL HOWARD, GARRISON J GAME WARDEN ON 24-HOUR CALL HUBNER, JASON T MAJOR, GAME WARDEN ON 24-HOUR CALL HUGGINS, DOUG MAJOR, STATE PARK POLICE ON 24-HOUR CALL HUGHES, MICHAEL OFFICER, STATE PARK POLICE ON 24-HOUR CALL HUMMERT, MICHAEL S GAME WARDEN ON 24-HOUR CALL HUNT, CLINT L CAPTAIN, GAME WARDEN ON 24-HOUR CALL HUNTER, RYAN SERGEANT, STATE PARK POLICE ON 24-HOUR CALL HUNTER, RYAN SERGEANT, STATE PARK POLICE ON 24-HOUR CALL HUNTER, RYAN GAME WARDEN ON 24-HOUR CALL IDEN, DEREK L GAME WARDEN ON 24-HOUR CALL ILES, LAUREN M GAME WARDEN ON 24-HOUR CALL ILES, ROYCE G GAME WARDEN ON 24-HOUR CALL			
HORTON, CODY W MAINTENANCE SPECIALIST V ON 24-HOUR CALL HOWARD, GARRISON J GAME WARDEN ON 24-HOUR CALL HUEBNER, JASON T MAJOR, GAME WARDEN ON 24-HOUR CALL HUGGINS, DOUG MAJOR, STATE PARK POLICE ON 24-HOUR CALL HUGHES, MICHAEL OFFICER, STATE PARK POLICE ON 24-HOUR CALL HUMMERT, MICHAEL S GAME WARDEN ON 24-HOUR CALL HUNT, CLINT L CAPTAIN, GAME WARDEN ON 24-HOUR CALL HUNTER, RYAN SERGEANT, STATE PARK POLICE ON 24-HOUR CALL HUNTER, RYAN S GAME WARDEN ON 24-HOUR CALL HUNTER, RYAN S GAME WARDEN ON 24-HOUR CALL IDEN, DEREK L GAME WARDEN ON 24-HOUR CALL ILES, LAUREN M GAME WARDEN ON 24-HOUR CALL ILSE, ROYCE G GAME WARDEN ON 24-HOUR CALL	,		
HOWARD, GARRISON J GAME WARDEN ON 24-HOUR CALL HUBNER, JASON T MAJOR, GAME WARDEN ON 24-HOUR CALL HUGGINS, DOUG MAJOR, STATE PARK POLICE ON 24-HOUR CALL HUGHES, MICHAEL OFFICER, STATE PARK POLICE ON 24-HOUR CALL HUMMERT, MICHAEL S GAME WARDEN ON 24-HOUR CALL HUNT, CLINT L CAPTAIN, GAME WARDEN ON 24-HOUR CALL HUNTER, RYAN SERGEANT, STATE PARK POLICE ON 24-HOUR CALL HUNTER, RYAN GAME WARDEN ON 24-HOUR CALL HUNTER, RYAN GAME WARDEN ON 24-HOUR CALL IDEN, DEREK L GAME WARDEN ON 24-HOUR CALL ILES, LAUREN M GAME WARDEN ON 24-HOUR CALL ILSE, ROYCE G GAME WARDEN ON 24-HOUR CALL			
HUEBNER, JASON T MAJOR, GAME WARDEN ON 24-HOUR CALL HUGGINS, DOUG MAJOR, STATE PARK POLICE ON 24-HOUR CALL HUGHES, MICHAEL OFFICER, STATE PARK POLICE ON 24-HOUR CALL HUMMERT, MICHAEL S GAME WARDEN ON 24-HOUR CALL HUNT, CLINT L CAPTAIN, GAME WARDEN ON 24-HOUR CALL HUNTER, RYAN SERGEANT, STATE PARK POLICE ON 24-HOUR CALL HUNTER, RYAN S GAME WARDEN ON 24-HOUR CALL IDEN, DEREK L GAME WARDEN ON 24-HOUR CALL ILES, LAUREN M GAME WARDEN ON 24-HOUR CALL ILSE, ROYCE G GAME WARDEN ON 24-HOUR CALL			
HUGGINS, DOUG MAJOR, STATE PARK POLICE ON 24-HOUR CALL HUGHES, MICHAEL OFFICER, STATE PARK POLICE ON 24-HOUR CALL HUMMERT, MICHAEL S GAME WARDEN ON 24-HOUR CALL HUNT, CLINT L CAPTAIN, GAME WARDEN ON 24-HOUR CALL HUNTER, RYAN SERGEANT, STATE PARK POLICE ON 24-HOUR CALL HUNTER, RYAN S GAME WARDEN ON 24-HOUR CALL IDEN, DEREK L GAME WARDEN ON 24-HOUR CALL ILES, LAUREN M GAME WARDEN ON 24-HOUR CALL ILSE, ROYCE G GAME WARDEN ON 24-HOUR CALL			
HUGHES, MICHAEL OFFICER, STATE PARK POLICE ON 24-HOUR CALL HUMMERT, MICHAEL S GAME WARDEN ON 24-HOUR CALL HUNT, CLINT L CAPTAIN, GAME WARDEN ON 24-HOUR CALL HUNTER, RYAN SERGEANT, STATE PARK POLICE ON 24-HOUR CALL HUNTER, RYAN S GAME WARDEN ON 24-HOUR CALL IDEN, DEREK L GAME WARDEN ON 24-HOUR CALL ILES, LAUREN M GAME WARDEN ON 24-HOUR CALL ILSE, ROYCE G GAME WARDEN ON 24-HOUR CALL			
HUMMERT, MICHAEL S GAME WARDEN ON 24-HOUR CALL HUNT, CLINT L CAPTAIN, GAME WARDEN ON 24-HOUR CALL HUNTER, RYAN SERGEANT, STATE PARK POLICE ON 24-HOUR CALL HUNTER, RYAN S GAME WARDEN ON 24-HOUR CALL IDEN, DEREK L GAME WARDEN ON 24-HOUR CALL ILES, LAUREN M GAME WARDEN ON 24-HOUR CALL ILSE, ROYCE G GAME WARDEN ON 24-HOUR CALL	,		
HUNT, CLINT L CAPTAIN, GAME WARDEN ON 24-HOUR CALL HUNTER, RYAN SERGEANT, STATE PARK POLICE ON 24-HOUR CALL HUNTER, RYAN S GAME WARDEN ON 24-HOUR CALL IDEN, DEREK L GAME WARDEN ON 24-HOUR CALL ILES, LAUREN M GAME WARDEN ON 24-HOUR CALL ILSE, ROYCE G GAME WARDEN ON 24-HOUR CALL		,	
HUNTER, RYAN SERGEANT, STATE PARK POLICE ON 24-HOUR CALL HUNTER, RYAN S GAME WARDEN ON 24-HOUR CALL IDEN, DEREK L GAME WARDEN ON 24-HOUR CALL ILES, LAUREN M GAME WARDEN ON 24-HOUR CALL ILSE, ROYCE G GAME WARDEN ON 24-HOUR CALL			
HUNTER, RYAN S GAME WARDEN ON 24-HOUR CALL IDEN, DEREK L GAME WARDEN ON 24-HOUR CALL ILES, LAUREN M GAME WARDEN ON 24-HOUR CALL ILSE, ROYCE G GAME WARDEN ON 24-HOUR CALL			
IDEN, DEREK LGAME WARDENON 24-HOUR CALLILES, LAUREN MGAME WARDENON 24-HOUR CALLILSE, ROYCE GGAME WARDENON 24-HOUR CALL	·	·	
ILES, LAUREN M GAME WARDEN ON 24-HOUR CALL ILSE, ROYCE G GAME WARDEN ON 24-HOUR CALL			
ILSE, ROYCE G GAME WARDEN ON 24-HOUR CALL			
INGRAM STEPHEN IGAME WARDEN ION 24-HOUR CALL			
	INGRAM, STEPHEN	GAME WARDEN	ON 24-HOUR CALL
INMAN, MORGAN R GAME WARDEN ON 24-HOUR CALL			
ISAACS, KENNETH D GAME WARDEN ON 24-HOUR CALL	,		
JACKSON II, ANTONE GAME WARDEN ON 24-HOUR CALL		GAME WARDEN	ON 24-HOUR CALL
JACKSON, JUSTIN W GAME WARDEN ON 24-HOUR CALL	JACKSON, JUSTIN W	GAME WARDEN	ON 24-HOUR CALL
JAMES, ADAM SERGEANT, STATE PARK POLICE ON 24-HOUR CALL		SERGEANT, STATE PARK POLICE	ON 24-HOUR CALL
JANSKY, DUSTYN R GAME WARDEN ON 24-HOUR CALL	JANSKY, DUSTYN R	GAME WARDEN	ON 24-HOUR CALL
JANSSEN, DAVID P GAME WARDEN ON 24-HOUR CALL		GAME WARDEN	ON 24-HOUR CALL
JARAMILLO, MICHAEL RAY GAME WARDEN ON 24-HOUR CALL	JARAMILLO, MICHAEL RAY	GAME WARDEN	ON 24-HOUR CALL
JENKINS, BENJAMIN N GAME WARDEN ON 24-HOUR CALL	JENKINS, BENJAMIN N	GAME WARDEN	ON 24-HOUR CALL

Texas Parks and Wildlife Department (802) Schedule of State-Owned or Leased Vehicles Used by State Employees (Continued)

For the fiscal year ended August 31, 2022

The individuals listed below as	a required to drive stat	a vehicles to or from wo	ork to ensure that vital a	gency functions are performed.

IEVIKINO KIDIK O	LOAME WARREN	TON OA HOUD OALL
JENKINS, KIRK C	GAME WARDEN	ON 24-HOUR CALL
JENNINGS, SCOTT E	GAME WARDEN	ON 24-HOUR CALL
JERRETT, TANNER	OFFICER, STATE PARK POLICE	ON 24-HOUR CALL
JOHNSON JR, TOMMY R	GAME WARDEN	ON 24-HOUR CALL
JOHNSON, DAVID E	GAME WARDEN	ON 24-HOUR CALL
JOHNSON, ERICA	LIEUTENANT, STATE PARK POLICE	ON 24-HOUR CALL
JOHNSON, GREGG C	GAME WARDEN	ON 24-HOUR CALL
JOHNSON, LERRIN A	GAME WARDEN	ON 24-HOUR CALL
JOHNSON, MASON DOUGLAS	PROBATIONARY GAME WARDEN	ON 24-HOUR CALL
JOHNSON, RYAN A	GAME WARDEN	ON 24-HOUR CALL
JOHNSON, RYAN L	GAME WARDEN	ON 24-HOUR CALL
JONES JR, ARLEN AUBREY	GAME WARDEN	ON 24-HOUR CALL
JONES JR, JOHNNY G	GAME WARDEN	ON 24-HOUR CALL
JONES, CHAD N	DIRECTOR VI	ON 24-HOUR CALL
JONES, CODY J	ASSISTANT COMMANDER, GAME WARDEN	ON 24-HOUR CALL
JONES, JASON B	LIEUTENANT, GAME WARDEN	ON 24-HOUR CALL
JURK, SCOTT A	CAPTAIN, GAME WARDEN	ON 24-HOUR CALL
KANA, ROBERT P	GAME WARDEN	ON 24-HOUR CALL
KAUITZSCH, SHELDON	OFFICER, STATE PARK POLICE	ON 24-HOUR CALL
KELLEY, KURT D	GAME WARDEN	ON 24-HOUR CALL
KELLNER, RACHEL D	LIEUTENANT, GAME WARDEN	ON 24-HOUR CALL
KESSEL, DANIEL S	GAME WARDEN	ON 24-HOUR CALL
KESSLER, DANIEL J	GAME WARDEN	ON 24-HOUR CALL
KEY, RICHARD M	GAME WARDEN	ON 24-HOUR CALL
KIDDER, CHELSEY A	GAME WARDEN	ON 24-HOUR CALL
KIEL. MATTHEW S	GAME WARDEN	ON 24-HOUR CALL
KILPATRICK, MATTHEW	LIEUTENANT, STATE PARK POLICE	ON 24-HOUR CALL
KILTY, JAMES R	GAME WARDEN	ON 24-HOUR CALL
KING, ANTHONY W	GAME WARDEN	ON 24-HOUR CALL
KING, STORMY P	ASSISTANT COMMANDER, GAME WARDEN	ON 24-HOUR CALL
KING, TIM	OFFICER, STATE PARK POLICE	ON 24-HOUR CALL
KIRKPATRICK, JAMES S	GAME WARDEN	ON 24-HOUR CALL
KLEMAN, PRESTON J	GAME WARDEN	ON 24-HOUR CALL
KOCIAN, JON A	GAME WARDEN	ON 24-HOUR CALL
KOCUREK, NEAL	SERGEANT, STATE PARK POLICE	ON 24-HOUR CALL
KOENIG, AARON C	GAME WARDEN	ON 24-HOUR CALL
KOENIG, JOSHUA J	CAPTAIN, GAME WARDEN	ON 24-HOUR CALL
KOHLEFFEL, JOHN C	GAME WARDEN	ON 24-HOUR CALL
KORNELIS, WILLIAM M	GAME WARDEN	ON 24-HOUR CALL
·	GAME WARDEN	ON 24-HOUR CALL
KRAM, TREY W KUENSTLER, LEONARD		ON 24-HOUR CALL
	SERGEANT, STATE PARK POLICE	
LANGFORD, RONALD D	GAME WARDEN	ON 24-HOUR CALL
LASITER, CHRISTOPHER D	GAME WARDEN	ON 24-HOUR CALL
LEDOUX, PHILLIP A	GAME WARDEN	ON 24-HOUR CALL
LEHR III, EDWARD C	GAME WARDEN	ON 24-HOUR CALL
LEONARD, NICOLE	GAME WARDEN	ON 24-HOUR CALL
LEVY, CODY DOUGLAS	PROBATIONARY GAME WARDEN	ON 24-HOUR CALL
LEWIS, JARED C	GAME WARDEN	ON 24-HOUR CALL
LEWIS, MICHAEL S	GAME WARDEN	ON 24-HOUR CALL
LILLIBRIDGE, BRIAN	OFFICER, STATE PARK POLICE	ON 24-HOUR CALL
LINDLEY, LANCE A	GAME WARDEN	ON 24-HOUR CALL
LINDSEY, JAMES D	ASSISTANT COMMANDER, GAME WARDEN	ON 24-HOUR CALL
LINDSEY, JEREMY T	GAME WARDEN	ON 24-HOUR CALL
LONG, TODD G	GAME WARDEN	ON 24-HOUR CALL
LOPEZ, DERRICK	GAME WARDEN	ON 24-HOUR CALL
LOUDERMILK, LACY L	CAPTAIN, GAME WARDEN	ON 24-HOUR CALL

Texas Parks and Wildlife Department (802) Schedule of State-Owned or Leased Vehicles Used by State Employees (Continued)

For the fiscal year ended August 31, 2022

LOWE MARQUO	CAME WARREN	TON OF HOUR ON I
LOWE, MARCUS L	GAME WARDEN	ON 24-HOUR CALL
LUCIO, BILLY J	CAPTAIN, GAME WARDEN	ON 24-HOUR CALL
MALDONADO III, CARLOS H	GAME WARDEN	ON 24-HOUR CALL
MALONE, JESSICA	OFFICER, STATE PARK POLICE	ON 24-HOUR CALL
MALONEY, MATTHEW P	GAME WARDEN	ON 24-HOUR CALL
MANN, ROBERT A	GAME WARDEN	ON 24-HOUR CALL
MARBACH, KALLY M	GAME WARDEN	ON 24-HOUR CALL
MARBURGER, TAYLOR	OFFICER, STATE PARK POLICE	ON 24-HOUR CALL
MARKER, TRENT WILLIAM	GAME WARDEN	ON 24-HOUR CALL
MARTIN, GRANT	OFFICER, STATE PARK POLICE	ON 24-HOUR CALL
MARTIN, ZACHARY D	GAME WARDEN	ON 24-HOUR CALL
MARTINEZ, ROGELIO R	GAME WARDEN	ON 24-HOUR CALL
MASUR, MICHAEL WES	CHIEF OF STATE PARK POLICE	ON 24-HOUR CALL
MATHIAS, VINICIUS TONANI	PROBATIONARY GAME WARDEN	ON 24-HOUR CALL
MATHIS, RONALD B	GAME WARDEN	ON 24-HOUR CALL
MAUPPIN JR., CHARLES DOMINICA	GAME WARDEN	ON 24-HOUR CALL
MAY, LANCE R	CAPTAIN, GAME WARDEN	ON 24-HOUR CALL
MAY, RICKY G	LIEUTENANT, GAME WARDEN	ON 24-HOUR CALL
MCANINCH, CHASE M	LIEUTENANT, GAME WARDEN	ON 24-HOUR CALL
MCCAIN, PAIGE N	PROBATIONARY GAME WARDEN	ON 24-HOUR CALL
MCCALL, MICHAEL B	SERGEANT, GAME WARDEN	ON 24-HOUR CALL
MCCLELLAN, BARKLEY	PROBATIONARY GAME WARDEN	ON 24-HOUR CALL
MCCRARY, JOSHUA R	GAME WARDEN	ON 24-HOUR CALL
MCCUISTION, ROBERT W	GAME WARDEN	ON 24-HOUR CALL
MCFALL, JOHN CLANCY	PROBATIONARY GAME WARDEN	ON 24-HOUR CALL
MCGARRY, MARC	OFFICER, STATE PARK POLICE	ON 24-HOUR CALL
MCGEE, RANDOLPH C	GAME WARDEN	ON 24-HOUR CALL
MCGEHEE, ZANE	OFFICER, STATE PARK POLICE	ON 24-HOUR CALL
MCGINLEY, RYAN P	GAME WARDEN	ON 24-HOUR CALL
MCINTOSH, DAVID S	CHAPLAIN III	ON 24-HOUR CALL
MCKINNEY, CHAD ALLAN	PROBATIONARY GAME WARDEN	ON 24-HOUR CALL
MCMAHEN, JACOB H	GAME WARDEN	ON 24-HOUR CALL
MCMAHEN, JOE D	GAME WARDEN	ON 24-HOUR CALL
MCMILLEN, DAVID P	GAME WARDEN	ON 24-HOUR CALL
MCMULLEN, ABBY	OFFICER, STATE PARK POLICE	ON 24-HOUR CALL
MEINKOWSKY, BRANNON N	GAME WARDEN	ON 24-HOUR CALL
MELONI, BRAD A	GAME WARDEN	ON 24-HOUR CALL
MEREZ, NATALI	GAME WARDEN	ON 24-HOUR CALL
MEYER, ANDREW J	GAME WARDEN	ON 24-HOUR CALL
MEYER, HUNTER FORREST	PROBATIONARY GAME WARDEN	ON 24-HOUR CALL
MICHAEL, JAMES G	GAME WARDEN	ON 24-HOUR CALL
MILLER JR, GARY R	GAME WARDEN	ON 24-HOUR CALL
MILLER, ANGELINE M	GAME WARDEN	ON 24-HOUR CALL
MILLER, DEDRICK	OFFICER, STATE PARK POLICE	ON 24-HOUR CALL
MILLOWAY, RAYNOR A	GAME WARDEN	ON 24-HOUR CALL
MINTER, ERIC	OFFICER, STATE PARK POLICE	ON 24-HOUR CALL
MITCHELL, KEVIN T	GAME WARDEN	ON 24-HOUR CALL
MITCHELL, MALLORY	GAME WARDEN	ON 24-HOUR CALL
MITCHELL, ROBERT LEE	LIEUTENANT, GAME WARDEN	ON 24-HOUR CALL
MODGLING, DAVID	OFFICER, STATE PARK POLICE	ON 24-HOUR CALL
MODGLING, TREYSON	OFFICER, STATE PARK POLICE	ON 24-HOUR CALL
MOERBE, ZACHARY D	GAME WARDEN	ON 24-HOUR CALL
MOORE, CHAD E	GAME WARDEN	ON 24-HOUR CALL
MOORE, GRANT W	GAME WARDEN	ON 24-HOUR CALL
MOORE, JOHN	CAPTAIN, STATE PARK POLICE	ON 24-HOUR CALL
MOORE, KEEGAN E	GAME WARDEN	ON 24-HOUR CALL
	J	SIT ET TIO SIT OF LEE

Texas Parks and Wildlife Department (802) Schedule of State-Owned or Leased Vehicles Used by State Employees (Continued)

For the fiscal year ended August 31, 2022

MORENO, GIOVANNI	PROBATIONARY GAME WARDEN	ON 24-HOUR CALL
MORRISON, LEE E	GAME WARDEN	ON 24-HOUR CALL
MORT, JACOB R	GAME WARDEN	ON 24-HOUR CALL
MOSLEY, BRANDON G	GAME WARDEN	ON 24-HOUR CALL
MULLINS, RANDALL T	GAME WARDEN	ON 24-HOUR CALL
MURDEN, RUSSELL A	SERGEANT, GAME WARDEN	ON 24-HOUR CALL
MURPHY, JONATHAN	OFFICER, STATE PARK POLICE	ON 24-HOUR CALL
MURR, THOMAS M	GAME WARDEN	ON 24-HOUR CALL
MURRAY II, DAVID A	MAJOR, GAME WARDEN	ON 24-HOUR CALL
MURRAY, CHRISTIAN T	LIEUTENANT, GAME WARDEN	ON 24-HOUR CALL
MYERS, ELIZABETH A	GAME WARDEN	ON 24-HOUR CALL
NALLS, DEREK A	GAME WARDEN	ON 24-HOUR CALL
NAVARRO, ADRIAN J	PROBATIONARY GAME WARDEN	ON 24-HOUR CALL
NAVARRO, HANNAH F	GAME WARDEN	ON 24-HOUR CALL
NEAL, AUSTIN TRAVIS	PROBATIONARY GAME WARDEN	ON 24-HOUR CALL
NELSON JR., MARK S	GAME WARDEN	ON 24-HOUR CALL
NEVINS, KYLE	GAME WARDEN	ON 24-HOUR CALL
NEWMAN, BRYAN R	GAME WARDEN	ON 24-HOUR CALL
NGUYEN, VU-BANG T	LIEUTENANT, GAME WARDEN	ON 24-HOUR CALL
NICHOLAS, ROGER O	SERGEANT, GAME WARDEN	ON 24-HOUR CALL
NICHOLS, NED A	CAPTAIN, GAME WARDEN	ON 24-HOUR CALL
NIEMIEC, FRANK R	GAME WARDEN	ON 24-HOUR CALL
NIETO, DAVID A	CAPTAIN, GAME WARDEN	ON 24-HOUR CALL
NOBLE, JERRY D	GAME WARDEN	ON 24-HOUR CALL
NORRIS, JERRY P	LIEUTENANT, GAME WARDEN	ON 24-HOUR CALL
NOVAK, MICHAEL JOHN	PROBATIONARY GAME WARDEN	ON 24-HOUR CALL
NOXON, JAKE E	GAME WARDEN	ON 24-HOUR CALL
NYGREN, ERIK S	CAPTAIN, GAME WARDEN	ON 24-HOUR CALL
OATMAN, THERON S	GAME WARDEN	ON 24-HOUR CALL
O'NEILL, ROBERT D	MAINTENANCE SPECIALIST V	ON 24-HOUR CALL
ORR, DANIEL A	MOTOR VEHICLE TECHNICIAN IV	ON 24-HOUR CALL
OVIEDO, MARTIN C	GAME WARDEN	ON 24-HOUR CALL
OWEN, JONI L	GAME WARDEN	ON 24-HOUR CALL
OZUNA, ANDREW MOSES	LIEUTENANT, GAME WARDEN	ON 24-HOUR CALL
PADGETT, JOHN D	GAME WARDEN	ON 24-HOUR CALL
PADGETT, SAMUEL J	GAME WARDEN	ON 24-HOUR CALL
PALACIOS. JOHN A	CAPTAIN, GAME WARDEN	ON 24-HOUR CALL
PARK, COLLIS	CAPTAIN, GAME WARDEN CAPTAIN, STATE PARK POLICE	ON 24-HOUR CALL
PARKER, JOEL	LIEUTENANT, STATE PARK POLICE	ON 24-HOUR CALL
PARKS, RICHARD	OFFICER, STATE PARK POLICE	ON 24-HOUR CALL
PASLEY, GEORGE W	GAME WARDEN	ON 24-HOUR CALL
PATRICK, MICHAEL E		
	GAME WARDEN	ON 24-HOUR CALL
PEARL, JACK F	GAME WARDEN	ON 24-HOUR CALL
PEARSON, BRANDON R	GAME WARDEN	ON 24-HOUR CALL
PEEPLES, DARRIN C	GAME WARDEN	ON 24-HOUR CALL
PELLIZZARI, DAVID F	GAME WARDEN	ON 24-HOUR CALL
PELZEL, JESSICA D	PROBATIONARY GAME WARDEN	ON 24-HOUR CALL
PENA, RANDY L	GAME WARDEN	ON 24-HOUR CALL
PENTECOST, CASEY E	GAME WARDEN	ON 24-HOUR CALL
PEREZ, MARK T	GAME WARDEN	ON 24-HOUR CALL
PERMENTER, JOHN K	GAME WARDEN	ON 24-HOUR CALL
PHILLEY, JACOB D	GAME WARDEN	ON 24-HOUR CALL
PIERCE, HOWARD A	GAME WARDEN	ON 24-HOUR CALL
PIERCE, WADE H	GAME WARDEN	ON 24-HOUR CALL
PINALES JR, ARNOLD	SERGEANT, GAME WARDEN	ON 24-HOUR CALL
POKORNEY, TRISTAN C	GAME WARDEN	ON 24-HOUR CALL

Texas Parks and Wildlife Department (802) Schedule of State-Owned or Leased Vehicles Used by State Employees (Continued)

For the fiscal year ended August 31, 2022

EMPLOYEE NAME	JOB IIILE	REASON
The individuals listed below	ow are required to drive state vehicles to or from work to ensure that vital a	gency functions are performed.
DOOLE CHAMBIA M	CAME IMARREN	
POOLE, SHAWNA M	GAME WARDEN	ON 24-HOUR CALL
POPE, CHRISTOPHER D	GAME WARDEN	ON 24-HOUR CALL
PORTER, TRAVIS R	GAME WARDEN	ON 24-HOUR CALL
POSTELL, JAMES E	MOTOR VEHICLE TECHNICIAN IV	ON 24-HOUR CALL
POWELL, JEFF L	GAME WARDEN	ON 24-HOUR CALL
POWELL, WILLIAM E	MAJOR, GAME WARDEN	ON 24-HOUR CALL
POWERS, RYAN W	PROBATIONARY GAME WARDEN	ON 24-HOUR CALL
PRESTON, TED	OFFICER, STATE PARK POLICE	ON 24-HOUR CALL
PRICE, FORREST	GAME WARDEN	ON 24-HOUR CALL
PRIETO, DAVID A	SERGEANT, GAME WARDEN	ON 24-HOUR CALL
PROVAZNIK, JENNIFER	GAME WARDEN	ON 24-HOUR CALL
PUTNAM, JEFFREY J	GAME WARDEN	ON 24-HOUR CALL
QUINTERO, JOSEPH S	GAME WARDEN	ON 24-HOUR CALL
RABORN, GLENN A	GAME WARDEN	ON 24-HOUR CALL
RAKOSKY, HARRY M	GAME WARDEN	ON 24-HOUR CALL
RAMIREZ, JAMES C	GAME WARDEN	ON 24-HOUR CALL
RAMIREZ, KORINA MONIQUE	PROBATIONARY GAME WARDEN	ON 24-HOUR CALL
RAMOS, STEVAN R	GAME WARDEN	ON 24-HOUR CALL
RAMSEY, CAMERON G	GAME WARDEN	ON 24-HOUR CALL
RANFT, JAMES B	MAJOR, GAME WARDEN	ON 24-HOUR CALL
RANGEL, CARTER T	GAME WARDEN	ON 24-HOUR CALL
RAPPMUND, WELDEN B	GAME WARDEN	ON 24-HOUR CALL
REED, BRYAN C	ASSISTANT COMMANDER, GAME WARDEN	ON 24-HOUR CALL
REED, TYLER	GAME WARDEN	ON 24-HOUR CALL
REEDER, BRANDI L	CAPTAIN, GAME WARDEN	ON 24-HOUR CALL
REEDER, DEREK L	LIEUTENANT, GAME WARDEN	ON 24-HOUR CALL
REEVES, BRADLEY D	GAME WARDEN	ON 24-HOUR CALL
RENEAU, SEAN W	GAME WARDEN	ON 24-HOUR CALL
RENNSPIES, DEREK A	GAME WARDEN	ON 24-HOUR CALL
RHOADES, MASON Z	GAME WARDEN	ON 24-HOUR CALL
RHYNE, STEPHEN D	GAME WARDEN	ON 24-HOUR CALL
RICHARD, LUKE A	GAME WARDEN	ON 24-HOUR CALL
RICHERS, JASON H	GAME WARDEN	ON 24-HOUR CALL
RICKEL, CARMEN L	GAME WARDEN	ON 24-HOUR CALL
RINN, THOMAS W	GAME WARDEN	ON 24-HOUR CALL
RIOJAS, CARLOS	GAME WARDEN	ON 24-HOUR CALL
RISINGER, DARRELL W	MOTOR VEHICLE TECHNICIAN III	ON 24-HOUR CALL
RIVAS, CARLOS	OFFICER, STATE PARK POLICE	ON 24-HOUR CALL
RIVERA, ENRIQUE	OFFICER, STATE PARK POLICE	ON 24-HOUR CALL
ROBERTSON, MICHAEL SCOTT	GAME WARDEN	ON 24-HOUR CALL
ROBINSON JR, ALBERT M	GAME WARDEN	ON 24-HOUR CALL
RODEN, MICHAEL	OFFICER, STATE PARK POLICE	ON 24-HOUR CALL
RODGERS, CODY	OFFICER, STATE PARK POLICE	ON 24-HOUR CALL
RODRIGUEZ, HALLIE R	GAME WARDEN	ON 24-HOUR CALL
ROGERS, DEREK L	GAME WARDEN	ON 24-HOUR CALL
ROGERS, GEOFFREY TYLER	PROBATIONARY GAME WARDEN	ON 24-HOUR CALL
ROGERS, STEWART W	GAME WARDEN	ON 24-HOUR CALL
RORABACK, DANIEL G	GAME WARDEN	ON 24-HOUR CALL
ROSE, BRANDON R	CAPTAIN, GAME WARDEN	ON 24-HOUR CALL
RUIZ, FREDERICK G	CAPTAIN, GAME WARDEN	ON 24-HOUR CALL
RUIZ, ISAAC T	GAME WARDEN	ON 24-HOUR CALL
SAKO, JOSHUA	GAME WARDEN	ON 24-HOUR CALL
SALINAS, ARTURO	GAME WARDEN	ON 24-HOUR CALL
SANCHEZ, CHRISTOPHER L	GAME WARDEN	ON 24-HOUR CALL
SANDERS, CORV. I	GAME WARDEN	ON 24-HOUR CALL
SANDERS, COBY J	GAME WARDEN	ON 24-HOUR CALL

Texas Parks and Wildlife Department (802) Schedule of State-Owned or Leased Vehicles Used by State Employees (Continued)

For the fiscal year ended August 31, 2022

The individuals listed below	are required to drive state vehicles to or from work to ensure that vital agency function	ns are performed.

SATSKY, BRENT E	MAJOR, GAME WARDEN	ON 24-HOUR CALL	
SATTERFIELD, BLAKE M	GAME WARDEN	ON 24-HOUR CALL	
SCARBROUGH, HANNAH E	GAME WARDEN	ON 24-HOUR CALL	
SCHMIDT, FORREST C	GAME WARDEN	ON 24-HOUR CALL	
SCHWALK, JEREMY D	GAME WARDEN	ON 24-HOUR CALL	
SCOTT, BRIAN D	GAME WARDEN	ON 24-HOUR CALL	
SCOTT, JOHN H	GAME WARDEN	ON 24-HOUR CALL	
SELF, JARED M	GAME WARDEN	ON 24-HOUR CALL	
SELLERS, JOSEPH D	GAME WARDEN	ON 24-HOUR CALL	
SERBANIC, MICHAEL P	GAME WARDEN	ON 24-HOUR CALL	
SHANAFELT, SAMUEL H	GAME WARDEN	ON 24-HOUR CALL	
SHOARS, BRENDAN A	GAME WARDEN	ON 24-HOUR CALL	
SHOEMAKER, AUSTIN	GAME WARDEN	ON 24-HOUR CALL	
SHOEMAKER, DUSTIN	GAME WARDEN	ON 24-HOUR CALL	
SHUMAKER, CANE C	GAME WARDEN	ON 24-HOUR CALL	
SIDMAN, JAMES R	GAME WARDEN	ON 24-HOUR CALL	
SIMMERING, JOHN J	SERGEANT, GAME WARDEN	ON 24-HOUR CALL	
SIMS, JASON A	LIEUTENANT, GAME WARDEN	ON 24-HOUR CALL	
SKEEN, JAMES N	GAME WARDEN	ON 24-HOUR CALL	
SLUBAR, EMILY R	GAME WARDEN	ON 24-HOUR CALL	
SMITH, LESTER	OFFICER, STATE PARK POLICE	ON 24-HOUR CALL	
,			
SMITH, ROPER D	GAME WARDEN	ON 24-HOUR CALL	
SMITH, SAM C	GAME WARDEN	ON 24-HOUR CALL	
SMITH, SCOT	INF DIVISION TXDOT PROGRAM MANAGER	WORK FROM RESIDENCE	
SMITH, SHAWN RAY	GAME WARDEN	ON 24-HOUR CALL	
SOLIS, DAVID A	GAME WARDEN	ON 24-HOUR CALL	
SOLIS, JUSTIN R	GAME WARDEN	ON 24-HOUR CALL	
SOOTER, JUSTIN	OFFICER, STATE PARK POLICE	ON 24-HOUR CALL	
SOSA, LUIS A	MAJOR, GAME WARDEN	ON 24-HOUR CALL	
SPACEK, LANDON J	GAME WARDEN	ON 24-HOUR CALL	
SPANGLER, DAVID W	GAME WARDEN	ON 24-HOUR CALL	
SPARKMAN III, THOMAS J	GAME WARDEN	ON 24-HOUR CALL	
SPEARS III, FLOYD R	CAPTAIN, GAME WARDEN	ON 24-HOUR CALL	
SPENCER, DREW D	GAME WARDEN	ON 24-HOUR CALL	
SPITZER, DEREK C	CAPTAIN, GAME WARDEN	ON 24-HOUR CALL	
SPRINGER, AMELIA K	GAME WARDEN	ON 24-HOUR CALL	
SRBA, BRIAN D	GAME WARDEN	ON 24-HOUR CALL	
STAKES, CULLEN C	GAME WARDEN	ON 24-HOUR CALL	
STANNARD, KENNETH W	SERGEANT, GAME WARDEN	ON 24-HOUR CALL	
STAPLETON, STEVEN R	CAPTAIN, GAME WARDEN	ON 24-HOUR CALL	
STARTZ, HSIN-WEI	GAME WARDEN	ON 24-HOUR CALL	
STAUTZENBERGER, CHRIS P	GAME WARDEN	ON 24-HOUR CALL	
STEPHENS, MICHAEL L	GAME WARDEN	ON 24-HOUR CALL	
STEVENSON, ZACKARY T	GAME WARDEN	ON 24-HOUR CALL	
STEWARD, ANDREW P	GAME WARDEN	ON 24-HOUR CALL	
STOCKMAN, REAGAN	SERGEANT, STATE PARK POLICE	ON 24-HOUR CALL	
STOIKES, TYLER S	SERGEANT, GAME WARDEN	ON 24-HOUR CALL	
STOKES, DAVID A	GAME WARDEN	ON 24-HOUR CALL	
STOVALL, RANDALL L	GAME WARDEN	ON 24-HOUR CALL	
STRAUSS, MATTHEW J	GAME WARDEN	ON 24-HOUR CALL	
STUCKEY, BRITTON A	GAME WARDEN	ON 24-HOUR CALL	
STUMAN, KATHLEEN M	GAME WARDEN	ON 24-HOUR CALL	
SUMBERA, CONNER REED	PROBATIONARY GAME WARDEN	ON 24-HOUR CALL	
SVEHLA, RYAN A	GAME WARDEN	ON 24-HOUR CALL	
SWIFT, CHRIS L	GAME WARDEN	ON 24-HOUR CALL	
SWOFFORD, CLIFTON JON	CAPTAIN, GAME WARDEN	ON 24-HOUR CALL	

Texas Parks and Wildlife Department (802) Schedule of State-Owned or Leased Vehicles Used by State Employees (Continued)

For the fiscal year ended August 31, 2022

EMPLOYEE NAME

JOB TITLE

REASON

The individuals listed below are required to drive state vehicles to or from work to ensure that vital agency functions are performed.

The individuals listed bel	ow are required to drive state vehicles to or from work to ensure that	vital agency functions are performed.	
TAMAYO, JORGE R	IORGE R GAME WARDEN		
TANUZ, EDWARD E	MAJOR, GAME WARDEN	ON 24-HOUR CALL	
TAYLOR, JONATHAN H	GAME WARDEN	ON 24-HOUR CALL	
TEMPLE, ZACHARY R	GAME WARDEN	ON 24-HOUR CALL	
THACKER, BRANDON L	GAME WARDEN	ON 24-HOUR CALL	
THEISS, JOHN E	MOTOR VEHICLE TECHNICIAN IV	ON 24-HOUR CALL	
THOMAS, COLTON	GAME WARDEN	ON 24-HOUR CALL	
THOMPSON, KRYSTAL	GAME WARDEN	ON 24-HOUR CALL	
THOMPSON, MATTHEW D	GAME WARDEN	ON 24-HOUR CALL	
THOMSEN, CANON	GAME WARDEN	ON 24-HOUR CALL	
THORNE, DAVID O	GAME WARDEN	ON 24-HOUR CALL	
THORNE, JOHN K	GAME WARDEN	ON 24-HOUR CALL	
TOKASH, TIMOTHY JOEL	PROBATIONARY GAME WARDEN	ON 24-HOUR CALL	
TOMPKINS, BRIAN	SERGEANT, STATE PARK POLICE	ON 24-HOUR CALL	
TORRES, CHRISTOPHER	OFFICER, STATE PARK POLICE	ON 24-HOUR CALL	
TORRES, SANTANA	SERGEANT, GAME WARDEN	ON 24-HOUR CALL	
TRUE, PATRICK R	GAME WARDEN	ON 24-HOUR CALL	
TUCKER, BRENT	CAPTAIN, GAME WARDEN	ON 24-HOUR CALL	
TURNER, LANE A	GAME WARDEN	ON 24-HOUR CALL	
TWEEDLE JR., CHARLES E	GAME WARDEN	ON 24-HOUR CALL	
VALES, CHRISTINA L	CAPTAIN, GAME WARDEN	ON 24-HOUR CALL	
VAN DYKE, JIM B	GAME WARDEN	ON 24-HOUR CALL	
VANDERROEST, RONALD A	DIRECTOR III	ON 24-HOUR CALL	
VANNOY, DAVID A	GAME WARDEN	ON 24-HOUR CALL	
VANNOY, PATRICIA L	GAME WARDEN	ON 24-HOUR CALL	
VELA. MARCUS A	CAPTAIN, GAME WARDEN	ON 24-HOUR CALL	
VELAZQUEZ, JEREMY	OFFICER, STATE PARK POLICE	ON 24-HOUR CALL	
VOIGT, JAKE	OFFICER, STATE PARK POLICE	ON 24-HOUR CALL	
VOLSCHENK, HENDRIK R	LIEUTENANT, GAME WARDEN	ON 24-HOUR CALL	
WADDELL, DANIEL W	GAME WARDEN	ON 24-HOUR CALL	
WAGGETT JR, ROBERT J	SERGEANT, GAME WARDEN	ON 24-HOUR CALL	
WAGGONER, MATTHEW D	GAME WARDEN	ON 24-HOUR CALL	
WALKER, TIMOTHY E	GAME WARDEN	ON 24-HOUR CALL	
WALKER, TRENT S	GAME WARDEN	ON 24-HOUR CALL	
WALLACE, DANIEL D	PROBATIONARY GAME WARDEN	ON 24-HOUR CALL	
WALLER, GREG	OFFICER, STATE PARK POLICE	ON 24-HOUR CALL	
WARDLOW, CARSON R	GAME WARDEN	ON 24-HOUR CALL	
WARE, KYLE	OFFICER, STATE PARK POLICE	ON 24-HOUR CALL	
WATTS, WILLIAM R	GAME WARDEN	ON 24-HOUR CALL	
WEAVER, JENNIFER L	CAPTAIN, GAME WARDEN	ON 24-HOUR CALL	
·	PROBATIONARY GAME WARDEN	ON 24-HOUR CALL	
WELLS, JOE TODD WENNERSTEN, SARAH D		ON 24-HOUR CALL	
,	GAME WARDEN		
WEST, CHAD W	GAME WARDEN	ON 24-HOUR CALL	
WEST, JIMMY R	GAME WARDEN	ON 24-HOUR CALL	
WESTBROOK, CLIFTON E	GAME WARDEN	ON 24-HOUR CALL	
WESTERMAN JR, CHARLES T	SERGEANT, GAME WARDEN	ON 24-HOUR CALL	
WHISENHUNT, PRESTON L	GAME WARDEN	ON 24-HOUR CALL	
WHITE, DOUGLAS W	GAME WARDEN	ON 24-HOUR CALL	
WHITT, RICHARD	GAME WARDEN	ON 24-HOUR CALL	
WHITUS, WILLIAM B	GAME WARDEN	ON 24-HOUR CALL	
WHITWORTH, MARCUS T	GAME WARDEN	ON 24-HOUR CALL	
WILLIAMS, DOUGLAS V	GAME WARDEN	ON 24-HOUR CALL	
WILLMON, SEAN C	GAME WARDEN	ON 24-HOUR CALL	
WILLOUGHBY, AARON K	GAME WARDEN	ON 24-HOUR CALL	
WILMARTH, ERIC W	GAME WARDEN	ON 24-HOUR CALL	
WINKENWERDER, LEANNE R	GAME WARDEN	ON 24-HOUR CALL	

Texas Parks and Wildlife Department (802) Schedule of State-Owned or Leased Vehicles Used by State Employees (Concluded)

For the fiscal year ended August 31, 2022

The i	ndividuals liste	d below are req	uired to drive :	state vehicles to	or from work	k to ensure t	hat vital ag	ency functions a	are performed.

WINTERS, KEVIN R	GAME WARDEN	ON 24-HOUR CALL
WOLKEN, COOPER	PROBATIONARY GAME WARDEN	ON 24-HOUR CALL ON 24-HOUR CALL
WOOD, PHILLIP A	GAME WARDEN	ON 24-HOUR CALL ON 24-HOUR CALL
WOODALL, JAMES M	GAME WARDEN	ON 24-HOUR CALL
WOOLLEY, JIMMY D	GAME WARDEN	ON 24-HOUR CALL
YEATES, BROOKS	GAME WARDEN	ON 24-HOUR CALL
YODER, WILLIAM K	GAME WARDEN	ON 24-HOUR CALL
ZAPPE, WILLIAM P	GAME WARDEN	ON 24-HOUR CALL
ZERR, ROBERT J	GAME WARDEN	ON 24-HOUR CALL
ZITTERICH, MATTHEW W	GAME WARDEN	ON 24-HOUR CALL

MASTER FILE REPORT VERIFICATION FORM

Texas Parks & Wildlife Department	802
NAME OF AGENCY	AGENCY #
X Yes, the information contained in the Massis a complete and correct listing of all my agency's land	ster File Report dated 11/14/2022, and and building records.
No, the information contained in the Mass not a complete and correct listing of my agency's land will be corrected no later than fifteen days from the day General Land Office will be notified of the corrections	and building records. All discrepancies to of the Master File Report. The Texas
Darnell Hand Property Manager (please print or type) Signature	
11/15/2022 Date	

11/21/2022 Date	The Texas General Land Office hereby Certifies that the above stated agency is in Compliance with the real property inventory reporting requirements as stated in Texas Natural Resources Code, § NRC 31.153 - 31.156, et seq. Steve C. Rodriguez State Real Property Inventory Manager



Texas Parks and Wildlife Department 4200 Smith School Road, Austin, Texas 78744

© 2022 TPWD PWD RP A0900-683 (11/22)

In accordance with Texas Depository Law, this publication is available at the Texas State Publications Clearinghouse and/or Texas Depository Libraries.

TPWD receives funds from the USFWS. TPWD prohibits discrimination on the basis of race, color, religion, national origin, disability, age, and gender, pursuant to state and federal law. To request an accommodation or obtain information in an alternative format, please contact TPWD on a Text Telephone (TTY) at (512) 389-8915 or by Relay Texas at 7-1-1 or (800) 735-2989 or by email at accessibility@tpwd.texas. gov. If you believe you have been discriminated against by TPWD, please contact TPWD, 4200 Smith School Road, Austin, TX 78744, or the U.S. Fish and Wildlife Service, Office for Diversity and Workforce Management, 5275 Leesburg Pike, Falls Church, VA 22041.