Visit www.tpwd.texas.gov/outdoor-annual for the most current regulations.

CDECIEC

PURTIS CREEK STATE PARK

14225 F.M. 316 · Eustace, TX 75124 (903) 425-2332





Life's better outside.®

Local Emergency: Call 911

Where to Fish: The park features two lighted fishing piers, shoreline and boat access.

Licenses and Restrictions: A fishing license is not required at Purtis Creek State Park (our lake is completely

within the boundaries of the park). When fishing from a pier or other man-made structure within a state park, there is a limit of two fishing poles per person.

Fishing is by pole and line only.

HARVEST REGULATIONS

DAILY DAC LIMIT

SPECIES	DAILY BAG LIMIT	LENGTH: MIN-MAX
Bass: largemouth	5 (in any combination of largemouth, smallmouth, Alabama, Guadalupe and spotted)	Min: No Limit – Max: 16"
Bass: smallmouth		Min: 14" – Max: No Limit
Bass: Alabama, Guadalupe, spotted		No Limit
Catfish: channel, blue	5 (in any combination)	No Limit
Catfish: flathead	5	Min: 18″ – Max: No Limit
Crappie: black, white	25 (in any combination)	Min: 10″ – Max: No Limit
Sunfish	No Limit	No Limit

All other fish: statewide bag and length limits apply.

FISHING OPPORTUNITIES

Largemouth Bass Catfish Crappie Sunfish

SPECIES



GOOD



POOR

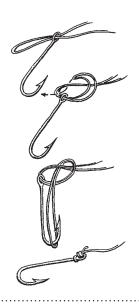
FAIR

^{*} Largemouth bass 24" or greater in length may be held temporarily in a live well or other aerated holding device and immediately weighed using personal scales. Bass weighing 13 pounds or more may be donated to the ShareLunker program; otherwise, the fish must be immediately released in the lake where caught. Anglers wishing to donate their bass must immediately cease fishing and contact TPWD at (903) 681-0550. Anglers may not remove the bass from the immediate vicinity of the reservoir unless instructed to do so by TPWD staff. Bass not accepted by TPWD must be immediately released.

HANDY FISHING BASICS

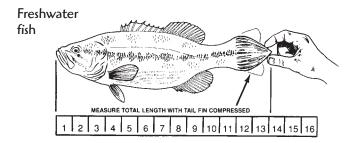
HOW TO TIE A FISHING KNOT

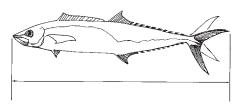
The palomar knot is very strong and easy to tie.



HOW TO MEASURE FISH

Pinch the tail together and take the longest measurement from nose to tail.



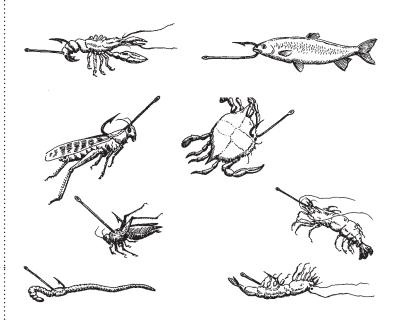


Saltwater fish

SAFETY

- Wear a hat, sunglasses and sunscreen to protect your head, eyes and skin.
- Use insect repellent but keep off hands, as you will be handling bait and live fish.
- Look behind you before each cast to avoid hooking someone or getting caught in a tree (practice casting before you go fishing).
- Bring plenty of drinking water to prevent dehydration;
 soft drinks encourage dehydration.
- Wear a life jacket if you cannot swim or you are uncomfortable around the water. Supervise young children: it only takes a second for them to slip under the surface.
 Kids under 13 must wear life jackets if fishing from a boat.

NATURAL BAIT HOOK PLACEMENT



TIPS FOR RELEASING FISH SAFELY

- 1. For safety for you and a quick release of fish, mash down the barb of the hook with pliers.
- 2. Quickly play and release fish as soon as possible (take photos quickly).
- 3. Remove hook with pliers or cut line if the hook has been swallowed.
- 4. Gently place fish back into water.
- 5. Revive fish by holding upright in water and facing it into the current, gently forcing water through gills.
- 6. If you don't intend to eat the fish, **NEVER** place it on a stringer.

FISHING ETHICS

Before doing anything, ask yourself the following questions:

- Is it legal?
- Would it be good if everyone did it?
- Would it make you proud?

Ethical behavior is more than just following the fishing regulations. Ethical people go beyond what laws require and demonstrate good judgment and behavior for everyone – even if no one sees you do something ethical.

Ethical behavior includes picking up trash around the area you have been fishing, calmly and politely explaining to others if they are breaking fishing regulations, and respecting the rights of other anglers and those that use the water in other ways.